

SNOW-SHOE



**24/25 CATALOG** 




### **TABLE OF CONTENTS**

BACKCOUNTRY

BACKCOUNTRY	Ub
RANGE-BC	07
MONTANE	07
HELIUM-BC	80
UPLAND	11
ALL MOUNTAIN	12
RANGE-MTN	13
TREELINE	13
HELIUM-MTN	14
TRAIL WALKING	16
RANGE-TRAIL	17
ACCESS	17
HELIUM-TRAIL	18
SPEED	20
RACE	21
SUN	21
YOUTH	22
SPARK	23
MINI	23
HELIUM-JR	25
ACCESSORIES	26
KITS	26
SIZING CHART	28
TECHNOLOGY	29





### **RANGE-BC**

The Range-BC is the next evolution in Atlas's proven record of engineering high-performance backcountry snowshoes for the adventure ready! This innovative design is built around the new, single-piece Reactiv-Trac™ Frame with integrated saw-toothed aluminum traction rails providing lightweight stability and traction for backcountry exploration. Adding to the grip provided by the traction rails is the lightweight, low-profile BC crampon crafted from tempered steel and bringing the bite needed in the varying snow conditions above tree line. Designed to accommodate larger mountaineering and snowboard boots, the Range-BC's PackFlat™ binding features a fieldreplaceable urethane Z-strap that holds the foot securely. When not in use, the PackFlat binding allows the snowshoes to nest together for easy and efficient packability. Rounding out the design are 19° heel lifts that reduce calf fatigue and tendon strain on those steep ascents.

#### **Features:**

- Reactiv-Trac™ Frame
- PackFlat™ Binding
- BC Crampon
- Aluminum Traction Rails
- Pivot Limiter
- 19° Heel Lift
- Nytex Infinity Decking
- Rockered Footbed

#### **Available Sizes:**

Men's: 26", 30" Women's: 22", 26"

159 sq in

Weight/Pair: 3.84 lbs / 1.74 kgs (26") **Surface Area:** 







### **MONTANE**

If you frequently find yourself exploring the deep powder of the backcountry, you should become better acquainted with the Montane. Featuring Atlas's best-in-class tubular frame, the Reactiv™, for improved flotation and responsiveness, the Montane takes backcountry performance to new heights. Comfortable and easy to use, the all-new Montane Wrapp™ BC binding is lighter in weight and features a sleek crampon-style yoke binding helping eliminate pressure points while ensuring a secure fit. Heel and ankle strap roller buckles allow quick, easy, and intuitive access in and out of the bindings. While 19° heel lifts provide relief on ascents.

#### Features:

- Reactiv<sup>™</sup> Frame
- Wrapp™ BC Binding
- All-Trac™ Crampon
- StabiLock Aft Traction
- Spring-Loaded<sup>™</sup> Suspension
- 19° Heel Lift

### **Available Sizes:**

Men's: 25", 30", 35" Women's: 23", 27"

### Weight/Pair:

4.46 lbs / 2.02 kgs (25")

**Surface Area:** 176 sq in



### **HELIUM-BC**

Ultra-light backcountry performance. That's what you demand, and that's what the Atlas Helium-BC delivers. With the 23" model coming in under 3lbs per pair the Helium-BC is almost as light as the name implies. The composite Helium deck provides the feather-light foundation and features a unique louver design to shed snow more efficiently. The low-profile, tempered steel BC crampon sits lower in the frame to compliment the PackFlat™ binding and allow for a more natural rotation feel with every step. A backcountry necessity, this binding features urethane Z-straps that hold the foot securely and are field-serviceable with the included BC utility strap. As the name implies, it's designed to pack down flat when not in use for easy and efficient packing or lashing. Adding to the grip of the BC crampon, anodized aluminum traction rails provide a secure grip when ascending, descending and traversing. When weight and space are limited, but reliability and performance can't be, you need the Helium-BC.

#### Features:

- Helium Decking
- PackFlat™ Binding
- Helium BC Crampon
- Aluminum Traction Rails
- 19° Heel Lift

### **Available Sizes:**

Unisex: 23", 26"

Weight/Pair:

3.26 lbs / 1.48 kgs (26") Surface Area:

175 sq in





# NEW DIAND

Upland is the solution for experienced backcountry snowboard enthusiasts everywhere. It's a smart and essential tool for climbing steep terrain, tight pitches and for shorter distance and building backcountry jumps. The Upland features an ultralightweight composite decking that allows flotation plus grip on snow, a crampon-style yoke binding with single urethane strap and set-and-forget adjustable heel, plus EZ-buckle for quick entrance and exit. The size allows for a simple storage solution for ease-of-use packability.

### **Features:**

- Adjustable heel strap position
- Single pull-to-tight BindingField repairable
- Field repairable binding strap (repairable ski strap)
- Rockered tail
- Split board binding comapatible

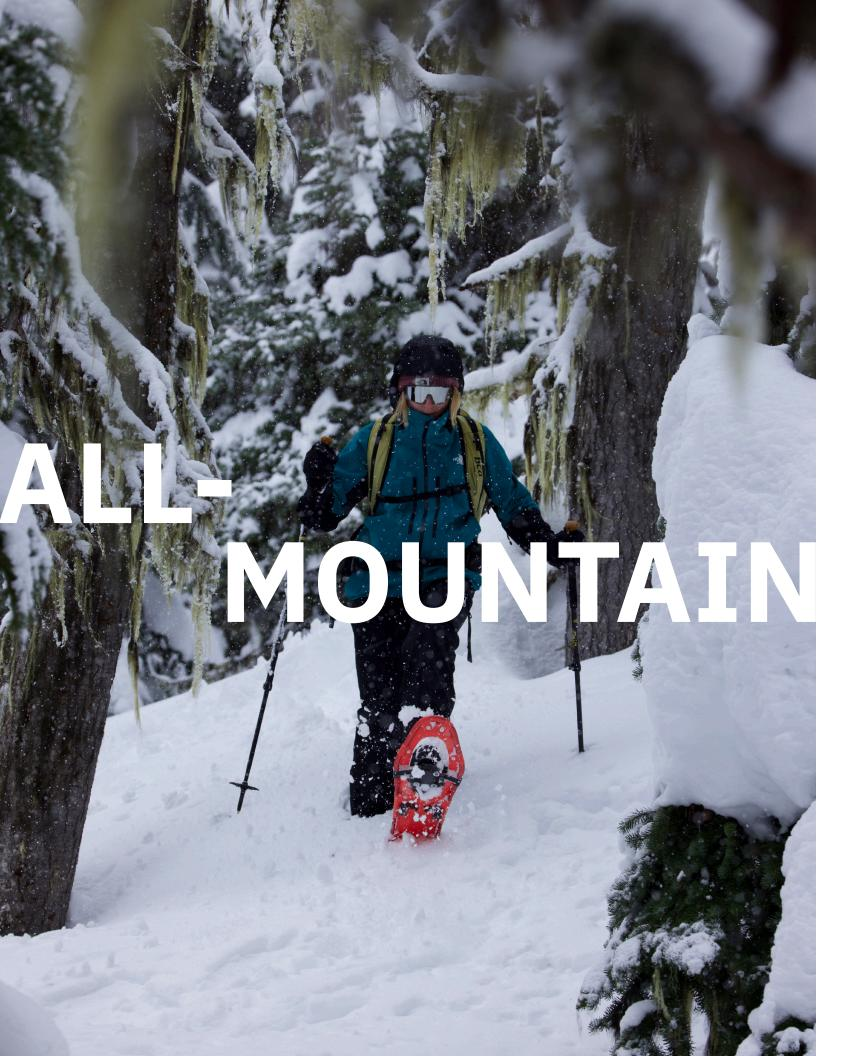
Available Sizes: Unisex: 18"

Weight/Pair: 2.05 lbs / .93 kgs Surface Area: 141 sq in









### **RANGE-MTN**

Our engineers held nothing back when developing the new Range-MTN snowshoe. The result of countless hours of R&D and testing, this premier, "go anywhere, do anything" snowshoe is in a class of its own. It features the intuitive Wrapp™ MTN binding with the BOA® Fit System to provide a comfortable, secure full-foot fit that can be adjusted on the fly. The new single-piece construction of the Reactiv-Trac™ frame with Nytex Infinity decking provides a lightweight platform for stability and flotation. Traction in even the most extreme snow and ice conditions is provided by the serrated aluminum traction rails lining the frame's perimeter and the aggressive X-Trac<sup>™</sup> toe crampon which grips packed snow and ice, while still scooping snow underfoot. If you're looking for a premium, versatile snowshoe that's at home on the trail, in the mountains and everywhere in between look no further than the Range-MTN.

#### **Features:**

- Reactiv-Trac™ Frame
- Wrapp™ MTN Binding
- X-Trac™ Crampon
- Aluminum Traction Rails
- Pivot Limiter
- 19° Heel Lift
- Nytex Infinity Decking

### **Available Sizes:**

Men's: 26", 30", 35" Women's: 22", 26"

Weight/Pair: 4.17 lbs / 1.89 kgs (26") **Surface Area:** 159 sq in







### **TREELINE**

The Treeline features Atlas's Spring-Loaded™ Suspension, a patented design that allows for impact absorption, natural side-to-side flex and deeper crampon penetration for an uncompromised stride. Comfort and security come standard with the Wrapp™ MTN binding which utilizes the BOA® Fit System to provide a fast, precision fit with on-the-fly adjustability. The variable forming of the aluminum Reactiv™ frame changes from a cylindrical to an elliptical shape to increase strength where the frame bears the greatest load for a stiff- er, more responsive snowshoe frame. When coupled with soft, smooth Ny-tex decking the Reactiv™ frame provides ample flotation and stability in deeper snow. Hearty, reliable traction is a hallmark of our all-mountain snowshoes and the Treeline is no exception! The forefoot grip of the All-Trac™ toe cram- pon and the StabiLock heel cleat provide the necessary grip on varying snow conditions.

### Features:

- V-FrameTM
- WrappTM MTN Binding
- All-TracTM Toe Crampon
- StabiLock Aft Traction
- Spring-LoadedTM Suspension
- 19° Heel Lift
- Nytex Decking

### **Available Sizes:**

Men's: 25", 30" Women's: 23", 27"



176 sq in

4.13 lbs / 1.87 kgs (25") **Surface Area:** 





### **HELIUM-MTN**

The next evolution in composite snowshoe technology has arrived. The Helium-MTN is an ultralight, uber, yet versatile all-mountain snowshoe that brings the tech, but not the weight. It features the new Wrapp™ MTN binding which integrates the BOA® Fit System to provide a fast, effortless, precision fit every time. The serrated teeth of the anodized aluminum traction rails provide excellent grip in varying terrain and snow conditions while the aggressive MTN crampon with an aft tang creates 360° engagement around the foot. The louvered design of the Helium deck sheds snow while an underside aft fin keeps the snowshoes tracking straight. Designed to excel in all types of terrain, the Helium-MTN offers maximum traction and comfort to take on any winter hiking challenge.

#### Features:

- Helium Decking
- Wrapp™ MTN Binding
- Helium MTN Crampon
- Aluminum Traction Rails
- 19° Heel Lift



### **Available Sizes:**

Unisex: 23", 26", 30"\*

### Weight/Pair:

3.39lbs / 1.54 kgs (26") **Surface Area:** 175 sq in

\*Size 30" available only in Black.





### **RANGE-TRAIL**

Built to take on any trail, the all-new Range-TRAIL is our top-tier Trail Walking category snowshoe. The design is highlighted by the sleek new Wrapp™ Stretch binding which features a simple and intuitive two-buckle closure allowing for an easy entry and exit while delivering a secure fit and superior comfort. The single-piece Reactiv-Trac™ frame with durable Nytex Infinity decking provide the necessary flotation in deeper snow. Additionally, the frame's perimeter traction rails combined with the TRAIL toe crampon provide ample traction for uphill, downhill and side-hill movement. For when the trail gets steep, we've included a 19° heel lift to reduce calf fatigue and tendon strain.

#### **Features:**

- Reactiv-Trac<sup>™</sup> Frame
- Wrapp<sup>™</sup> Stretch Binding
- TRAIL Toe Crampon
- Pivot Limiter
- 19° Heel Lift
- Nytex Infinity Decking

### **Available Sizes:**

Men's: 26", 30" Women's: 22", 26"

### Weight/Pair:

3.84 lbs / 1.74 kgs (26") **Surface Area:** 159 sq in







### **ACCESS**

The classic tubular-frame snowshoe in our Trail Walking category, the Access shines on mellower terrain by making your strides feel as natural and effortless as possible. This is accomplished by the innovative technology behind the Access's frame and suspension system. The turned-up tail of the V-Frame rolls easily into each step for a smooth gait, while the patented Light-Ride™ Suspension allows your foot to articulate naturally and cushions impact for smooth striding on hikes that are flat or have little elevation change. For the traction needed for a stable snowshoeing experience, the Access features the Twin-Trac™ toe crampon that provides grip in all directions as well as Advanced Aft Traction which integrates the sharp-tipped heel cleat with the heel lift for deeper snow penetration. The intuitive Wrapp™ Stretch binding rounds out the design providing a comfortable and secure fit with a simple and intuitive two-buckle closure allowing for an easy entry and exit.

### Features:

- V-Frame™
- Wrapp<sup>™</sup> Stretch Binding
- Twin-Trac<sup>™</sup> Toe Crampon
- Advance Aft Traction
- Light-Ride™ Suspension
- 19° Heel Lift Nytex Decking

### **Available Sizes:**

Men's: 25", 30", 35" Women's: 23", 27"

### Weight/Pair:

4.01 lbs / 1.82 kgs (25") Surface Area: 176 sq in



### **HELIUM-TRAIL**

Take to the trails with Atlas's Helium-TRAIL, an ultralight composite snowshoe that's certain to become your go-to for less extreme winter hikes. Also a great snowshoe for beginners, the Helium-TRAIL features an easy-climb 12 degree Heel Lift and Wrapp™ Stretch binding which provides a comfortable and secure fit with a simple and intuitive two-buckle closure allowing for an easy entry and exit. Not lacking in traction, the TRAIL crampon's forefoot-aligned tempered steel tangs coupled with the steel traction rails provide the grip needed when trails become packed down or uneven. With a sleek design aesthetic and a reasonable price tag the Helium-TRAIL has become a favorite of winter trailblazers worldwide!

### Features:

- Helium Decking
- Wrapp<sup>™</sup> Stretch Binding
- Helium TRAIL Crampon
- Traction Rails
- 12° Heel Lift

### **Available Sizes:**

Unisex: 23", 26", 30"

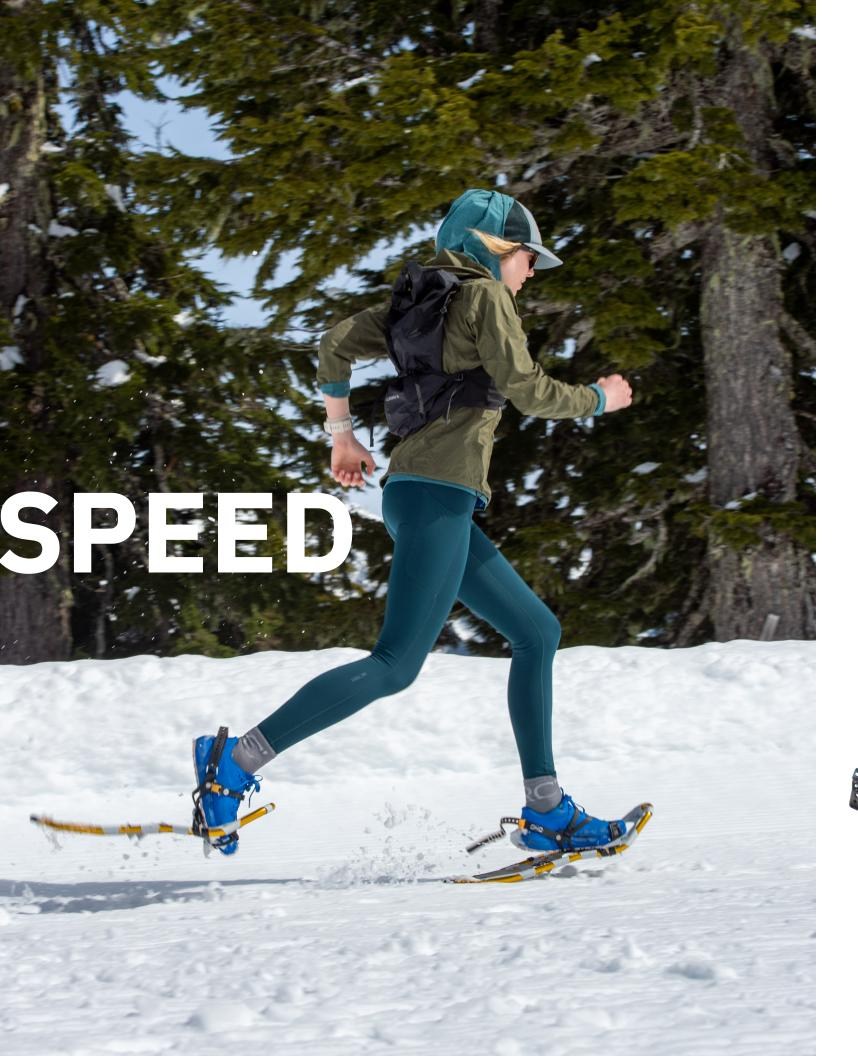
### Weight/Pair:

3.43 lbs / 1.56 kgs (26") Surface Area:

175 sq in

\*Size 30" available only in Black.





### **RACE**

This one-of-a-kind ultralight snowshoe is the top model in our Speed category and is intended for light & fast winter travel and snowshoe running. It all starts with the insanely light, yet durable 7075 aluminum used to craft the Speed V-Frame. This frame, combined with the Nytex decking creates the platform to deliver speed, stability and flotation. The Adjustable Spring-LoadedTM Suspension suspends the snowshoe close underfoot so it can move freely with its intended articulation. It's also adjustable to three different settings so you can fine tune your desired responsiveness. This innovative technology allows for impact absorption, natural side-to-side flex and deeper crampon penetration for an uncompromised stride. The Z-Speed Race binding consists of a hydrophobic strap in a Z-configuration that holds your foot comfortably and securely. The binding is also removable to allow for direct mounting of your desired footwear for the ultimate in customizable snowshoe running technology. Two handy Direct Mount Guides are included with each pair to aid in this process. All in all, the Race truly speaks to Atlas's creativity and engineering prowess and is sure to be loved by snowshoe runners everywhere.

#### **Features:**

- 7075 Speed V-Frame
- Z-Speed Race Binding
- Direct Mount Capability
- Z-Trac Crampon
- Adjustable Spring-Loaded™ Suspension
- Nytex Decking

### **Available Sizes:**

Unisex: 22"

#### Weight/Pair:

2.16 lbs / 0.98 kgs (with binding) 1.72 lbs / 0.78 kgs (without binding) **Surface Area:** 

134 sq in





### RUN

The Atlas Run snowshoe is a fan-favorite developed to provide a precision fit for snowshoe running or fast and light movement across snow-covered terrain. The Run features the low-profile Speed Helix™ binding with the BOA® Fit System to deliver a fast, effortless, precision fit every time. A compact and minimalist design, the Run comes in a unisex 22" size and is built around the light, but sturdy Speed V-Frame with smooth and soft Nytex decking for flotation. Atlas's classic Spring-Loaded™ Suspension provides for natural articulation, impact absorption, side-to-side flex and deeper crampon penetration for an uncompromised stride. Finally, the Run's Dual-Trac™ toe crampon brings the bite with aluminum teeth aligned under the forefoot for lightweight traction and stability.

#### Features:

- 6061 Speed V-Frame
- Speed Helix™ Binding
- Dual-Trac<sup>™</sup> Toe Crampon
- Spring-Loaded<sup>™</sup> Suspension
- Nytex Decking

#### **Available Sizes:**

Unisex: 22"

### Weight/Pair:

2.54 lbs / 1.15 kgs

**Surface Area:** 

134 sg in



### **SPARK**

The Spark is our performance snowshoe for kids and provides the same excellent features and function as our adult snowshoes. The lightweight youth V-Frame™ provides efficient flotation in deep snow while a toe crampon and heel cleat provide the traction needed on varying snow conditions. The simple Grom binding provides a natural fit and feel with a webbing forefoot strap and silicone heel strap that hold.

#### Features:

- V-Frame<sup>™</sup>
- Grom Binding
- Toe Crampon
- Heel Cleat
- Fixed Toe Cord

Available Sizes: 20" **Recommended Ages:** 8-12

Weight/Pair: 2.32 lbs / 1.05 kgs **Surface Area:** 121 sq in









### **MINI**

With the fun Atlas snowflake footprints left in the snow with each step, the Mini snowshoes are the perfect tools to instill a love of snowshoeing at a young age and groom the next generation of winter adventurers. The easyto-use Grom binding delivers a comfortable, secure fit and the binding's easy to use heel strap design means parents spend less time kneeling in the snow.

### Features:

- Kid's Molded V-Frame™
- Grom Binding
- Toe Crampon
- Rotating Toe Cord
- Snowflake Traction

Available Sizes: 27" **Recommended Ages:** 4-8

Weight/Pair: 1.90 lbs / 0.86 kgs **Surface Area:** 88 sq in

## THE PERFORMANCE SNOWSHOE FOR JUNIORS

Providing the same excellent features & function as our lightweight adult Helium Series



## HELIUMJR

Elevate your junior's winter adventures with our new Helium JR Snowshoes. Thanks to integrated traction rails with stainless steel pins and new Helium JR crampon, the Helium JR snowshoes provide steadfast grip and stability on diverse terrains. The new Wrapp™ JR Binding with Yoke-style design simplifies boot entry, ensuring a secure fit for worry-free exploration. EZ-stretch junior straps make adjustments effortless for young ones. Providing the proven excellence of our popular adult Helium Series, the Helium JR brings a new level of performance for Junior snowshoers, empowering them to conquer various terrain, ensuring they keep moving forward comfortably and confidently in the snow.

#### Features:

- Helium JR Decking
- Wrapp™ JR Binding
- Helium JR Toe Crampon
- Traction Rail Pins
- Pivot Pin Rotation Limiter

### **Available Sizes:**

Unisex: 20" **Boot Sizing:**US 1-8

Weight/Pair: 2.10 lbs / 0.95 kgs

2.10 lbs / 0.95 kgs Surface Area: 121 sq in

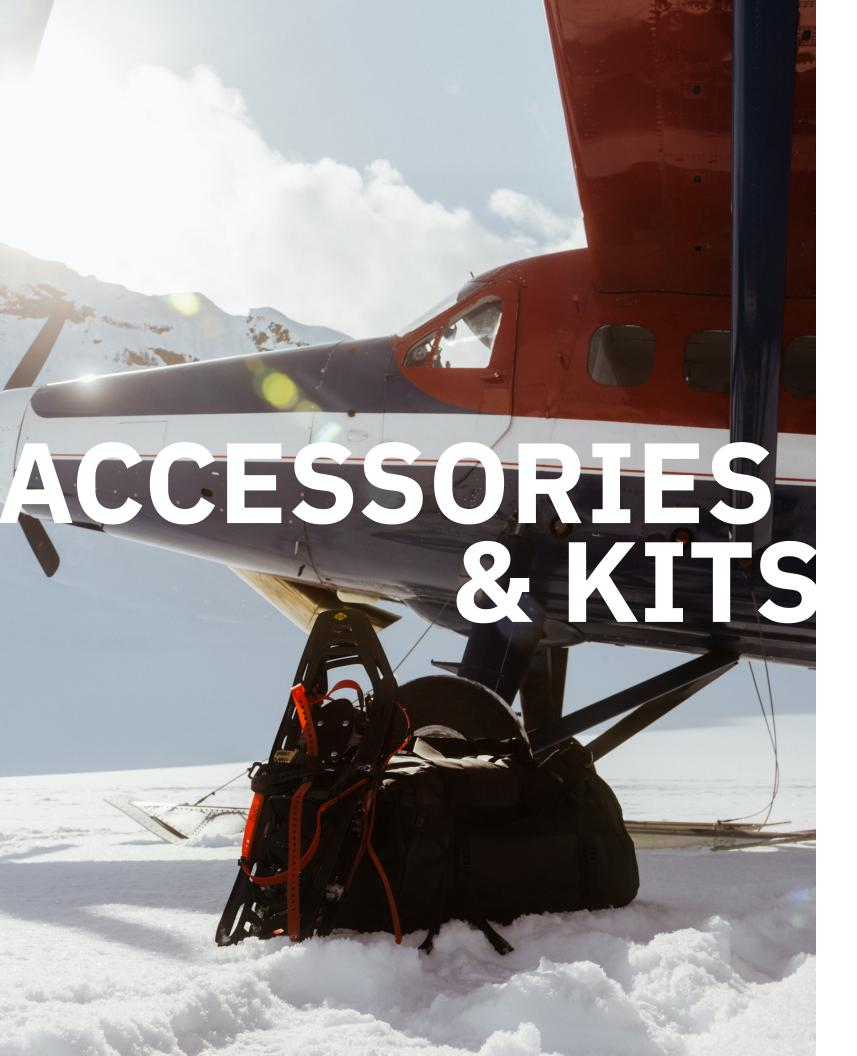




TPR Straps
a secure & comfortable fit

easier tightening & more comfort (30%-40% reduction in pull force to tighten compared to adult straps)

**EZ-Stretch Jr Straps** 





### **SNOWSHOE TOTE**

Carry and store your snowshoes - while keeping them in great shape – with the Atlas snowshoe tote, featuring a roll-top closure for quick top-end loading and versatile sizing.

#### Features:

- Reinforced Cleat Protection
- Adjustable Shoulder Strap
- Top-Loading Design
- Roll-Top Closure

### Available Sizes:

Medium: 23"-27" Large: 27"-35"



### **HELIUM-TRAIL KIT**

#### Includes:

- One pair Helium Trail snowshoes
- One pair Trail Walking 2-Piece Poles
- One Snowshoe Tote

#### **Features:**

- Helium Decking
- Wrapp<sup>™</sup> Stretch Binding
- Traction Rails
- 12° Heel Lift

### **Available Sizes:**

Unisex: 23", 26"

Weight/Pair (Snowshoes only): 3.43 lbs / 1.56 kgs (26") **Surface Area:** 







175 sq in



### **ALL-SEASON POLE KIT**

This kit contains two all-season baskets and rubber tips. allowing you to use your poles year-round.



### **DELUXE SNOWSHOE TOTE**

Show your snowshoes a little love with our Deluxe Snowshoe Tote. An interior stash pouch and generous gear compartment keep your hat, gloves and valuables secure and off the ground. An integrated mesh window helps your snowshoes dry out more efficiently, so they are ready for your next winter adventure.

#### Features:

- Reinforced Cleat Protection
- Adjustable Backpack Straps
- Velcro Pole Carriers • Mesh Ventilation Window
- Zip-Over Loading • Dual Oversized Handles

#### **Available Sizes:**

Medium: 23"-27" Large: 27"-35"



### **ADJUSTABLE POLES**

Find your rhythm and maintain stability on the most technical terrain. The lightweight Atlas Adjustable Snowshoe Poles feature an adjustable locking mechanism that clamps securely and releases effortlessly, providing easy packability and onthe-fly adjustments.

#### All-Mountain 3-Piece Poles:

2 adjustment locking mechanisms, 7075 aluminum 3-part shaft, adjustable to 115-140 cm, EVA cork grip and carbide tips.

### All-Mountain 2-Piece Poles:

1 adjustment locking mechanism, 6061-T6 aluminum 2-part shaft, adjustable to 110-130 cm, EVA grip and steel flex tips.

### **SIZING CHART**

### **TECHNOLOGY MATRIX**

### **MEN'S SIZES**

SIZES	LOAD (lbs)
TUBULAR 25"	120 - 200 lbs
TUBULAR 30"	150 - 250 lbs
TUBULAR 35"	180 - 300+ lbs
RANGE 26"	120 - 200 lbs
RANGE 30"	150 - 250 lbs
RANGE 35"	180 - 300+ lbs
HELIUM 23"	80 - 160 lbs
HELIUM 26"	150 - 220 lbs
HELIUM 30"	200 - 270+ lbs

### **WOMEN'S SIZES**

SIZES	LOAD (lbs)						
TUBULAR 23"	80 - 160 lbs						
TUBULAR 27"	120 - 200+ lbs						
RANGE 22"	75 - 150 lbs						
RANGE 26"	120 - 200+ lbs						
HELIUM 23"	80 - 160 lbs						
HELIUM 26"	150 - 220 lbs						
HELIUM 30"	200 - 270+ lbs						

### **SPEED SIZES**

SIZES	LOAD (lbs)					
RACE / RUN	75 - 190 lbs					

### **YOUTH SIZES**

SIZES	LOAD (lbs)
MINI 17"	30 - 80 lbs
SPARK 20"	50 - 120 lbs

SIZES	US BOOT SIZE							
HELIUM JR	1-8							

	CATEGORY	BACKCOUNTRY			ALL-MTN			TRL WALKING			SPEED YOUTH					
	SNOWSHOE	RANGE-BC	MONTANE	HELIUM-BC	UPLAND	RANGE-MTN	TREELINE	HELIUM-MTN	RANGE-TRL	ACCESS	HELIUM-TRL	RACE	RUN	HELIUM-JR	SPARK	MINI
FRΔ	REACTIV-TRAC™								-							
FRAME TECH	REACTIV™ FRAME		-													
H	NYTEX DECKING		-										-			
	NYTEX INFINITY DECKING					-			-							
	HELIUM DECK			-				•			•			-		
BIN	WRAPP™ STRETCH BINDING								-	-	•					
DING	WRAPP™ MTN BINDING					•	•	•								
BINDING TECH	WRAPP™ SWIFT BINDING		-													
_	PACK-FLAT™ BINDING	-		-												
	Z-SPEED RACE BINDING											•				
	SPEED HELIX™ BINDING												•			
ŢŖ/	X-TRAC™ CRAMPON															
TRACTION TECH	ALL-TRAC™ TOE CRAMPON		П				-									
)N TE	Z-TRAC CRAMPON															
모	DUAL-TRAC™ TOE CRAMPON												П			
	BC CRAMPON															
	HELIUM MTN CRAMPON															
	TRAIL CRAMPON								-		•					
	TWIN-TRAC™ TOE CRAMPON															
	KIDS TOE CRAMPON															
	FULL LENGTH TRACTION	-						•	П		•					
	ADVANCED AFT TRACTION															
	STABILOCK AFT TRACTION		П													
	ALUMINUM AFT CLEAT															
ART	SPRING-LOADED™ SUSPENSION		-				-					•	-			
ARTICULATION	LIGHT-RIDE™ SUSPENSION									-						
NOIT	PIVOT LIMITER	-		-		-		-	-					-		
OTHER	19° HEEL LIFT															
	12° HEEL LIFT										•					
	BOA® FIT SYSTEM						•									
	EZ HEEL BUCKLE						•									
	ROCKERED FOOTBED	•		-		-	•	•			•					

28 | ATLAS SNOWSHOE CO. 24/25 CATALOG | 29

