





# **BLADE OPTIC**

**FREERIDE THROUGH A NEW LENS** 

#### **BLADE OPTIC 114**

#### A2203012

AVAILABLE DATE

SIZES 178, 186, 192

Overview: For the guys and gals setting their sights Lengths (cm): 178, 186, 192 on storm days and endless in-bounds powder laps, the Blade Optic 114 is here to answer the call. Equipped with our Gas Sidecut Avg (m): 24 Pedal Metal Overdrive™ technology,

paired with a refined rocker profile, attuned Profile (mm): 11-3-10 tapering, and functional waist width, the Core: Aspen Veneer Blade Optic 114 is a super stable stomp stick that will float through the deepest of Flex: Directional deep and plow through crud. Kick it into overdrive and experience freeride through Construction: Capwall™ a new lens on the Blade Optic 114

**Shape (mm):** 139-114-132 Weight / Ski (g): 2170

Stance (mm): -60 Base: Fatty™ 1.7

Geometry: 5-Cut™ Edge (mm): Fatty™ 2.5 x 2.2

### **BLADE OPTIC 104**

#### A2203013

AVAILABLE DATE

SIZES 171, 178, 185, 190

Collection, the Blade Optic 104 is right Shape (mm): 132-104-123 at home, charging big mountain laps to Weight / Ski (g): 1890 cruising smooth burns on early morning Sidecut Avg (m): 19 corduroy and everything in between. Equipped with our Gas Pedal Medal Overdive™ tech, you'll harness the power of an innovative layup of titanal to Base: Fatty™ 1.7 feel enhanced edge grip, stability, and Flex: Directional control under your feet. Get ready to kick it into the top gear and ski with confidence on the Blade Optic 104.

Overview: The most versatile ski in the Blade Optic Lengths (cm): 171, 178, 185, 190 Stance (mm): -57 Profile (mm): 11-2-10 Core: Aspen Veneer Geometry: 5-Cut™ Construction: Capwall™ Edge (mm): Fatty™ 2.5 x 2.2



#### **BLADE OPTIC 96**

#### A2203014

AVAILABLE DATE

SIZES 163, 170, 177, 184

Overview: Ideal for anyone who enjoys high- Lengths (cm): 163, 170, 177, 184 speed skiing with confidence, the Blade Optic 96 represents the narrowest ski in the Blade Optic collection that harnesses the power Stance (mm): -54 of Gas Pedal Metal Overdive™. With a chevron shape of Titanal underfoot that expands into the forebody and rear of the ski, you'll experience immense edge grip on  $\quad$  Geometry: 5-Cut  $^{\text{TM}}$ hard snow, with a powerful, smooth Construction: Capwall™

ride in cut-up snow and chop.

Shape (mm): 129-96-119 Weight / Ski (g): 1780 Sidecut Avg (m): 18 Profile (mm): 10-2-9 Core: Aspen Veneer Base: Fatty™ 1.7 Flex: Directional

**Edge (mm):** Fatty<sup>TM</sup> 2.5 x 2.2

#### **BLADE OPTIC 92**

#### A2203015

AVAILABLE DATE

SIZES 161, 168, 175, 182


Overview: The narrowest option in the Blade Shape (mm): 125-92-115 Optic Collection, the LINE Blade Weight / Ski (g): 1540 Optic 92 is designed to rally groomers, charge through crud. and leave other nerds in your wake. With a featherweight feel that enhances edge-to-edge quickness and precision, the Blade Optic 92 is right at home ripping hardpack and those few inches of fresh that fell overnight. Edge (mm): 2.1 x 2 Lengths (cm): 161, 168, 175, 182

Sidecut Avg (m): 17 Stance (mm): -49 Profile (mm): 10-2-9 Core: Aspen Veneer Base: Sintered 1.3 Flex: Directional Geometry: 5-Cut™ Construction: Capwall™

# **BLADE OPTIC**

**FREERIDE THROUGH A NEW LENS** 





## BLADE A2203016

AVAILABLE DATE

SIZES 169, 176, 181

Overview: The skis that will change how you rip Lengths (cm): 169, 176, 181 down the mountain, the Blade is your Shape (mm): 154-95-124 go-to ski when you want to have a ridiculous amount of fun at the resort. Sidecut Avg (m): Tight A Gas Pedal Metal™ layup allows these skis to charge through any offers the ability to turn on a dime. Pair Base: Fatty™ 1.7 this with a surprising amount of playfulness, and you've got one set of Geometry: 5-Cut™ skis that will empower you to ski weird. Construction: Sidewall ski different, and ski #morefunner.

Weight / Ski (g): 2050 Stance (mm): -40 Profile (mm): 3/5/2001

Flex: Directional Flex™ Edge (mm): Fatty™ 2.5 x 2.2

# **BLADE W**

A2203017

AVAILABLE DATE SIZES 153, 160, 167

Overview: Quick edge-to-edge turning capabilities paired with a tight turning radius make the Blade W Weight / Ski (g): 1650 the ultimate women's all-mountain Sidecut Avg (m): Tight ski. Rip up the groomers all morning long, and plow through the crud in the afternoon with the Core: Aspen help of the large shovel, the Blade Base: Fatty™ 1.7 W will tackle any terrain you throw Flex: Directional Flex™ at it. No matter what you're skiing, Geometry: 5-Cut™ you'll be smiling all day long while Construction: Sidewall ripping on the Blade W.

Lengths (cm): 153, 160, 167 Shape (mm): 140-92-114 Stance (mm): -36.3 Profile (mm): 3-5-1 Edge (mm): Fatty™ 2.5 x 2.2

# **BLADE**

SKI WEIRD, SKI DIFFERENT, **SKI #MOREFUNNER** 





## VISION 118

A2203009

AVAILABLE DATE

SIZES 175, 183, 189

Overview: A favorite among our Freeride Team, Lengths (cm): 175, 183, 189 the LINE Vision 118 is your ticket to Shape (mm): 152-118-138 ride on days when the storms are rolling and the snow keeps flying. With an ample waist width and a lightweight core reinforced with THC Profile (mm): 10-2-8 Technology, the Vision 118 can blast, arc, and surf the deepest of the deep without making your legs feel like lead. Drop-in on this incredibly lightweight freeride ski

and prepare to see the light.

Weight / Ski (g): 1,900 Sidecut Avg (m): 19.5 Stance (mm): -44.9 Core: Partly Cloudy™ Base: Sintered 1.3 Flex: Directional Flex™ Geometry: 5-Cut™ Construction: Sidewall

Edge (mm): 2.1 x 2

#### **VISION 108**

A2203010

AVAILABLE DATE

SIZES 175, 183, 189

Overview: The lightweight freeride ski that Lengths (cm): 175, 183, 189 can conquer bell to bell resort laps one day and explore far-out Weight / Ski (g): 1605 backcountry zones the next, the Sidecut Avg (m): 19.5 LINE Vision 108, re-imagines what is possible for freeride skis. Profile (mm): 10-2-8 Stable at speeds, surfy in the deep, light in the air, and easy to Base: Sintered 1.3 control, the Vision 108 is perfect Flex: Directional Flex™ for ripping the entire mountain one day and conquering dawn patrol the next.

**Shape (mm):** 142-108-128 Stance (mm): -45.3 Core: Partly Cloudy™ Geometry: 5-Cut™ Construction: Sidewall Edge (mm): 2.1 x 2

#### VISION 98

A2203011

AVAILABLE DATE

SIZES 172, 179, 186

Overview: Created for all-mountain versatility in an Lengths (cm): 172, 179, 186 exceptionally lightweight package, the LINE Vision 98 shares the same build and Weight / Ski (g): 1515 featherweight feel as the Vision 108 and Sidecut Avg (m): 18 118 straight down to the THC Technology. Whether you're looking to rally through the freshies, arc on groomers, or motor-up skin tracks, the LINE Vision 98 is up to the task. It may be one of the lightest skis you'll get your Geometry: 5-Cut™ hands on, but don't let that fool you, the Construction: Sidewall Vision 98 will rip whatever you throw at it. Edge (mm): 2.1 x 2

Shape (mm): 131-98-119 Stance (mm): -44.3 Profile (mm): 9-2-7 Core: Partly Cloudy™ Base: Sintered 1.3 Flex: Directional Flex™





### **PANDORA 110**

#### A2203018

AVAILABLE DATE

SIZES 162, 170, 178

Overview: Created with THC Technology, just like the Vision Collection, the Weight / Ski (g): 1500 LINE Pandora 110 marries deep Sidecut Avg (m): 16.5 snow performance with hardpack Stance (mm): -44 and touring capabilities. Featuring Profile (mm): 10-5-7 tapering, and a functional 110 float through pow, arc on

skin track. Lengths (cm): 162, 170, 178

**Shape (mm):** 144-110-130

Base: Sintered 1.3

#### waist width, the Pandora 110 will Flex: Directional Flex™ Geometry: 5-Cut™ groomers, and fight fatigue on the Construction: Sidewall Edge (mm): 2.1 x 2

### **PANDORA 104**

#### A2203019

AVAILABLE DATE SIZES 158, 165, 172

Overview: When you're not sure what weather the mountain will bring, rest easy knowing you can grab the trusty LINE Weight / Ski (g): 1633 Pandora 104, no matter the condition. Sidecut Avg (m): 14.6 Created with Magic Finger Carbon Filaments™, the Pandora 104 is your **Profile (mm):** 12-4-6 go-to one ski quiver. A lightweight feel and stable ride work together to Base: Sintered 1.3 make the Pandora 104 perfect for carving up morning groomers, ripping Geometry: 5-Cut™ through afternoon slush, and floating Construction: Capwall™ through deeper days with ease.

Lengths (cm): 158, 165, 172 Shape (mm): 137-104-121 Stance (mm): -65.2 Core: Aspenlite™ Flex: Directional Flex™ Edge (mm): 2.1 x 2

# **PANDORA**

**AWARD-WINNING ALL MOUNTAIN PERFORMANCE** 



#### **PANDORA 94**

A2203020

AVAILABLE DATE

SIZES 151, 158, 165, 172

Overview: Your ticket to a lightweight, nimble Lengths (cm): 151, 158, 165, 172 ride, the LINE Pandora 94 offers Shape (mm): 131-94-117

an unmatched weight-toperformance ratio to keep you skiing from the first chair to the last call. Created with Magic Finer Profile (mm): 8-4-2 Carbon Filaments™ that harmonize with the lightweight

Aspen Core, the Pandora 94 is right at home ripping groomers, cruising through crud, and floating Construction: Capwall  $^{\text{TM}}$ over a few inches of fresh.

Weight / Ski (g): 1491 Sidecut Avg (m): 14.5 Stance (mm): -59.1

Core: Aspenlite™ Base: Sintered 1.3 Flex: Directional Flex™ Geometry: 5-Cut™

Edge (mm): 2.1 x 2

#### **PANDORA 84**

A2203021

AVAILABLE DATE

SIZES 151, 158, 165

Overview: As the intuitive, hardpack

specialist, the Pandora 84 is the Stance (mm): -57.1 go-to ski when the skies are clear Profile (mm): 3-4-2 and the snow is fast. Created with Core: Aspenlite™ an Aspenlight™ core, the Pandora Base: Sintered 1.3 84 offers an incredibly lightweight Flex: Directional Flex™ and stable feel for frontside skiers Geometry: 5-Cut™ who like to venture off the beaten Construction: Capwall™

Lengths (cm): 151, 158, 165 **Shape (mm):** 122-84-110 Weight / Ski (g): 1339

path now and then.

Sidecut Avg (m): 13

Edge (mm): 2.1 x 2

# **PANDORA**

**AWARD-WINNING ALL MOUNTAIN PERFORMANCE** 





# **PESCADO**

A2203001

AVAILABLE DATE

Overview: The best powder ski on earth. Simple as that. Lengths (cm): 180 Thanks to a swallowtail design, soft flex, and Shape (mm): 158-125-144 a massive shovel, the LINE Pescado floats through deep snow like a dream. A directional Sidecut Avg (m): 19.5 back-mounted stance allows the ski's tail to Stance (mm): -80 sink in deeper snow, thus raising the tip and Profile (mm): 20-4-1 of the deep, while the same concept allows Base: Sintered 1.1 the Pescado to carve groomers exceptionally  $\ \ \, \textbf{Flex:}$  Directional Flex^{TM} well. Pick up the Pescado and experience one of the most innovative, unique, and insanely fun powder skis on the market.

Weight / Ski (g): 1950

Geometry: 5-Cut™ Construction: Sidewall

Edge (mm): 1.7 x 2

# **SAKANA**

A2203002 AVAILABLE DATE

SIZES 166, 174, 181

Overview: Award-winning and head-turning, the LINE Sakana is a versatile all-mountain Shape (mm): 150-105-138 ski like no other. Utilizing a unique swallowtail shape and camber through Sidecut Avg (m): 15 the majority of the ski, the Sakana can Stance (mm): -80.5 rail turns on hard snow, while an early rise tip, back-mounted stance, and wide shovel allow the skis to surf through deeper snow. A ski that floats Flex: Directional Flex™ on fresh and carves better than your Dad on Thanksgiving dinner, experience the game-changing Sakana. Edge (mm): 2.1 x 2

Lengths (cm): 166, 174, 181 Weight / Ski (g): 1770 Profile (mm): 150-105-138 Core: Partly Cloudy™ Base: Sintered 1.3 Geometry: 5-Cut™ Construction: Sidewall

# **SWALLOWTAIL**

**OPEN UP NEW LANES OF CREATIVITY ON THE MOUNTAIN** 





#### **OUTLINE**

#### A2203003

AVAILABLE DATE

SIZES 178, 186

Overview: Tom Wallisch's favorite powder ski. Need we say more? With a fully symmetrical flex and playful feel, the Weight / Ski (g): 230 LINE Outline is ideal for anyone looking to add some freestyle flair to Stance (mm): -40 their powder skiing or for anyone who doesn't need the stiffness of the Core: Partly Cloudy™ Blade Optic or Vision Collections. Featuring 3D Convex Technology™ in the tip and tails of the ski, the Outline can float, slash, butter, and

drift like you've never imagined.

Lengths (cm): 178, 186 Shape (mm): 150-117-142 Sidecut Avg (m): 18.5 Profile (mm): 15-3-15 Base: Fatty™ 1.7 Flex: Symmetric Flex™ Geometry: 5-Cut™ Construction: Sidewall **Edge (mm):** Fatty™ 2.5 x 2.2

#### **SIR FRANCIS BACON**

#### A2203004

AVAILABLE DATE

SIZES 176, 184, 190

Overview: A staple in our lineup, the LINE Sir Lengths (cm): 176, 184, 190 Francis Bacon continues to be a favorite among our team and fans alike. Equipped with a versatile 107mm waist width paired with 3D Convex Tech™, the Bacon floats and butters through powder without Core: Partly Cloudy™ sacrificing hard-pack performance. Base: Fatty™ 1.7 Slash through wind lips, butter over Flex: Symmetric Flex™ rollers, and experience the playfulness and versatility the Sir Francis Bacon has to offer.

Shape (mm): 143-107-139 Weight / Ski (g): 1850 Sidecut Avg (m): 16 Stance (mm): -20 Profile (mm): 6-4-6 Geometry: 5-Cut™ Construction: Sidewall Edge (mm): Fatty™ 2.5 x 2.2

## SIR FRANCIS BACON SHORTY

#### A2203023

AVAILABLE DATE


SIZES 145, 155, 165

Overview: If your idea of skiing involves slashes, surfing, and jibbing the natural features, the LINE Sir Francis Bacon Shorty is for you. With a 107mm waist and symmetric shape, the Bacon offers a playful all-mountain package for anyone who doesn't need the size range of its big

brother. Lengths (cm): 145, 155, 165 Shape (mm): 133-107-129

Weight / Ski (g): 1645 Sidecut Avg (m): 14 Stance (mm): -30.6 Profile (mm): 6-1-6





# **BLEND**

## A2203005

AVAILABLE DATE

SIZES 171, 178, 185

Overview: Bend them and send them, the LINE Blend continues to be our freestyle team's favorite ski. With Weight / Ski (g): 1,940 a versatile 100mm waist width and a playful feel, the Blend is ideal for anyone looking to add of tricks. Whether you're skiing the best park in the world or lapping a 100-foot rope tow, you're guaranteed to have a good Construction: Capwall™ time on the Blend.

Lengths (cm): 171, 178, 185 **Shape (mm):** 133-100-122 Sidecut Avg (m): 20 Stance (mm): -40 Profile (mm): 4-4-4 Base: Fatty™ 1.7 Flex: Symmetric Flex™

Geometry: 5-Cut™ Edge (mm): Fatty™ 2.5 x 2.2

# **CHRONIC**

A2203006 AVAILABLE DATE

SIZES 164, 171, 178, 185

Overview: At 95mm underfoot, the LINE Chronic represents a bomber freestyle ski that is just as at home spinning hot laps in the park as it is exploring the entire mountain. With a versatile turn shape and symmetric flex, this award-winning ski will feel just as Geometry: 5-Cut™ good carving cork 3's as it will

arcing early morning groomers.

Lengths (cm): 164, 171, 178, 185 Shape (mm): 129-95-120

Weight / Ski (g): 1905 Sidecut Avg (m): 16 Stance (mm): -30 Profile (mm): 2-5-2 Core: Maple Macroblock™ Base: Fattv™ 1.7

Flex: Symmetric Flex™ Construction: Capwall™ **Edge (mm):** Fatty<sup>™</sup> 2.5 x 2.2

# **FREESTYLE**

FRESH ON THE FREESTYLE SCENE FROM THE JUMP



Weight / Ski (g): 840

Sidecut Avg (m): 12

Profile (mm): 2-2-2

# TOM WALLISCH PRO

A2203007

AVAILABLE DATE

SIZES 157, 164, 171, 178

Overview: Developed hand in hand with Wallisch, the TW Pro remains the Shape (mm): 118-90-116 definitive high-performance park ski in our lineup. With a nimble 90mm waist width and a low swing Stance (mm): -20 weight, the Twall Pro is ideal for skiers looking to throw quads like Core: Maple Macroblock™ Kim Gubser, or channel your inner Base: Fatty™ 1.7 pretzel man like Wallisch himself. Get the confidence to bring your freestyle skiing to the next level

with the Tom Wallisch Pro.

Lengths (cm): 157, 164, 171, 178

Weight / Ski (g): 1800 Sidecut Avg (m): 19 Profile (mm): 5-4-5

Flex: Symmetric Flex™ Geometry: 5-Cut™

Construction: Capwall™ **Edge (mm):** Fatty<sup>™</sup> 2.5 x 2.2

# **WALLISCH SHORTY 4.5**

A2206022

AVAILABLE DATE SIZES 119, 129

Overview: With all the tech of its big brother, the LINE Tom Wallisch Shorty packs a solid punch in a Stance (mm): 0 pint-sized package. Featuring the same lightweight and bomber feel of the TW Pro. the TW Shorty provides the high-end performance needed for the next Superunknown superstar-in

training. Lengths (cm): 119, 129 Shape (mm): 97-72-93

# **WALLISCH SHORTY 7.0**

#### A2206023

AVAILABLE DATE


SIZES 139, 149

Overview: With all the tech of its big brother, Weight / Ski (g): 840 the LINE Tom Wallisch Shorty packs a solid punch in a pintsized package. Featuring the same lightweight and bomber feel of the TW Pro, the TW Shorty provides the high-end performance needed for the next Superunknown superstar-in

Lengths (cm): 139, 149 Shape (mm): 97-72-93

training.

Sidecut Avg (m): 12 Stance (mm): 0 Profile (mm): 2-2-2



#### **HONEY BADGER**

A2203008

AVAILABLE DATE

SIZES 155, 166, 172, 177

Overview: Notorious for its strength, ferocity, Lengths (cm): 155, 166, 172, 177 and toughness, the LINE Honey Badger will tackle whatever you put in front of it. Jibs, Bonks, Jumps, Taps, it doesn't matter, the Honey Badger doesn't give a....well, you get the picture. The Core: Aspen Veneer™ Honey Badger is the perfect package to crush it in the streets, Flex: Symmetric Flex™ park, and all over the mountain at Geometry: 5-Cut™ an affordable price, it doesn't get  $\,$  Construction: 4D Fibercap  $^{\text{TM}}$ 

much better than that.

**Shape (mm):** 120-92-116 Weight / Ski (g): 1661 Sidecut Avg (m): 19.5 Stance (mm): -30 Profile (mm): 3-4-3

Base: Fatty™ 1.7

Edge (mm): Fatty™ 2.5 x 2.2

## **HONEY BEE**

A2203022

AVAILABLE DATE

SIZES 144, 155, 166, 172

Overview: The go-to ski for LINE pro Taylor Lundquist, the LINE Honey Bee will allow you to float like a butterfly and spin like a top. Now available in 172cm, the Honey Bee shares the same technology as the Honey Badger down to the Aspenlite™ Core Core: Aspenlite™ and Cap Construction. With the unisex freestyle ski that offers durable Flex: Directional Flex™ park performance in an affordable package, you'll be buzzing all season  $\,$  Construction: 4D Fibercap $^{\text{TM}}$ long on the LINE Honey Bee.

Lengths (cm): 144, 155, 166, 172 Shape (mm): 120-92-116 Weight / Ski (g): 1499 Sidecut Avg (m): 16.5 Stance (mm): -30 Profile (mm): 2-2-2 Base: Fatty™ 1.7 Geometry: 5-Cut™

**Edge (mm):** Fatty™ 2.5 x 2.2

# **RUCKUS**

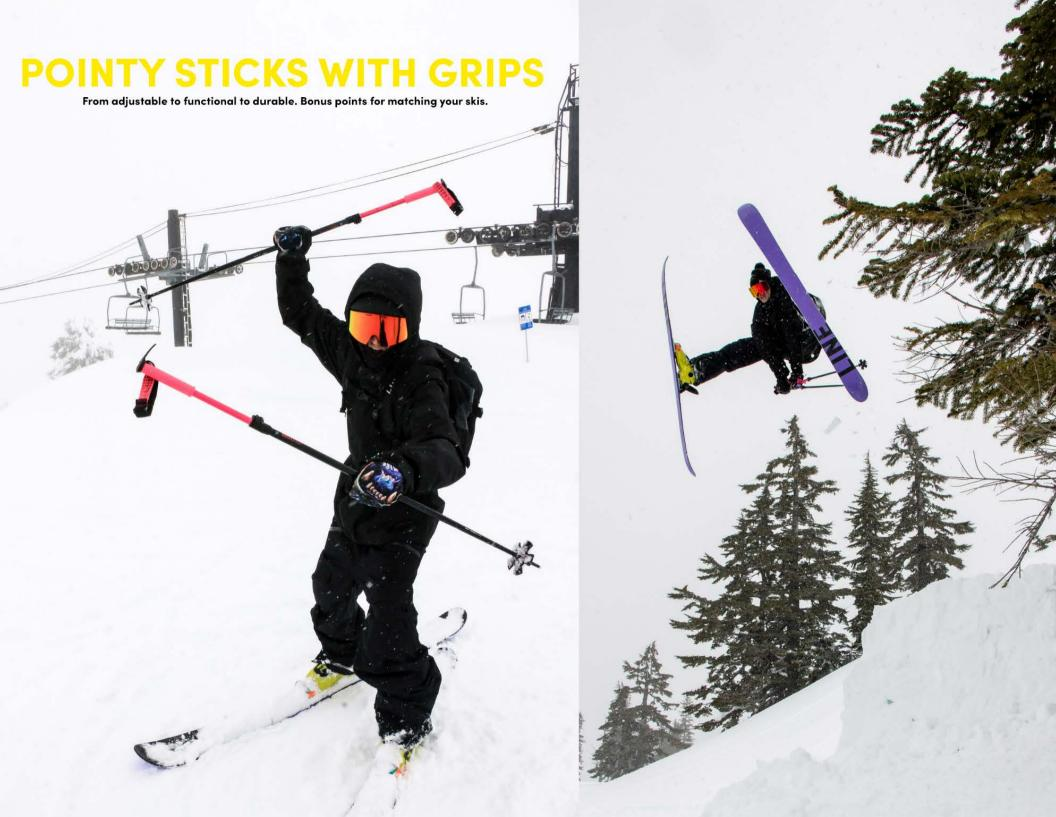
A2203024 AVAILABLE DATE

SIZES 135, 145, 155

Overview: Simply put, the LINE Ruckus is a Weight / Ski (g): 1175 full-on, heavy-duty park ski designed for smaller shredders in Stance (mm): -24.8 need of a shorter ski. The Ruckus Profile (mm): 2-3-2 is the best ski for new freestyle skiers looking to progress in the park. With an Aspen Veneer core and Symmetric Flex, you're sure to cause a Ruckus all over the

mountain. Lengths (cm): 135, 145, 155 **Shape (mm):** 108-82-103

Sidecut Avg (m): 16









Features: Screwoff™ Baskets

### VISION A2202001

AVAILABLE DATE SIZES 1SZ

Overview: Lightweight and offering just over 40cm of adjustability, the LINE Vision Pole is your ticket to backcountry ripping one day and groomer charging the next. Whether you're an average joe, a cornice whacker, or a park rat, the Vision Pole has a setting that will fit your style. Not to mention they go together like salt and pepper with

our Vision Skis. Bonus points for

matching your gear, just saying..

Sizes: Adjustable 103.5-145cm / 41-57in Basket: Screwoff™ 95mm

Material: Carbon Upper, 7075 Aluminum Grip: EVA Anatomical

Features: Screw It All!™ Tip, Adjustable Length,

# **PAINTBRUSH**

A2202002

AVAILABLE DATE SIZES 1SZ

Overview: With 30cm of adjustability, the Paintbrush Poles allow for far-out touring missions to in-bounds

Sizes: Adjustable 100-130cm / 40-52in

ripping. These pointy sticks come complete with grab tabs, and even have a handy Screw It All!™ tip that acts like a screwdriver to help you make

quick binding adjustments on the

Basket: Screwoff™ Baskets ( 60mm, 95mm

included) Material: 7075 Aluminum Grip: 25mm BMX Grip

Features: Screw It All!™ Tip, Grab Tab™,

Skinnier Grip,

SIZES 48

Overview: The Grip Stick Pole has the best Grip: Contoured Snake™ Grip grips. It's really that simple. A lightweight and comfortable feel, paired with our Screw It All!™ tips, give you a package that is

ready to rip just as hard as you

Sizes: 100, 105, 110, 115, 120, 125 cm / 40,

42, 44, 46, 48, 50 in

Basket: Screwoff™ Baskets (60mm, 95mm

Material: 6061 Aluminum

included)



AVAILABLE DATE



Grip: 25mm BMX Grip

Screwoff™

Features: Screw it All!™ Tip, Skinnier Grips,





#### WALLISCHTICK

#### A2202004

AVAILABLE DATE

SIZES 44

Overview: Poles used by the best must be Material: 6061 Aluminum the best, right? Grab your grabs, call your kfeds, the LINE Wallischtick Pole will keep vou looking fresh and feeling good. After all, you'll look just like Tom. Pair these with the Tom Wallisch Pro's, and you're like the best skier on the mountain.

Sizes: 90, 95, 100, 105, 110, 115 cm / 36, 38, 40, 42, 44, 46 in

Basket: Screwoff™ 60mm

# PIN

## A2202005

AVAILABLE DATE

SIZES 44

Overview: Lightweight and simple in design, Features: Skinnier Grips, Grab Tab™, the LINE Pin Pole is your Screwoff™ Baskets

everyday driver. Tighten up those grips and lock in those grabs with the help of our signature Grab Tabs™, pick up the Pin and get after it.

Sizes: 90, 95, 100, 105, 110, 115 cm / 36,

38, 40, 42, 44, 46 in Basket: Screwoff™ 60mm Material: 6061 Aluminum

Grip: 25mm BMX Grip

# **HAIRPIN**

#### A2202006 AVAILABLE DATE

SIZES 40

Overview: The LINE Hairpin Pole will go hand in hand (literally) with anything you're shredding.

Complete With BMX grips and our famous Grab Tab™, you can send it all day long without the worry of dropping a pole.

Sizes: 90, 95, 100, 105, 110 cm / 36, 38, 40,

42, 44 in Basket: 50mm

Material: 6061 Aluminum Grip: 25mm BMX Grip

Features: Skinnier Grips





## TAC A2202007

AVAILABLE DATE

SIZES 42

Overview: Tactical in design and look, the LINE Tac is lightweight, durable,

and will keep you looking fresh. What more could you want in a ski pole?

Sizes: 90, 95, 100, 105, 110, 115 cm / 36, 38, 40, 42, 44, 46 in

Basket: Screwoff™ 60mm Basket Material: 6061 Aluminum Grip: 25mm BMX Grip

Features: Skinnier Grips, Grab Tab™, Screwoff™ Baskets

# **GET UP**

A2202008

AVAILABLE DATE

SIZES 1SZ

Overview: Get Up. Get Up, Get Down. It

your little one is learning how to

ski, but hey, this pole grows with them through 30cm of adjustability. Ranging from 75cm to 105cm, The LINE Get Up Pole is ready to plant across the flats

and rip down the mountain. Sizes: Adjustable 75-105cm / 30-42in

Basket: 50mm Material: 6061 Aluminum Grip: Mushroom Grip

might go something like that when Features: Ergonomic Grip, Adjustable Length



# ACCESSORIES

Stain proof, Smell resistant high performance textiles and accessories (results may vary)



BLACK BLUE

#### **LINE SKI BAG**

SIZES

165, 195

#### Overview:

Simple and easy travel necessity for keeping your investment safe and showing off what you got in that bag with a big ole LINE logo on it. Keep your skis safe from the tossing and turning of the house to the hill or home to vacation with reinforced material on the tips and tails, an internal storage pocket and extra padding where you need it. Comes in 2 sizes (195cm & 165cm) for your pleasure.

Rigid Reinforced Base in Tips and Tails, Extra Padding, Internal Storage Pocket Volume:

38L (165cm) / 45L (195cm)

HxWxD:

165 x 15x 15cm / 195 x 15 x 15cm

# LINE REMOTE PACK



**BLACK BLUE** 

Whether its touring missions deep into the backcountry or gearing up for the first day

back to school, the LINE Remote Pack has the function and style you need in a pack. Featuring an adjustable or completely removable hip belt, space for interior avalanche equipment, and waterproof zippers, this pack is ready for adventure. Gear up and go remote.

#### Features:

SIZES 1SZ Overview:

Internal Mesh Organization Pocket, Internal Snow Safety Organization Pocket, External Hydration Pocket, Diagonal Ski Carry Strap, Stowable & Removable Waist Strap, Chest Strap

Volume:

25 Liters

HxWxD:

56 x 28 x 22 cm

#### LINE ROLLER SKI BAG



BLACK BLUE

SIZES

1SZ

#### Overview:

Built to bring your quiver of skis and then some. Reinforced wear zones, internal pockets, and durable materials to protect your investments. Skateboard urethane wheels paired with handles everywhere let you drag this bag around the world and back

Reinforced Wear Zones, Internal Storage Pockets, Skateboard Urethane Wheels, Multi-Ski Capacity, Ski/Pole Divider, Fits Up To 195cm

#### Volume:

103 Liters

H x W x D:

195 x 36 x 16cm



#### **LINE BOOTIE 1.0**



XS, S, M, L, XL

#### Overview:

Featruing original artwork from the new and improved Traveling Circus van, these are the Traveling Circus Apres Booties 1.0. We promise they don't smell weird, nor are they covered in pizza stains. Rather they are just like their 1.0 counterparts, and are sure to be a big hit with Traveling Circus fanatics.

#### Sizes:

XS, S, M, L, XL

TRAVELING CIRCUS

#### **LINE BOOTIE 1.0**



XS, S, M, L, XL

#### Overview:

Introducing the LINE Apres Booties 1.0! From the house to the mailbox, to walking the dog around the block, to being grill master through the winter, to scraping off the car, and going to the mountain, these booties will keep your feet toasty warm. A thick layer of Intuition foam in the footbed makes these booties insanely comfortable, and they will even mold to your feet!

#### Sizes:

XS, S, M, L, XL

**PURPLE** 

#### SIZES



#### **LINE BOOTIE 1.0**

SIZES

XS. S. M. L. XL

#### Overview:

Introducing the LINE Apres Booties 1.0! From the house to the mailbox, to walking the dog around the block, to being grill master through the winter, to scraping off the car, and going to the mountain, these booties will keep your feet toasty warm. A thick layer of Intuition foam in the footbed makes these booties insanely comfortable, and they will even mold to your feet!

#### Sizes:

XS, S, M, L, XL

BLACK

#### **LINE BOOTIE 2.0**



SIZES

XS, S, M, L, XL

#### Overview:

The heavy duty 2.0, LINE version! From the house to the mailbox, to walking the dog around the block, to being grill master through the winter, to scraping off the car, and going to the mountain, these booties will keep your feet toasty warm. A thick layer of Intuition foam in the footbed makes these booties insanely comfortable, and they will even mold to your feet! Pair that comfort with full-on grippy Michelin outsoles and cinch lacing, and you've got yourself the heavy-duty Apres Bootie 2.0

#### Sizes:

XS, S, M, L, XL

BLACK

#### **LINE BOOTIE 2.0**



SIZES

XS, S, M, L, XL

#### Overview:

The heavy duty 2.0, LINE version! From the house to the mailbox, to walking the dog around the block, to being grill master through the winter, to scraping off the car, and going to the mountain, these booties will keep your feet toasty warm. A thick layer of Intuition foam in the footbed makes these booties insanely comfortable, and they will even mold to your feet! Pair that comfort with full-on grippy Michelin outsoles and cinch lacing, and you've got yourself the heavy-duty Apres Bootie 2.0

#### Sizes:

XS, S, M, L, XL

TEAL

#### **LINE BOOTIE 2.0**



GREEN

SIZES

XS, S, M, L, XL

#### Overview:

The heavy duty 2.0, LINE version! From the house to the mailbox, to walking the dog around the block, to being grill master through the winter, to scraping off the car, and going to the mountain, these booties will keep your feet toasty warm. A thick layer of Intuition foam in the footbed makes these booties insanely comfortable, and they will even mold to your feet! Pair that comfort with full-on grippy Michelin outsoles and cinch lacing, and you've got yourself the heavy-duty Apres Bootie 2.0

#### Sizes:

XS, S, M, L, XL

# LINE

#### T-SHIRTS



CORPO TEE COLORS: BLACK KHAKI



LUXE TEE COLORS: WHITE / GOLD



FULL SPEED TEE COLORS: BLACK / NEON GREEN



STASH LONG SLEEVE COLORS: NAVY



CORPO LS TEE COLORS: BLACK KHAKI



HEAVY HITTER JERSEY COLORS: BLACK





JIB TEE COLORS: COOL GRAY



JIB LS TEE JIB SHORTS
COLORS: COLORS:
BLACK MILITARY GREEN



S FAST PANTS COLORS: GREEN BLACK

**SWEATSHIRTS** 



CORPO HOODIE COLORS: BLACK KHAKI



SKI & DESTROY HOODIE COLORS: BURNT ORANGE



PHYSICAL EDUCATION CREW COLORS: COOL GRAY NAVY



PHYSICAL EDUCATION SHORTS COLORS: COOL GRAY

#### **OUTERWEAR**



PLAYER JACKET COLORS: BLACK WOODLAND CAMO



TOASTER JACKET COLORS: BLACK / DUCK CAMO

## **TRAVELING CIRCUS**



TC LONG SLEEVE TC TEE
COLORS: COLORS:
YELLOW / VAN GRAPHIC YELLOW / VAN GRAPHIC



TC FACETUBE COLORS: YELLOW / VAN GRAPHIC

**HEADWEAR** 



DOCK BEANIE COLORS: BLACK MILITARY GREEN



HEATER BEANIE COLORS: BLACK GRAY



FOREVER 5-PANEL CAP COLORS: KHAKI MILITARY GREEN



1983

ONWARD 5 - PANEL CAP COLORS: BROWN/BURNT ORANGE BLACK/GRAY



SHADY BUCKET HAT COLORS: BLACK DUCK CAMO



HEIST SKI MASK COLORS: BLACK/WHITE WHITE/BLACK



BALLIN SOCKS COLORS: MULTI - BLK/GRY/YLW



INTERN TODDLER TEE COLORS: NEON GREEN LAVENDER



INTERN ONESIE COLORS: MILITARY GREEN DUSTY ROSE



# LINE