

TEAM RIDERS

Jake Kuzyk Tim Eddy Leanne Pelosi Matt Belzile Pat Moore Curtis Ciszek Mark Wilson Jody Wachniak Yo Amagai Levi Luggen Antti Jussila Melissa Riitano Parker Szumowski Kennedi Deck Gabe Ferguson Johnny Brady Daisuke Watanabe & Many More

TABLE OF CONTENTS


| Top Stories | 2-7 |
|------------------------------|-------|
| Men's Freeride | 8-12 |
| Men's Freestyle | 13-15 |
| Women's Freeride | 16-18 |
| Women's Freestyle | 19 |
| Enjoyer's Collection | 20-22 |
| Splitboarding | 23-25 |
| Men's Bindings | 26-29 |
| Women's Bindings | 30-31 |
| Convenience Bindings | 32-33 |
| Men's Boots | 34-41 |
| Women's Boots | 42-46 |
| Clicker™ | 47 |
| Youth Product | 48-51 |
| Bags & Accessories | 52-59 |
| Rental | 60-64 |
| Helmet | 65-69 |
| Snowboard Technology & Specs | 70-75 |
| Binding Technology & Specs | 76-77 |
| Boot Technology & Specs | 78-81 |
| Thank you & Notes | 82-83 |

2020 - 2021 | **K2 SNOWBOARDING** 2020 - 2021 | **K2 SNOWBOARDING**

premium.



landed right side up with the Instrument.







Demanded and tested by The Alliance™- the Spellcaster is as tough as the women that ride it and specializes in Banishing Weakness.



2 K2SNOW.COM

LIEN AT

MERIDIA

FORMULA





4 | K2SNOW.COM

5 K2SNOW.COM

2020 - 2021 | **K2 SNOWBOARDING** 2020 - 2021 | **K2 SNOWBOARDING**





6 | K2SNOW.COM

7 | K2SNOW.COM

ALCHEMIST

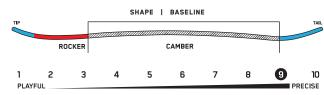
A powerhouse, through and through. The Alchemist was truly developed hand-in-hand with our team, testing n' tweaking each iteration of the design until we landed on a rugged construction that stacks up to their daily abuse, and a good looking shape that's nimble and easy to maneuver. Built using the most premium materials, we've packed the Alchemist with our new Bambooyah™ Pro Core with SpaceGlass™, Carbon Power Forks, Carbon Infused 5500 Sintered Race base, and K2's Spectral Braid - truly making it the pillar of the K2 Freeride Collection.



KEY FEATURES

Directional Camber Profile, Bambooyah™ Pro Core, Triax Glass, Spectral Braid, SpaceGlass™, Carbon Power Fork, Carbon Infused 5500 Sintered Base, 2x4 Inserts

CONSTRUCTION



| SIZE CM | EFF. EDGE CM | TIP/WAIST/TAIL MM | SIDECUT M | STANCE IN | SETBACK IN | WT RANGE LBS | WT RANGE KG |
|---------|--------------|--------------------|-----------|-----------|------------|--------------|-------------|
| 157 | 119 | 29.7 - 25.0 - 29.1 | 7.8 | 21" | 0.75" | 120 - 200+ | 54 - 91+ |
| 160 | 122 | 30.1 - 25.3 - 29.5 | 8.0 | 22" | 0.75" | 130 - 230+ | 59 - 104+ |
| 163 | 124 | 30.5 - 25.6 - 29.9 | 8.1 | 23" | 0.75" | 130 - 230+ | 59 - 104+ |
| 159w | 122 | 31.1 - 26.3 - 30.5 | 8.0 | 22'' | 0.75" | 130 - 230+ | 59 - 104+ |
| 164w | 124 | 31.5 - 26.6 - 30.9 | 8.1 | 23" | 0.75" | 130 - 230+ | 59 - 104+ |
| | | | | | | | |

MANIFEST TEAM

The input that we get from our riders drives the direction of our product line, and we went straight to the source to add a couple pro level tweaks to the team favorite Manifest. The Manifest Team references a shape, construction, and camber profile that our Team trusts daily, and we've upgraded it with a faster-than-hell 5500 Carbon Infused Race Base and our all-new Bambooyah™ Pro Core backed by a 5 year warranty against breakages.




KEY FEATURES

Directional Combination Camber Profile, Bambooyah™ Pro Core, ICG™ 20 Triax Glass, Carbon DarkWeb™, Carbon Infused 5500 Sintered Base, 2x4 Inserts

CONSTRUCTION





| SIZE CM | EFF. EDGE CM | TIP/WAIST/TAIL MM | SIDECUT M | STANCE IN | SETBACK IN | WT RANGE LBS | WT RANGE KG |
|---------|--------------|--------------------|-----------|-----------|------------|--------------|-------------|
| 153 | 117 | 29.0 - 24.8 - 29.0 | 8.6 | 20" | 0.50" | 120 - 190+ | 54 - 86+ |
| 156 | 119 | 29.4 - 25.0 - 29.4 | 8.7 | 21'' | 0.50" | 130 - 200+ | 59 - 91+ |
| 159 | 122 | 29.7 - 25.2 - 29.7 | 8.8 | 21'' | 0.50" | 130 - 210+ | 59 - 95+ |
| 162 | 124 | 30.0 - 25.4 - 30.0 | 8.9 | 22'' | 0.50" | 130 - 210+ | 59 - 95+ |
| 157W | 119 | 30.3 - 26.0 - 30.3 | 8.7 | 21'' | 0.50" | 130 - 200+ | 59 - 91+ |
| 160W | 122 | 30.7 - 26.2 - 30.7 | 8.8 | 21'' | 0.50" | 130 - 210+ | 59 - 95+ |
| 16.4W | 127 | 312-264-312 | 8 9 | 22" | 0.50" | 140 - 230+ | 64 - 104+ |

8 | SNOWBOARDS

2020 - 2021 | **K2 SNOWBOARDING**

9 | SNOWBOARDS

SHAPE | BASELINE

KEY FEATURES

Directional Combination Camber Profile, Bambooyah™ Core, ICG™ 20 Triax Glass, Carbon DarkWeb™, Sintered 4000 Base, 2x4 Inserts

CONSTRUCTION



| | | | 5 | SHAPE | BASELI | NE | | | |
|-----|----|-------|---|-------|--------|----|---|-------|------|
| TIP | | (111) | | | | | | | TAIL |
| | RO | CKER | | | CAMBER | | | ROCKE | R |
| 1 | 2 | 3 | 4 | 5 | 6 | 7 | 8 | 9 | 10 |

| PL | AYFUL | | | | | PRECISE | | | |
|---------|--------------|--------------------|-----------|-----------|------------|--------------|-------------|--|--|
| SIZE CM | EFF. EDGE CM | TIP/WAIST/TAIL MM | SIDECUT M | STANCE IN | SETBACK IN | WT RANGE LBS | WT RANGE KG | | |
| 153 | 117 | 29.0 - 24.8 - 29.0 | 8.6 | 20" | 0.50" | 120 - 190+ | 54 - 86+ | | |
| 156 | 119 | 29.4 - 25.0 - 29.4 | 8.7 | 21'' | 0.50" | 130 - 200+ | 59 - 91+ | | |
| 159 | 122 | 29.7 - 25.2 - 29.7 | 8.8 | 21" | 0.50" | 130 - 210+ | 59 - 95+ | | |
| 162 | 124 | 30.0 - 25.4 - 30.0 | 8.9 | 22" | 0.50" | 130 - 210+ | 59 - 95+ | | |
| 157W | 119 | 30.3 - 26.0 - 30.3 | 8.7 | 21" | 0.50" | 130 - 200+ | 59 - 91+ | | |
| 160W | 122 | 30.7 - 26.2 - 30.7 | 8.8 | 21" | 0.50" | 130 - 210+ | 59 - 95+ | | |
| 164W | 127 | 31.2 - 26.4 - 31.2 | 8.9 | 22" | 0.50" | 140 - 230+ | 64 - 104+ | | |
| | | | | | | | | | |

INSTRUMENT

The turn's best friend. The Instrument is a mid-flexing Directional ride that's a little bit wider underfoot that specializes in floating in powder, charging through chop, and laying trenches on groomers. Our Bambooyah™ Core, Carbon Torque Forks™, and durable SIntered 4000 Base are the key players in this member of our Freeride Collection.



KEY FEATURES

Directional Camber Profile, Bambooyah™ Core, ICG™ 10 Biax Glass with Carbon, Carbon Torque Forks™, Sintered 4000 Base, 2x4 Inserts

CONSTRUCTION



| | | | s | HAPE | BASELI | NE | | | |
|------------|---------|------|---|------|--------|----|---|---------|--------------|
| TIP | | 9111 | | | | | | | TAIL |
| | RO | CKER | | | CAMBER | | | | |
| 1 PLAYF | 2 UL | 3 | 4 | 5 | 6 | 0 | 8 | 9 PI | 10 RECISE |

| SIZE CM | EFF. EDGE CM | TIP/WAIST/TAIL MM | SIDECUT M | STANCE IN | SETBACK IN | WT RANGE LBS | WT RANGE KG | |
|---------|--------------|--------------------|-----------|-----------|------------|--------------|-------------|--|
| 151 | 114 | 30.1 - 25.4 - 29.1 | 7.6 | 21" | 0.75" | 110 - 180+ | 50 - 82+ | |
| 154 | 117 | 30.5 - 25.7 - 29.5 | 7.7 | 21" | 0.75" | 120 - 190+ | 54 - 86+ | |
| 157 | 119 | 30.9 - 26.0 - 29.9 | 7.9 | 22" | 0.75" | 120 - 200+ | 54 - 91+ | |
| 160 | 122 | 31.3 - 26.3 - 30.3 | 8.0 | 22'' | 0.75" | 130 - 210+ | 59 - 95+ | |
| 163 | 124 | 31.7 - 26.6 - 30.7 | 8.2 | 23" | 0.75" | 140 - 230+ | 64 - 104+ | |
| | | | | | | | | |

BROADCAST

The classics never die. Through all the wavy edge experiments, rocker profile tweaks, and wild shape designs, classic camber and predictable performance have endured the test of time. We lean on our tried and true BAP Core, ICG[™] carbon integrated fiberglass, and super fast Sintered 4000 base on the construction of the Broadcast to create a board that delivers a familiar and confidence-boosting feel for riding all terrain.



KEY FEATURES

Directional Combination Camber Profile, BAP Core, ICG™ 10 Biax Glass with Carbon, Sintered 4000 Base, 2x4 Inserts

CONSTRUCTION



| | | | | SHAPE | BASELI | NE | | | |
|--------------|---|--------|---|-------|--------|----|---|--------|-----------|
| TIP | | ROCKER | | | CAMBER | | | ROCKER | TAIL |
| 1 PLAYFUL | 2 | 3 | 4 | 5 | 6 | • | 8 | 9 | 10 |

| SIZE CM | EFF. EDGE CM | TIP/WAIST/TAIL MM | SIDECUT M | STANCE IN | SETBACK IN | WT RANGE LBS | WT RANGE KG |
|---------|--------------|--------------------|-----------|-----------|------------|--------------|-------------|
| 153 | 117 | 28.9 - 24.6 - 28.6 | 7.9 | 21" | 0.75" | 120 - 200+ | 54 - 91+ |
| 156 | 119 | 29.2 - 24.8 - 28.9 | 8.0 | 22'' | 0.75" | 120 - 200+ | 54 - 91+ |
| 159 | 122 | 29.6 - 25.0 - 29.3 | 8.1 | 22'' | 0.75" | 130 - 230+ | 59 - 104+ |
| 162 | 125 | 29.9 - 25.2 - 29.6 | 8.2 | 23" | 0.75" | 130 - 230+ | 59 - 104+ |
| 158w | 122 | 30.9 - 26.3 - 30.6 | 8.1 | 22" | 0.75" | 130 - 230+ | 59 - 104+ |
| 163w | 125 | 31.3 - 26.6 - 31.0 | 8.2 | 23" | 0.75" | 130 - 230+ | 59 - 104+ |

RAYGUN POP

The Raygun POP features a Directional Combination Camber Profile for stability on any terrain. Ten tip-to-tail carbon fiber stringers give that "just right" flex that meets the mark for responsiveness and snap, and our Aspen Core strikes the perfect balance between weight, liveliness, and durability.



KEY FEATURES

Directional Combination Camber Profile, Aspen Core, ICG $^{\mathrm{m}}$ 10 Biax Glass, Extruded 2000 Base, 2x4 Inserts

CONSTRUCTION



| 1 2 3 4 5 6 7 8 9 | ROCKER | | | | CAMBER | | | | ROCKER | | |
|--------------------------|--------|---|---|---|--------|---|---|---|--------|--------------|--|
| PLAYFUL | 1 | 2 | 3 | 4 | 5 | 6 | 7 | 8 | | 10 RECISE | |

| SIZE UM | EFF. EDGE CM | TIP/WAIST/TAIL MM | SIDECUI M | STANCE IN | SEIBACKIN | WI KANGE LBS | WI KANGE KG |
|---------|--------------|--------------------|-----------|-----------|-----------|--------------|-------------|
| 150 | 117 | 28.2 - 24.2 - 28.2 | 7.5 | 20" | 0.75" | 110 - 180+ | 50 - 82+ |
| 153 | 117 | 28.7 - 24.5 - 28.7 | 7.9 | 21'' | 0.75" | 120 - 190+ | 54 - 86+ |
| 156 | 119 | 28.8 - 24.7 - 28.8 | 8.0 | 22'' | 0.75" | 120 - 190+ | 54 - 86+ |
| 159 | 122 | 29.1 - 24.9 - 29.1 | 8.1 | 22" | 0.75" | 130 - 200+ | 59 - 91+ |
| 162 | 125 | 29.5 - 25.1 - 29.5 | 8.2 | 23" | 0.75" | 130 - 220+ | 59 - 100+ |
| 157w | 119 | 30.3 - 26 - 30.3 | 8.0 | 22" | 0.75" | 130 - 220+ | 59 - 100+ |
| 160w | 122 | 30.7 - 26.3 - 30.7 | 8.1 | 22" | 0.75" | 130 - 220+ | 59 - 100+ |
| 164w | 127 | 31.3 - 26.6 - 31.3 | 8.2 | 23'' | 0.75" | 140 - 230+ | 64 - 104+ |

The Raygun offers premium tech without the price tag. Flat between the inserts for easy turning, edge-to-edge goodness, the Raygun comes packed with a lightweight Aspen Core and ten tip-to-tail carbon stringers to give you that "just right" combination of flex, responsiveness, and snap.



KEY FEATURES

Directional Rocker Profile, Aspen Core, ICG™ 10 Biax Glass with Carbon, Extruded 2000 Base, 2x4 Inserts

| | | | | CONST | RUCTION | | | | |
|--|--------|--------|--------|-------|---------|------|---|---|------|
| A STATE OF THE PARTY OF THE PAR | - | | | | | | | Annana Annana | |
| | | | | | - | | | | |
| | | | ****** | | | **** | | | |
| The same of the sa | kiena. | | / | | | | | *************************************** | |
| | | | SI | HAPE | BASELII | NE | | | |
| TIP | | | | | | | | | TAIL |
| | | ROCKER | | | FLAT | | | ROCKER | |
| | | | | _ | | | | | |
| 1 | 2 | 3 | 4 | 6 | 6 | 7 | 8 | 9 PRE | 10 |
| PLAYFU | _ | | | | | | | PRE | LIDE |

| | SIZE CM | EFF. EDGE CM | TIP/WAIST/TAIL MM | SIDECUT M | STANCE IN | SETBACK IN | WT RANGE LBS | WT RANGE KG |
|--|---------|--------------|--------------------|-----------|-----------|------------|--------------|-------------|
| | 150 | 117 | 28.2 - 24.2 - 28.2 | 7.5 | 20" | 0.75" | 110 - 180+ | 50 - 82+ |
| | 153 | 117 | 28.7 - 24.5 - 28.7 | 7.9 | 21'' | 0.75" | 120 - 190+ | 54 - 86+ |
| | 156 | 119 | 28.8 - 24.7 - 28.8 | 8.0 | 22'' | 0.75" | 120 - 190+ | 54 - 86+ |
| | 159 | 122 | 29.1 - 24.9 - 29.1 | 8.1 | 22'' | 0.75" | 130 - 200+ | 59 - 91+ |
| | 162 | 125 | 29.5 - 25.1 - 29.5 | 8.2 | 23'' | 0.75" | 130 - 220+ | 59 - 100+ |
| | 157w | 119 | 30.3 - 26 - 30.3 | 8.0 | 22" | 0.75" | 130 - 220+ | 59 - 100+ |
| | 160w | 122 | 30.7 - 26.3 - 30.7 | 8.1 | 22" | 0.75" | 130 - 220+ | 59 - 100+ |
| | 164w | 127 | 31.3 - 26.6 - 31.3 | 8.2 | 23" | 0.75" | 140 - 230+ | 64 - 104+ |
| | | | | | | | | |

STANDARD

The K2 Standard sets the bar for performance and durability for those who are just getting into snowboarding or are finally pulling the trigger on their first snowboard purchase. This is the easiest turning board in the line—flat between the bindings and a directional profile with a Catch-Free™ Tune are the perfect combination for linking up turns or tracking into mellow park features.



KEY FEATURES

Directional Rocker Profile, Aspen Core, Biax Glass, Extruded 2000 Base, Catch-Free™ Tune, 2x4 Inserts

CONSTRUCTION

| | THE REAL PROPERTY. | | | | | | WHEN PROPERTY. | |
|-----|--------------------|------|----|------|---|-------|--|------|
| | | | | | | | | |
| (| | | | | | | | |
| | | | | | | ***** | | |
| | | 7 | | | | | - | |
| | NAME OF STREET | | | | | | No. of Persons and | |
| | | | SI | HAPE | BASELIN | IE | | |
| TIP | | | | | | | | TAIL |
| | | 777 | | | ,,,,,,,,,,,,,,,,,,,,,,,,,,,,,,,,,,,,,,, | | ,,,, | |
| _ | | | | | | | | |
| | RO | CKER | | | FLAT | | ROCKE | ₹ |
| | RO | | | | | | | ₹ |

| SIZE CM | EFF. EDGE CM | TIP/WAIST/TAIL MM | SIDECUT M | STANCE IN | SETBACK IN | WT RANGE LBS | WT RANGE KG | |
|---------|--------------|--------------------|-----------|-----------|------------|--------------|-------------|--|
| 147 | 117 | 28.7 - 24.5 - 28.7 | 7.9 | 20" | 0.75" | 110 - 190+ | 50 - 86+ | |
| 152 | 119 | 29.0 - 24.7 - 29.0 | 8.0 | 21'' | 0.75" | 120 - 200+ | 54 - 91+ | |
| 155 | 122 | 29.3 - 24.9 - 29.3 | 8.1 | 21" | 0.75" | 120 - 200+ | 54 - 91+ | |
| 158 | 124 | 29.7 - 25.1 - 29.7 | 8.2 | 22" | 0.75" | 130 - 210+ | 59 - 95+ | |
| 156w | 122 | 30.6 - 26.2 - 30.6 | 8.1 | 21" | 0.75" | 130 - 210+ | 59 - 95+ | |
| 159w | 127 | 31.3 - 26.5 - 31.3 | 8.2 | 22" | 0.75" | 130 - 220+ | 59 - 100+ | |
| 163w | 130 | 31.7 - 26.8 - 31.7 | 8.3 | 23" | 0.75" | 140 - 230+ | 64 - 104+ | |
| | | | | | | | | |



MEDIUM

Jake Kuzyk has high standards, and we've developed the Medium to match those standards and compliment his approach to the hill. The pinnacle of our freestyle collection comes complete with a cambered profile and Ollie Bar™ to give it loads of pop, Carbon DarkWeb™ for edge-to-edge quickness, two types of fiberglass for power transfer and response, and a durable as hell Sintered 4000 base.



KEY FEATURES

Twin Camber Profile, BAP Core, Triax Glass, Carbon DarkWeb $^{\mathrm{IM}}$, Ollie Bar $^{\mathrm{IM}}$, Sintered 4000 Base, 2x4 Inserts

SHAPE | BASELINE TAL CAMBER 1 2 3 4 5 6 7 8 9 10

| 149 | 117 | 28.6 - 24.4 - 28.6 | 7.7 | 21'' | CENTERED | 110 - 190+ | 50 - 86+ |
|------|-----|--------------------|-----|------|----------|------------|-----------|
| 152 | 119 | 28.9 - 24.5 - 28.9 | 7.8 | 21'' | CENTERED | 120 - 190+ | 55 - 86+ |
| 155 | 122 | 29.2 - 24.7 - 29.2 | 7.9 | 22'' | CENTERED | 130 -200+ | 59 - 91+ |
| 157 | 124 | 29.9 - 24.9 - 29.6 | 8.0 | 22'' | CENTERED | 130 - 210+ | 59 - 95 |
| 159 | 127 | 29.9 - 25.1 - 29.9 | 8.1 | 23'' | CENTERED | 150+ | 68+ |
| 154w | 122 | 30.4 - 25.9 - 30.4 | 7.9 | 22'' | CENTERED | 140 - 230+ | 64 - 104+ |
| 158w | 124 | 30.7 - 26.1 - 30.7 | 8.0 | 22" | CENTERED | 150+ | 68+ |
| 160w | 127 | 31.1 - 26.3 - 31.1 | 8.1 | 23'' | CENTERED | 160+ | 73+ |
| | | | | | | | |

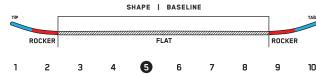
SIZE CM EFF, EDGE CM TIP/WAIST/TAIL MM SIDECUT M STANCE IN SETBACK IN WT RANGE LBS WT RANGE KG

12 | SNOWBOARDS

Twin Rocker Profile, BAP Core, ICG™ 20 Triax Glass with Carbon, Ollie Bar™, Carbon Torque Forks™, Sintered 4000 Base, 2x4 Inserts

CONSTRUCTION





| SIZE CM | EFF. EDGE CM | TIP/WAIST/TAIL MM | SIDECUT M | STANCE IN | SETBACK IN | WT RANGE LBS | WT RANGE KG | |
|---------|--------------|--------------------|-----------|-----------|------------|--------------|-------------|--|
| 148 | 112 | 29.8 - 25.7 - 29.8 | 7.4 | 21" | CENTERED | 110 - 180+ | 50 - 82+ | |
| 152 | 114 | 30.1 - 25.9 - 30.1 | 7.5 | 22" | CENTERED | 120 - 190+ | 54 - 86+ | |
| 156 | 117 | 30.4 - 26.1 - 30.4 | 7.6 | 22" | CENTERED | 120 - 220+ | 54 - 100+ | |
| 160 | 119 | 30.8 - 26.3 - 30.8 | 7.7 | 23" | CENTERED | 130 - 230+ | 59 - 104+ | |

AFTERBLACK

A team favorite in the parks and in the streets, the Afterblack utilizes our Carbon

DarkWeb™ and triax fiberglass to provide quick response and snap, and just a touch of rocker in the tips to create a ride that's equally predictable and pressable. The Sintered 4000 base provides a fast and durable layer of protection between obstacles and the core of the most versatile twin in our line.



KEY FEATURES

Twin Combination Camber Profile, BAP Core, Triax Glass, Carbon DarkWeb™, Sintered 4000 Base, 2x4 Inserts

CONSTRUCTION



| TIP | | | | | | | | | TAIL |
|-----|--------|---|---|---|---|---|---|--------|------|
| | ROCKER | | | | | | | ROCKER | |
| 1 | 2 | 3 | 4 | 5 | 6 | 7 | 8 | 9 | 10 |

| SIZE CM | EFF. EDGE CM | TIP/WAIST/TAIL MM | SIDECUT M | STANCE IN | SETBACK IN | WT RANGE LBS | WT RANGE KG | |
|---------|--------------|--------------------|-----------|-----------|------------|--------------|-------------|--|
| 149 | 112 | 28.9 - 25.0 - 28.9 | 8.0 | 20" | CENTERED | 110 - 180+ | 50 - 82+ | |
| 151 | 115 | 29.2 - 25.1 - 29.2 | 8.1 | 21" | CENTERED | 120 - 190+ | 54 - 86+ | |
| 154 | 117 | 29.5 - 25.2 - 29.5 | 8.1 | 21" | CENTERED | 120 - 190+ | 54 - 86+ | |
| 157 | 119 | 29.8 - 25.4 - 29.8 | 8.2 | 22" | CENTERED | 130 - 200+ | 59 - 91+ | |
| 160 | 122 | 30.1 - 25.7 - 30.1 | 8.2 | 22" | CENTERED | 130 - 220+ | 59 - 100+ | |
| 156W | 119 | 30.5 - 26.1 - 30.5 | 8.1 | 21" | CENTERED | 130 - 220+ | 59 - 100+ | |
| 159W | 121 | 30.9 - 26.3 - 30.9 | 8.2 | 22" | CENTERED | 130 - 230+ | 59 - 104+ | |

WWW

Perhaps the most well known K2 board in the line, the World Wide Weapon is the time tested jib and park stick that takes a licking and keeps on ticking. With a focus on durability, pop, and playfulness, we feature a p-tex top sheet, an ultra-light all aspen core, and a combination camber twin profile perfect for sliding rails and jibbing in your favorite park or the streets.

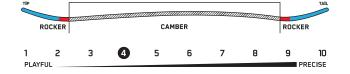


KEY FEATURES

Twin Combination Camber Profile, Aspen Core, Biax Glass, Extruded 2000 Base, 2x4 Inserts

CONSTRUCTION





| SIZE CM | EFF. EDGE CM | TIP/WAIST/TAIL MM | SIDECUT M | STANCE IN | SETBACK IN | WT RANGE LBS | WT RANGE KG |
|---------|--------------|--------------------|-----------|-----------|------------|--------------|-------------|
| 144 | 106 | 28.2 - 24.5 - 28.2 | 7.5 | 19" | CENTERED | 110 - 180+ | 50 - 82+ |
| 148 | 110 | 28.6 - 24.7 - 28.6 | 7.6 | 20'' | CENTERED | 120 - 190+ | 54 - 86+ |
| 152 | 114 | 29.0 - 24.9 - 29.0 | 7.7 | 21" | CENTERED | 120 - 190+ | 54 - 86+ |
| 156 | 118 | 29.4 - 25.1 - 29.4 | 7.8 | 22'' | CENTERED | 130 - 200+ | 59 - 91+ |
| 151w | 113 | 30.1 - 26.0 - 30.1 | 7.7 | 22'' | CENTERED | 120 - 190+ | 54 - 86+ |
| 154w | 116 | 30.4 - 26.2 - 30.4 | 7.8 | 22'' | CENTERED | 130 - 200+ | 59 - 91+ |
| 157w | 119 | 30.7 - 26.4 - 30.7 | 7.9 | 23" | CENTERED | 130 - 200+ | 59 - 91+ |
| | | | | | | | |



The Outline balances freestyle and freeride snowboarding with it's Directional Camber Profile, twin sidecut, and medium flex. We packed this ride full of premium features like our women's specific Rhythm Core™, Honeykomb™ between the feet to reduce weight, Carbon Torque Forks™ in the tip and tail to aid in response and reduce chatter, and tip to tail carbon stringers.

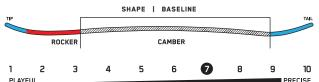


KEY FEATURES

Directional Camber Profile, Rhythm™ Core, ICG™ 10 Biax Glass with Carbon, Honeykomb™, Carbon Torque Forks™, Sintered 4000 Base, 2x4 Inserts

CONSTRUCTION





| SIZE CM | EFF. EDGE CM | TIP/WAIST/TAIL MM | SIDECUT M | STANCE IN | SETBACK IN | WT RANGE LBS | WT RANGE KG | |
|---------|--------------|--------------------|-----------|-----------|------------|--------------|-------------|--|
| 146 | 114 | 28.1 - 24.1 - 28.1 | 7.4 | 19'' | 0.75" | 100 - 170+ | 45 - 77+ | |
| 149 | 117 | 28.2 - 24.2 - 28.2 | 7.5 | 20" | 0.75" | 110 - 180+ | 50 - 82+ | |
| 154 | 119 | 28.5 - 24.5 - 28.5 | 7.9 | 21" | 0.75" | 110 - 190+ | 50 - 86+ | |

WILDHEART

2020 - 2021 | **K2 SNOWBOARDING**

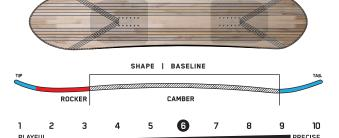
A dream in the deep stuff, and consistently exceeding the expectations on groomers, side hits, and tight lines through the woods. We start with our women's specific Rhythm Core™, wrap it with a biax glass, added Carbon Torque Forks™ to increase response and reduce chatter, and round it out with our Sintered 4000 base to create a durable freeride snowboard that simply excels in a variety of conditions.



KEY FEATURES

Directional Camber Profile, Rhythm™ Core, ICG™ 10 Biax Glass with Carbon, Carbon Torque Forks™, Sintered 4000 Base, 2x4 Inserts

CONSTRUCTION



| SIZE CM | EFF. EDGE CM | TIP/WAIST/TAIL MM | SIDECUT M | STANCE IN | SETBACK IN | WT RANGE LBS | WT RANGE KG |
|---------|--------------|--------------------|-----------|-----------|------------|--------------|-------------|
| 141 | 102 | 29.0 - 25.0 - 28.0 | 6.8 | 19" | 0.75" | 90 - 160+ | 41 - 73+ |
| 146 | 107 | 29.7 - 25.5 - 28.7 | 7 | 20'' | 0.75" | 100 - 170+ | 45 - 77+ |
| 151 | 112 | 30.5 - 26 - 29.5 | 7.2 | 21" | 0.75" | 110 - 190+ | 50 - 86+ |

COLD SHOULDER

The Cold Shoulder is a high-performance all-mountain cruiser with a friendly flex, a little grit, and a LOT of attitude. Packed full of features like our tip to tail ICG™ stringers, a fast Sintered 4000 base, and a combination cambered profile, this board was built to handle anything you put in front of it. Feeling like you need to quit your job and move to your favorite resort town? Us too.

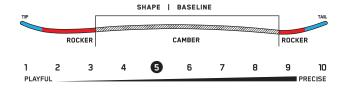


KEY FEATURES

Directional Combination Camber Profile, Rhythm™ Core, ICG™ 10 Biax Glass with Carbon, Sintered 4000 Base, 2x4 Inserts

CONSTRUCTION





| SIZE CM | EFF. EDGE CM | TIP/WAIST/TAIL MM | SIDECUT M | STANCE IN | SETBACK IN | WT RANGE LBS | WT RANGE KG |
|---------|--------------|--------------------|-----------|-----------|------------|--------------|-------------|
| 144 | 104 | 27.7 - 23.6 - 27.4 | 7.8 | 19" | 0.75" | 90 - 160+ | 41 - 73+ |
| 147 | 107 | 28.1 - 23.9 - 27.8 | 7.8 | 19" | 0.75" | 100 - 170+ | 45 - 77+ |
| 150 | 110 | 28.5 - 24.3 - 28.2 | 7.8 | 20'' | 0.75" | 100 - 170+ | 45 - 77+ |
| 153 | 117 | 28 9 - 24 6 - 28 6 | 7.9 | 21" | 0.75" | 120 - 200+ | 54 - 91+ |

DREAMSICLE

2020 - 2021 | **K2 SNOWBOARDING**

Confidence boosting, lively, and predictable - three words we can use to sum up the all-new Dreamsicle. Built around our women's-specific Rhythm™Core, with our ICG™ 10 Carbon Integrated Glass for response and chatter reduction, and a Directional Rocker Profile to help make edge to edge-to-edge transitions a breeze and reduce fatigue when it gets deep out there.



KEY FEATURES

Directional Rocker Profile, Rhythm™ Core, ICG™ 10 Biax Glass with Carbon, Extruded 2000 Base. 2x4 Inserts

CONSTRUCTION




ROCKER FLAT ROCKER

1 2 3 4 5 6 7 8 9 10

| 138 | 108 | 27.5 - 23.7 - 27.5 | 7.1 | 18" | 0.75" | 90 - 160+ | 41 - 73+ |
|-----|-----|--------------------|-----|------|-------|------------|----------|
| 142 | 111 | 27.9 - 23.9 - 27.9 | 7.3 | 19'' | 0.75" | 90 - 160+ | 41 - 73+ |
| 146 | 112 | 28.4 - 24.1 - 28.4 | 7.4 | 19" | 0.75" | 100 - 170+ | 45 - 77+ |
| 149 | 114 | 28.4 - 24.2 - 28.4 | 7.5 | 20" | 0.75" | 100 - 170+ | 45 - 77+ |
| 153 | 122 | 28.9 - 24.5 - 28.9 | 7.8 | 21" | 0.75" | 110 - 190+ | 50 - 86+ |

The First Lite is specifically built to complement and enhance the on-hill experience for new and progressing snowboarders. Designed to instill confidence, the First Lite features a Twin Rocker Profile with a beveled Catch-Free™ Tune, a lightweight Aspen Core, and a stable yet forgiving fiberglass construction that feels right from the moment



KEY FEATURES

Twin Rocker Profile, Aspen Core, Biax Glass, Extruded 2000 Base, Catch-Free™ Tune, 2x4 Inserts

CONSTRUCTION



| | | | 5 | SHAPE | BASELIN | 1E | | | |
|--------|----------|---|---|-------|---------|----|---|--------|-------------|
| TIP | | | | | | | | | TAI |
| ROCKER | | | | | LAT | | | ROCKER | |
| 1 | 2 YEU | 3 | 4 | 5 | 6 | 7 | 8 | 9 | 10 ECISE |

| SIZE CM | M EFF. EDGE CM | TIP/WAIST/TAIL MM | SIDECUT M | STANCE IN | SETBACK IN | WT RANGE LBS | WT RANGE KG | |
|---------|----------------|--------------------|-----------|-----------|------------|--------------|-------------|--|
| 138 | 108 | 27.3 - 23.2 - 27.3 | 7.1 | 18" | CENTERED | 90 - 160+ | 41 - 73+ | |
| 142 | 111 | 27.6 - 23.4 - 27.6 | 7.3 | 19'' | CENTERED | 90 - 160+ | 41 - 73+ | |
| 146 | 116 | 28.0 - 23.6 - 28.0 | 7.5 | 19'' | CENTERED | 100 - 170+ | 45 - 77+ | |
| 150 | 119 | 28.3 - 23.8 - 28.3 | 7.7 | 20" | CENTERED | 100 - 170+ | 45 - 77+ | |
| 154 | 121 | 28.6 - 24.0 - 28.6 | 7.9 | 20" | CENTERED | 110 - 190+ | 50 - 86+ | |



SPELLCASTER

Sorcery? Hell yeah! The Spellcaster was designed with the help of The Alliance™ and packed full of tech to help it live up to their demands. A predictable sidecut, classic freestyle outline, and Combination Camber Profile work in perfect harmony with our Rhythm™Core, Carbon DarkWeb™, and Sintered 4000 Base to complete the package. Don't trust us, trust The Alliance™, the magic is real.



KEY FEATURES

Twin Combination Camber Profile, Rhythm™ Core, Triax Glass, Carbon DarkWeb™, Sintered 4000 Base, 2x4 Inserts

CONSTRUCTION



| | | | SHAPE | BASELII | NE | | | |
|--------|---|---|-------|---------|----|---|-------|--------------|
| ROCKER | | | CAM | | | | ROCKE | R |
| 1 2 | 3 | 4 | 6 | 6 | 7 | 8 | 9 | 10 RECISE |

| SIZE LM | EFF. EDGE CM | TIP/WAIST/TAIL MM | SIDECUI M | STANLEIN | SETBACK IN | WI KANGE LBS | WI KANGE KG | |
|---------|--------------|--------------------|-----------|----------|------------|--------------|-------------|--|
| 140 | 108 | 27.9 - 24.1 - 27.9 | 7.2 | 18" | CENTERED | 90 - 160+ | 41 - 73+ | |
| 144 | 110 | 28.3 - 24.2 - 28.3 | 7.3 | 19" | CENTERED | 90 - 160+ | 41 - 73+ | |
| 147 | 113 | 28.6 - 24.4 - 28.6 | 7.4 | 19" | CENTERED | 100 - 170+ | 45 - 77+ | |
| 149 | 116 | 28.9 - 24.6 - 28.9 | 7.5 | 20" | CENTERED | 100 - 170+ | 45 - 77+ | |
| 152 | 118 | 29.2 - 24.8 - 29.2 | 7.6 | 21" | CENTERED | 110 - 190+ | 50 - 86+ | |

LIME LITE

Pop, press, repeat. We reworked the Lime Lite for the F2O collection to give it a bit more flex and forgiveness, while retaining it's devotion to snowboarding's next generation. We focused on maneuverability, weight, and durability, hand selecting the finest materials to compliment this construction; our women's-specific Rhythm™ core, a true twin shape, and a low-maintenance base.



KEY FEATURES

CONSTRUCTION



| | | TA İ L | | | | | | | | |
|--------|---|---------------|---|---|---|---|---------|--------------|--|--|
| TIP | | | | | | | | | | |
| ROCKER | | CAMBER | | | | | | | | |
| 1 2 | 3 | 4 | 5 | 6 | 7 | 8 | 9 PF | 10 RECISE | | |

| SIZE CM | EFF. EDGE CM | TIP/WAIST/TAIL MM | SIDECUT M | STANCE IN | SETBACK IN | WT RANGE LBS | WT RANGE KG | |
|---------|--------------|--------------------|-----------|-----------|------------|--------------|-------------|--|
| 138 | 109 | 27.2 - 23.6 - 27.2 | 7.2 | 19" | CENTERED | 90 - 160+ | 41 - 73+ | |
| 142 | 112 | 27.5 - 23.8 - 27.5 | 7.3 | 19" | CENTERED | 90 - 160+ | 41 - 73+ | |
| 146 | 114 | 27.8 - 24 - 27.8 | 7.4 | 20" | CENTERED | 100 - 170+ | 45 - 77+ | |
| 149 | 117 | 28.4 - 24.2 - 28.4 | 7.5 | 20" | CENTERED | 100 - 170+ | 45 - 77+ | |
| 153 | 119 | 28.5 - 24.4 - 28.5 | 7.6 | 21" | CENTERED | 110 - 190+ | 50 - 86+ | |

"

ENJOYER'S COLLECTION

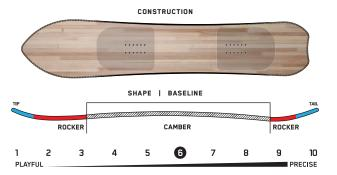
NISEKO PLEASURES

The goal was simple; work with Yo Amagai to build the best possible tool for riding in Niseko - debatably the Holy Gail of terrain and snowfall. We leant on our Simple Pleasures shape, with a torsionally softer flex to compliment the low-angle terrain, an updated camber profile to help turn initiation and glide in powder, a smoothly polished sidewall and a carbon infused base for a drag-free smooth glide.



KEY FEATURES

Directional Combination Camber Profile, Bambooyah™ Core, Biax Glass, Volume Shift™, Carbon Infused 5500 Sintered Base, 2x4 Inserts



| SIZE CM | EFF. EDGE CM | TIP/WAIST/TAIL MM | SIDECUT M | STANCE IN | SETBACK IN | WT RANGE LBS | WT RANGE K |
|---------|--------------|--------------------|-----------|-----------|------------|--------------|------------|
| 151 | 112 | 30.9 - 26.1 - 28.7 | 7.4 | 20" | 0.75" | 110 - 190+ | 50 - 86+ |
| 156 | 117 | 32.1 - 27.1 - 29.9 | 7.7 | 21" | 0.75" | 130 - 230+ | 59 - 104+ |

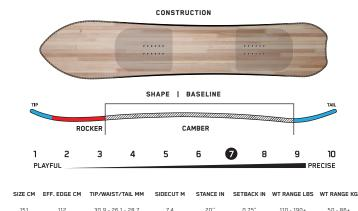
SIMPLE PLEASURES

Wide where it matters and quick on edge, the Simple Pleasures features an exaggerated tip shape and plenty of taper to weave your way through every obstacle on the mountain. Shaped to excel in pow and constructed to take on anything in it's path - THIS is the board for blasting through chunder, trenching carves on corduroy, and entering the white room day-in and day-out.



KEY FEATURES

Directional Camber Profile, Bambooyah™ Core, Biax Glass, Volume Shift™, Sintered 4000 Base, 2x4 Inserts



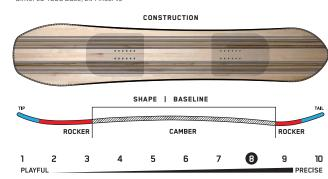
OVERBOARD

Size does matter, and the Overboard only comes in one, big! 165cm in length, and 44mm of taper give this board a maneuverable feel rarely experienced on a board this length. We've packed it with tech, by integrating carbon stringers into fiberglass atop a triblend core, we're able to generate a perfect balance of strength, stiffness, weight, and response to this unique ride.



KEY FEATURES

Directional Combination Camber Profile, BAP Core, ICG™ 20 Triax Glass with Carbon, Sintered 4000 Base, 2x4 Inserts



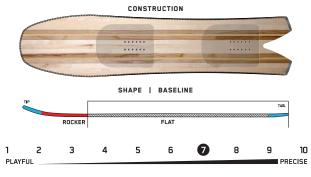
 SIZE CM
 EFF. EDGE CM
 TIP/WAIST/TAIL MM
 SIDECUT M
 STANCE IN
 SETBACK IN
 WT RANGE LBS
 WT RANGE KG

 165
 121.70
 32.9 - 26.7 - 28.5
 8.8
 21"
 0.75"
 140 - 230+
 64 - 104+



KEY FEATURES

Directional Rocker Profile, BAP Core, Biax Glass, Volume Shift™, Sintered 4000 Base, 2x4 Inserts



| SIZE CM | EFF. EDGE CM | TIP/WAIST/TAIL MM | SIDECUT M | STANCE IN | SETBACK IN | WT RANGE LBS | WT RANGE KG |
|---------|--------------|--------------------|-----------|-----------|------------|--------------|-------------|
| 138 | 97 | 31.7 - 27.5 - 29.7 | 7.3 | 19" | CUSTOM | 100 - 180+ | 45 - 82+ |
| 144 | 102 | 33.0 - 28.7 - 31.0 | 7.4 | 21" | CUSTOM | 120 - 220+ | 54 - 100+ |
| 150 | 107 | 33.0 - 28.7 - 31.0 | 7.9 | 23" | CUSTOM | 140 - 230+ | 64 - 104+ |

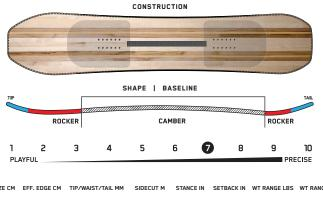
PARTY PLATTER

Designed to be ridden everywhere, everyday. The Party Platter excels on groomed runs by reducing toe and heel drag and really shines in deep and variable snow due to the increased board-to-snow surface area. We used our Ollie Bar™ for added pop and liveliness for side hits and freestyle riding-add it all up and the result is a snowboard you can consider your all-terrain daily driver.



KEY FEATURES

Directional Combination Camber Profile, BAP Core, Biax Glass, Ollie Bar $^{\mathtt{M}}$ Volume Shift $^{\mathtt{M}}$, Sintered 4000 Base, 2x4 Inserts



| SIZE CM | EFF. EDGE CM | TIP/WAIST/TAIL MM | SIDECUT M | STANCE IN | SETBACK IN | WT RANGE LBS | WT RANGE KG | |
|---------|--------------|--------------------|-----------|-----------|------------|--------------|-------------|--|
| 138 | 95 | 28.1 - 24.7 - 27.1 | 7.8 | 19" | CENTERED | 120 - 200+ | 54 - 91+ | |
| 142 | 97 | 28.9 - 25.4 - 28 | 7.8 | 20" | CENTERED | 130 - 230+ | 59 - 104+ | |
| 147 | 101 | 30 - 26.2 - 29 | 7.8 | 21'' | CENTERED | 130 - 230+ | 59 - 104+ | |
| 152 | 104 | 31 - 27 - 30 | 7.8 | 22" | CENTERED | 130 - 230+ | 59 - 104+ | |
| 157 | 108 | 32 - 27.9 - 31 | 7.8 | 22" | CENTERED | 130 - 230+ | 59 - 104+ | |



MARAUDER

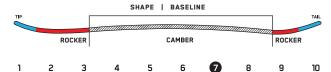
Splitboarding is truly a unique experience and a whole different way to interact with the environment that snowboarders call home. The Marauder is purpose built to get you into the backcountry utilizing our BAP core, tip-to-tail integrated carbon stringers, and a fully cambered profile that's complemented by early rise rocker in the tip and



Directional Combination Camber Profile, BAP Core, ICG™ 10 Biax Glass with Carbon, Sintered 4000 Base, Splitrack™ Inserts, Package Complete with Board, Skins, Risers, Hardware, and Mounting Pucks







| 147 | 108 | 28 - 23.8 - 27.6 | 7.7 | 20" | 0.75" | 90 - 160+ | 41 - 73+ |
|------|-----|--------------------|-----|------|-------|------------|-----------|
| 151 | 111 | 28.6 - 24.2 - 28.2 | 7.7 | 21" | 0.75" | 120 - 190+ | 54 - 86+ |
| 156 | 115 | 29.5 - 24.8 - 29.1 | 7.7 | 22'' | 0.75" | 120 - 190+ | 54 - 86+ |
| 159 | 117 | 29.8 - 25 - 29.4 | 7.7 | 22" | 0.75" | 130 - 210+ | 59 - 95+ |
| 162 | 119 | 30.2 - 25.2 - 29.8 | 7.7 | 23'' | 0.75" | 130 - 210+ | 59 - 95+ |
| 158w | 116 | 30.4 - 25.6 - 30 | 7.7 | 22'' | 0.75" | 130 - 200+ | 59 - 91+ |
| 163w | 120 | 31.4 - 26.4 - 31 | 7.7 | 23'' | 0.75" | 130 - 210+ | 59 - 95+ |
| 166w | 122 | 32.1 - 26.9 - 31.7 | 7.7 | 23'' | 0.75" | 140 - 230+ | 64 - 104+ |

Directional Rocker Profile, BAP Core, Biax Glass, Volume Shift™, Sintered 4000 Base, Splitrack™ Inserts, Package Complete with Board, Skins, Risers, Hardware, and Mounting Pucks



2 3 4 5 6

FAR OUT

Built with backcountry durability, crowd avoidance, and all-day comfort in mind, the Far Out comes outfitted with our lightweight Aluminum Splitboard-Specific Chassis, a quick and easy Pinless Speed-Rail Mounting System, and Tool-less Forward Lean Adjustments with Touring Mode to ensure things are as effortless as possible when out past the gates.





KEY FEATURES

Aluminum K2 Splitboard-Specific Chassis, Pinless Speed-Rail Mounting System, Forward Lean Adjustmentwith Touring Mode, Sender™ Anklestrap, Perfect-Fit™ 2.0 Toe Strap, One-Tool

| 1 | 2 | 3 | 4 | 5 | 6 | 7 | 8 | 9 | 10 |
|---------|---|---|---|---|---|---|---|---|--------|
| PLAYFUL | | | | | | | | P | RECISE |

S (4-7.5), M (8-10.5), L (11+)

SWIFT STICK

The Swift Stick is a no-nonsense splitboard pole that fits in your pack. The Swift Stick is a collapsable 4-segment pole that packs down to 13" long, making it the smallest volume splitboard pole on the market. This four-season pole also ships with a tip cap, so you can scope next winter's line, all summer long.



KEY FEATURES

Collapsable 7075 Aluminum Shaft, No-Slip EVA Handle™ Feature Bold™ - Feature Description Sabon Regular, SpeedLink Locking Mechanism

REPLACEMENT SKINS

Trim to fit and toss 'em on your split, The K2 Backside Skins feature the innovative, minimalist design of the Z-Clip system to ensure a strong hold, reduce weight, and make transitions faster than ever.



 $\hbox{Z-Clip Attachment, Offset Skin Cutter, Tip Hooks, Tail Clasps}\\$



LIEN AT

Whether you're laying down a hard carve, deep in the fluffy stuff, or high above it all, the K2 Lien AT is meant to handle anything you throw at it. Built for the aggressive, all-terrain rider, the Lien AT features a responsive AT Opti Highback, tool-less adjustability, and our customizable Tripod Chassis with LockOut Block to give you top-tier board feel, stability and power transfer.





KEY FEATURES

Tunable TriPod™ Chassis with LockOut Block3°, Canted Footbed, AT Opti™ Highback, Sender™ Ankle Strap, Perfect Fit™ 2.0 Toe Strap, 100% Tool-Less Adjustment

1 2 3 4 5 6 **7** 8 9 10

M (5-9), L (8-12), XL (11-15)

FORMULA

Go anywhere, do anything, the K2 Formula is a jack-of-all-trades binding built to withstand it all. A perennial team favorite, the Formula features our bulletproof and lightweight ProFusion™ Chassis, a comfortable 3 degree canted footbed, and 100% Tool-Less adjustability for on-the-go maintenance for maximum on-hill performance.





KEY FEATURES

GF ProFusion™ Chassis, 3° Canted Footbed, AT Nylon Highback, Custom Caddi™ Ankle Strap with Neoprene, Perfect Fit™2.0 Toe Strap, 100% Tool-Less Adjustment

2 3 4 5 **6** 7 8 9 10

M (5-9), L (8-12), XL (11-15)

26 | BINDINGS

6 7 8 9 10

M (5-9), L (8-12), XL (11-15)

INDY

All-around performance at a price that won't break the bank, the versatile K2 Indy is primed to take your riding to the next level. The Indy comes jam-packed full of features including our durable ProFusion™ Chassis, a lightweight AT Nylon Highback and 100% Tool-Less adjustability for on-the-go maintenance and ultimate on-hill freedom.





KEY FEATURES

PC ProFusion™Chassis, 3° Canted Footbed, AT Nylon Highback, Custom Caddi™ Ankle Strap, Perfect Fit™ Toe Strap, 100% Tool-Less Adjustment

M (5-9), L (8-12), XL (11-15)

SONIC

A binding that exudes fun and functionality, the K2 Sonic is the preferred tool for the rider looking to polish their skills. With our lightweight, yet durable, ProFusion™ Chassis, our cushy P.I. Ankle Strap, and 100% Tool-less adjustability, the Sonic was engineered to be the ultimate tool for on-hill progression.






KEY FEATURES

PC ProFusion™ Chassis, 3° Canted Footbed AT PC Highback, P.I. Ankle Strap, Perfect Fit™ Toe Strap, 100% Tool-Less Adjustment

4 5 6 7 8 9 10

M (5-9), L (8-12), XL (11-15)



28 | MEN'S BINDINGS

29 | BINDINGS

Stable, durable, and luxurious; the K2 Hue binding is the ultimate, high-performance women's binding that seeks to accompany you on your most aggressive days.

Featuring our customizable TriPod™ Chassis with our innovative LockOut Block for additional stability, the Hue is a shade above the rest when it comes to how a premier women's binding should be.





KEY FEATURES

Tunable TriPod M Chassis with LockOut Block, 3° Canted Footbed, AT Nylon Highback, 3D Ankle Strap with Neoprene, Perfect Fit M 2.0 Toe Strap, 100% Tool-Less Adjustment

1 2 3 4 5 **6** 7 8 9 10

M (6-10)

MERIDIAN

Meridian is the name, versatility is it's game. Lightweight, comfortable, and durable, the K2 Meridian binding is a Team-favorite overflowing with some of our most reliable and advanced features. With our customizable TriPod™ Chassis to give you unparalleled board flex without sacrificing power transfer, the Meridian is ready to take on any damn thing that you can throw at it.





KEY FEATURES

TriPod™ Chassis, 3° Canted Footbed, StraightUp Tweakback™ Highback, Bender™ Ankle Strap, Perfect Fit™2.0 Toe Strap, 100% Tool-Less Adjustment

1 2 3 4 **5** 6 7 8 9 10 PLAYFUL PRECISE

M (6-10)

BEDFORD

An all-around performer that is perfect for your all-mountain adventure; The K2 Bedford is a mid-flexing binding chock full of features to keep you comfortable all-day long. With our durable A-Line™ Chassis, 3 degree canted footbeds, and our cushy Caddi™ Ankle Strap, the Bedford is prepared for any run, any condition, at any time.





KEY FEATURES

A-Line™ Chassis, 3° Canted Footbed, AT Polycarbonate Highback, Custom Caddi™ Ankle Strap, Perfect Fit™ Toe Strap, 100% Tool-Less Adjustment

1 2 3 **4** 5 6 7 8 9 10 PLAYFUL PRECISE

S (3-6), M (6-9), L (9-12)

CASSETTE

Engineered for progression, the K2 Cassette Binding gives riders the perfect blend of comfort and control. With our durable A-Line™ Chassis, 100% Tool-Less adjustability, and our time-tested Performance Tweakback™ Highback, the Cassette is forgiving, plush, and primed to explore every part of the mountain.





KEY FEATURES

A-Line™ Chassis, 3° Canted Footbed, Performance Tweakback™, P.I. Ankle Strap, Perfect Fit™ Toe Strap, 100% Tool-Less Adjustment

1 2 **3** 4 5 6 7 8 9 1

S (3-6), M (6-9), L (9-12)

30 | WOMEN'S BINDINGS

CONVENIENCE BINDINGS

CINCH TS MEN'S

Our most responsive convenience binding, the Cinch TS is ready for whatever the mountain can throw at you. Engineered with an emphasis on all-mountain versatility, the Cinch TS incorporates our patented Tripod Chassis for improved board flex and unparalleled response. Waste no time on top, get to the bottom before everyone else.



KEY FEATURES

Cinch™ Technology, TriPod™ Chassis, 3° Canted Footbed, AT Nylon Highback, Bender™ Ankle Strap, Perfect Fit™ Toe Strap

| 1 | 2 | 3 | 4 | 5 | 6 | 7 | 8 | 9 | |
|------|------|---|---|---|---|---|---|---|-------|
| PLAY | 'FUL | | | | | | | P | RECIS |

M (5-9), L (8-12), XL (11-15)



CINCH TC MEN'S

The Cinch TC is a mid-flexing, convenience binding packed full with some of our most tested and proven features. With a focus on comfort and ease of use, the Cinch TC comes equipped with tool-less adjustability, canted footbeds, and our bulletproof GF Profusion Chassis that still remains as the pinnacle of function and durability.



KEY FEATURES

Cinch™ Technology, GF ProFusion™ Chassis 3° Canted Footbed, AT Nylon Highback, Custom Caddi™ Ankle Strap, Perfect Fit™ Toe Strap

1 2 3 4 5 **6** 7 8 9 10

M (5-9), L (8-12), XL (11-15)



CINCH TRYST WOMEN'S

Slip on the K2 Tryst and you'll be riding high in luxury. With the ultimate duo of our patented Cinch Technology and our customizable TriPod™ Chassis to you give you increased natural flex and mobility, the Tryst is the epitome of convenience, comfort, and ease-of-use.



KEY FEATURES

Cinch™ Technology, TriPod™ Chassis, 3° Canted Footbed, AT PolyCarbonate Highback, Bender™ Ankle Strap, Perfect Fit™ Toe Strap


1 2 3 4 5 **6** 7 8 9 10

M (6-10), L (9+)



32 | BINDINGS

MEN'S BO



TARO TAMAI SNOWSURFER

The K2 Taro Tamai Snowsurfer is here to break all the stereotypes for how a softer flexing snowboard boot should be built. With premium materials, a rugged Vibram® RollSole™, and a removable 3-Point Harness to micromanage your fit, the Taro Tamai Snowsurfer exudes a fun, playful, and surfy vibe all in a sophisticated, premium package.





ΤΔΝ

KEY FEATURES

H4 Coiler Boa® Fit System, TX3 Boa® Rope Lacing, Removable 3-Point Harness, Liner Lacing, Rubber Reinforced Flex Zone Upper with HDR Premium Synthetics, Intuition® Pro Foam 3D Liner with SpaceHeater™, 3D Dual Density Footbed, Vibram® RollSole with Harshmellow™, S'Café™ Coffee Mesh

1 2 3 **4** 5 6 7 8 9 10 PLAYFUL PRECISE

6-12 (½ Sizes 7, 8, 9, 10, 11)

ASPECT

Responsive, beyond rugged, and full of our most premium features, the K2 Aspect is a technical boot with high aspirations. With a heat-radiating, snowcamp-ready, Intuition® Spaceheater™ liner, Boa® Conda™ heel retention system, and a cramp-on compatible Vibram® Mountaineer outsole, the Aspect is ready for the most demanding of missions.





BLACK

KEY FEATURES

Traditional Lacing, Full Grain Leather Upper with Endo™ 2.0, Intuition® Pro Foam 3D Liner with SpaceHeater™, Liner-Lite Snow Camp Ready Coating, Boa® Conda™ Liner Lacing, 3D Dual Density Footbed, Vibram® Mountaineer Outsole

1 2 3 4 5 6 7 8 **9** 1

5-13 (1/2 sizes 5,6,7,8,9,10,11)

34 | MEN'S BOOTS

Engineered for the most aggressive days, the K2 Thraxis Boot is our most responsive and customizable boot in the line. Complete with a premium line of features like the heat radiating Intuition® SpaceHeater™ liner, a Rubber Reinforced Upper, and three Boa® driven adjustments to ensure a precise fit, the Thraxis is a force to be reckoned with inbounds as well as out past the gates.





KEY FEATURES

H4 Coiler Boa Fit System, Rubber Reinforced Flex Zone Upper with Endo™ 2.0, Intuition® Pro Foam, 3D Liner with SpaceHeater™, Boa® Conda™ Liner Lacing, 3D Dual Density Footbed, Vibram® V4

1 2 3 4 5 6 7 8 9 10

4-13 (1/2 Sizes 4, 5, 6, 7, 8, 9, 10, 11)

HOLGATE

The K2 Holgate is a bulletproof, stiffer-flexing boot that pushes the boundaries just as hard as you do. Featuring a Rubber Reinforced Upper with an Articulating Cuff, an Intuition® SpaceHeater™ Liner, and our Boa® Conda™ heel retention system for premium comfort and positioning, the Holgate has all the tools to keep you charging





KEY FEATURES

H4 Coiler Boa Fit System, Rubber Reinforced Articulating Cuff Upper with Endo™ 2.0, Intuition® Pro Foam 3D Liner with SpaceHeater™, Boa® Conda™ Liner Lacing, 3D Dual Density Footbed, Vibram® V4 Outsole with Harshmellow™

| 1 | 2 | 3 | 4 | 5 | 6 | 7 | 8 | 9 | 10 |
|------|-----|---|---|---|---|---|---|---|--------|
| PLAY | FUL | | | | | | | P | RECISE |

6-13 (1/2 Sizes 6, 7, 8, 9, 10, 11)

RENIN

The K2 Renin is on the softer side of a mid-flexing boot featuring some of our most dependable and technical features. Outfitted with Boa® Mobility Conda $^{\!\!\mathsf{M}}\!$, an Intuition® Pro Foam 3D Liner, and a Vibram® RollSole™ for increased lateral mobility, the Renin is ready to tweak, ready to slash, and ready keep you juicing all





KEY FEATURES

H4 Coiler Boa Fit System, TX3 Boa® Rope Lacing, Rubber Reinforced Flex Zone Upper with HDR Premium Synthetics, Intuition® Pro Foam 3D Liner, Boa® Mobility Conda™ Liner Lacing, 3D Dual Density Footbed, Vibram® RollSole Outsole with Harshmellow ™

| 1 | 2 | 3 | 4 | 5 | 6 | 7 | 8 | 9 | 10 |
|------|---|---|---|---|---|---|---|---|--------|
| PLAY | | | | | | | | P | RECISE |

7-13 (½ Sizes 8, 9, 10, 11)

ENDER

Get laced up in something special. The K2 Ender is an all-mountain freestyle boot for the demanding rider that needs something durable for the long haul. With our Vibram® V4 Outsole with Harshmellow™ damping, Intuition® Pro Foam 3D Liner, and our patented Boa® Mobility Conda™ for unrivaled fit and heel hold, the Ender is ready to to have your back through it all.





KEY FEATURES

Traditional Lacing, Rubber Reinforced Articulating Cuff Upper with Endo™ 2.0, Boa® Mobility Conda™ Liner Lacing, Intuition® Pro Foam 3D Liner, 3D Dual Density Footbed, Vibram® V4 Outsole

| 1 | 2 | 3 | 4 | 5 | 6 | 7 | 8 | 9 | 10 |
|------|-----|---|---|---|---|---|---|---|--------|
| PLAY | FUL | | | | | | | P | RECISE |

7-13 (½ Sizes 8, 9, 10, 11)

36 | MEN'S BOOTS 37 | MEN'S BOOTS

MAYSIS & MAYSIS WIDE

The number one selling boot in the world got a facelift. The exterior features an all-new pattern, and a new premium rubber outsole exclusive to K2. Inside, pair a heat-moldable Intuition® Control Foam Liner with our Boa® Conda heel retention system for an unrivaled fit that's incredibly comfortable.





KEY FEATURES

H4 Boa Fit System, Rubber Reinforced Articulating Cuff Upper with Endo™ 2.0, Intuition® Control Foam 3D Liner, Boa® Conda™ Liner Lacing, 3D Formed EVA Footbed, This Grips! Premium Rubber Outsole with Harshmellow™

1 2 3 4 5 6 **7** 8 9 10 PLAYFUL PRECISE

Black: 5-15 (½ Sizes 5, 6, 7, 8, 9, 10, 11) Grey: 7-13 (½ Sizes 8, 9, 10, 11) Olive: 7-13 (½ Sizes 8, 9, 10, 11) Realtree®: 7-13 (½ Sizes 8, 9, 10, 11) Maysis Wide: 6-13 (½ Sizes 8, 9, 10, 11)

BOUNDARY

Push your boarding to new levels with the K2 Boundary boot. A mid-flexing boot complete with dependable features like a cozy Intuition® Control Foam 3D Liner, 3-Point Harness for support and heel retention, and a H4/M3 Zonal Boa Fit System to micromanage your fit, the Boundary has everything you need to keep you exploring all season long.





KEY FEATURES

H4/M3 Focus Boa Fit System, Articulating Cuff Upper with HDR Premium Synthetics, Intuition® Control Foam 3D Liner, 3-Point Harness Liner Lacing, 3D Formed EVA Footbed, This Grips! Premium Rubber Outsole with Harshmellow™

1 2 3 4 5 **6** 7 8 9 10 PLAYFUL PRECISE

Black: 7-13 (½ Sizes 8, 9, 10, 11) Brown: 7-13 (½ Sizes 8, 9, 10, 11) Party: 7-13 (½ Sizes 8, 9, 10, 11)

LEWISTON

The K2 Lewiston boot features an array of different materials to create a recipe for an incredibly lightweight, mid-flexing, and responsive boot that fits just right. Rubber for performance, phylon for weight reduction, the Lewiston is one of our newest silhouettes and is outfitted with our RollSole™ Outsole for increased lateral mobility and maximum range of motion.





KEY FEATURES

H4 Boa Fit System, Articulating Cuff Upper, Intuition® Control Foam 3D Liner, 3-Point Harness Liner Lacing, 3D Formed EVA Footbed, RollSole™ Outsole

1 2 3 4 **5** 6 7 8 9 10 PLAYFUL PRECISE

Grey: 6-15 (½ Sizes 8, 9, 10, 11) White: 7-13 (½ Sizes 8, 9, 10, 11)

DARKO

A freestyle staple for over a decade, the K2 Darko is a comfort classic designed to keep you lapping the park all day long. With an Articulating Cuff, an Intuition® Control Foam 3D Liner, and our renowned RollSole™ Outsole for increased mobility and unparalleled tweakability, the Darko continues to be the ultimate weapon for the park and beyond.





KEY FEATURES

Traditional Lacing, Articulating Cuff Upper, Intuition® Comfort Foam 3D Liner, Boa® Mobility Conda™ Liner Lacing, Die-Cut EVA Footbed, RollSole™ Outsole

1 2 3 4 **5** 6 7 8 9 1

Black: 6-13 (½ Sizes 7, 8, 9, 10, 11) Grey: 7-13 (½ Sizes 7, 8, 9, 10, 11) Burgundy: 7-13 (½ Sizes 7, 8, 9, 10, 11

38 | MEN'S BOOTS

RAIDER

With unrivaled out of the box fit, a smooth flex, and durable features, the K2 Raider has all of the components that make a hit with progressing snowboarders year-after-year. Complete with the time-tested Intuition® Comfort Foam 3D Liner, Fast-In Harness, and an easy-to-use Boa® H4 Coiler Fit System, the Raider is equipped for comfort, fun, and progression.





KEY FEATURES

H4 Boa® Fit System, Flex Zone Upper, Intuition® Comfort Foam 3D Liner, Fast-In Liner Lacing System, Die-Cut EVA Footbed, Rubber Light Outsole with Harshmellow™

1 2 3 **4** 5 6 7 8 9 10 PLAYFUL PRECISE

Black: 6-15 (½ Sizes 8, 9, 10 ,11) Grey: 7-13 (½ Sizes 8, 9, 10, 11)

ROSKO

A new offering in the K2 boot collection built to deliver premium performance without breaking the bank. The Rosko features unrivaled fit thanks to a heat-moldable Intuition® Comfort Foam Liner, an H4 Boa® Coiler Fit System to easily lock in that perfect fit, and a lightweight PhyLight™ Outsole used to absorb bumps and keep those legs feeling fresh.





KEY FEATURES

H4 Boa® Fit System, Articulating Cuff Upper, Intuition® Comfort Foam 3D Liner, Fast-In Liner, Lacing System Die-Cut EVA Footbed, PhyLight™ Outsole

1 2 3 **4** 5 6 7 8 9 10 PLAYFUL PRECISE

6-15 (½ Sizes 8, 9, 10, 11)

ROSKO LACE

Inspired by freestyle snowboarding and built not to break the bank, the Rosko Lace features a heat-moldable Intuition® Comfort Foam Liner for incredible out of the box fit, an Articulating Cuff to decrease shell distortion on the approach, and a lightweight PhyLight™ outsole to absorb every bump - allowing those legs to last all day and all night.





KEY FEATURES

Traditional Lacing, Articulating Cuff Upper, Intuition® Comfort Foam 3D Liner, Fast-In Liner Lacing System, Die-Cut EVA Footbed, PhyLight™ Outsole

1 2 3 **4** 5 6 7 8 9 10

Black 6-15 (½ Sizes 8, 9, 10, 11) Blue 6-13 (½ Sizes 8, 9, 10, 11)

MARKET

The K2 Market Boot was engineered for all-day comfort and on-hill progression at a price that won't break the bank. With posture correcting Die Cut EVA Footbeds, a Comfort Foam EVA Liner that keeps you warm, and a proven, easy-to-use BOA® Fit System, the Market is a no-nonsense, straightforward boot that is built to last.





KEY FEATURES

M1 Boa® Fit System, Flex Zone Upper, Comfort Foam EVA Liner, Fast-In Liner Lacing System, Die-Cut EVA Footbed, Low-Pro Outsole

1 2 **3** 4 5 6 7 8 9 10 PLAYFUL

6-14 (½ Sizes 8, 9, 10 ,11)

40 | MEN'S BOOTS



TARO TAMAI SNOWSURFER

The Women's TT Snowsurfer Boot exudes a fun, surfy vibe in a premium package.

Complete with a rugged Vibram® RollSole™ for maximum range of motion, an
Intuition® SpaceHeater™ Liner to keep your toes toasty, and a removable 3-Point
Harness for ultimate fit precision, The TT Snowsurfer is a technical, soft-flexing boot
ready to push your carving to the next level.





CHERRY BLOSSOM

KEY FEATURES

H4 Focus Boa® Fit System, TX3 Boa® Rope Lace, Removable 3-Point Harness Liner Lacing, Rubber Reinforced Flex Zone Upper with HDR Premium Synthetics, Intuition® Pro Foam, 3D Liner with SpaceHeater™, 3D Dual Density Footbed, Vibram® RollSole with Harshmellow™

| 1 | 2 | 3 | 4 | 5 | 6 | 7 | 8 | 9 | 10 |
|--------|---|---|---|---|---|---|---|---|--------|
| PLAYFU | L | | | | | | | P | RECISE |

5-8 (½ Sizes 6, 7, 8)

ESTATE

Blending luxury and technology, the K2 Estate is a mid-flexing boot with an unmatched fit. Featuring our Boa® Mobility Conda™ for maximum heel hold, an Intuition® SpaceHeater™ Liner to keep your feet warm, and a Vibram® RollSole™ with Harshmellow™ to give riders increased mobility and vibration dampening, the Estate features top-of-the-line components all in an approachable package.





KEY FEATURES

H4 Focus Boa® Fit System, TX3 Boa® Rope Lace, Rubber Reinforced Flex Zone Upper with HDR Premium Synthetics, Intuition® Pro Foam 3D Liner, Boa® Mobility Conda™ Liner Lacing, 3D Dual Density Footbed, Vibram® RollSole Outsole with Harshmellow ™

| 1 | 2 | 3 | 4 | 5 | 6 | 7 | 8 | 9 | 10 |
|-----|-------|---|---|---|---|---|---|---|--------|
| PLΔ | /FIII | | | | | | | P | RECISE |

5-10 (½ Sizes 5, 6, 7, 8)

CONTOUR

The most supportive boot in our women's line and packed with a ton of tech, there is a reason why the K2 Contour is an Alliance™ favorite. With an Intuition® Control Foam 3D Liner for supreme comfort, a Boa® Mobility Conda™ for maximum fit precision, and an all new premium rubber outsole, you get a next-level boot prepared to conquer the steepest and deepest.





KEY FEATURES

H4 Boa® Fit System, Flex Zone Upper, Intuition® Control Foam 3D Liner, Boa® Mobility Conda™, 3D Formed EVA Footbed, This Grips! Premium Rubber Outsole with Harshmellow™

| 1 | 2 | 3 | 4 | 5 | 6 | 7 | 8 | 9 | 10 |
|------|-----|---|---|---|---|---|---|---|--------|
| PLAY | FUL | | | | | | | P | RECISE |

Black: 5-11 (½ Sizes 5, 6, 7, 8, 9) Grey: 5-10 (½ Sizes 5, 6, 7, 8, 9)

42 | WOMEN'S BOOTS

HAVEN

KINSLEY

The K2 Kinsley should be on your radar. With strong attention to detail thanks to a unique H4/M3 Zonal Boa® Fit System, a 3-Point Harness that makes for support and heel retention, and an Intuition® Control Foam 3D Liner that is comfortable working in any environment, the Kinsley loves working with people and its only weakness is maybe that it cares about fit too much.





KEY FEATURES

H4/M3 Focus Boa® Fit System, Articulating Cuff Upper with HDR Premium Synthetics, Intuition® Control Foam 3D Liner, 3-Point Harness Liner Lacing, 3D Formed EVA Footbed, This Grips! Premi-

1 2 3 4 5 6 7 8 9 10

Black: 5-11 (1/2 Sizes 5, 6, 7, 8, 9) White: 5-10 (1/2 Sizes 5, 6, 7, 8, 9) Light Blue: 5-10 (1/2 Sizes 5, 6, 7, 8, 9)

SAPERA

Engineered to be resilient, comfortable and technical, the Sapera is a lightweight, $\label{eq:mid-flexing} \ \text{boot that's outfitted with all of the features you know and love.} \ A \ \text{Roll-}$ Sole™ Outsole for extra mobility, an articulating cuff for uninterrupted fit, and a heat-moldable Intuition ${\rm \rlap R}$ Control Foam 3D Liner to keep you cozy and dry.





KEY FEATURES

H4 Boa® Fit System, Articulating Cuff Upper, Intuition® Control Foam 3D Liner, 3-Point Harness Liner Lacing, 3D Formed EVA Footbed, RollSole™ Outsole

3 4 5 6 7 8 9 10

Black: 5-11 (1/2 Sizes 5, 6, 7, 8, 9) Party: 5-10 (½ Sizes 5, 6, 7, 8, 9)



A new offering in the K2 snowboarding boot collection. The Cosmo pulls it's feature

set and approach directly from the heart of snowboard culture. Boa® Mobility

RollSole™ Outsole all work together to make the Cosmo the perfect tool to keep

Conda™ heel retention, an Intuition® Control Foam 3D liner, and lightweight

your progression moving in the park and in the streets.



COSMO

KEY FEATURES

Traditional Lacing, Articulating Cuff Upper, Intuition® Comfort Foam 3D Liner, Boa® Mobility Conda™, Die-Cut EVA Footbed, RollSole™ Outsole

4 5 6 7 8 9 10

Black: 5-11 (1/2 Sizes 5, 6, 7, 8, 9)





KEY FEATURES

H4 Boa® Fit System, Flex Zone Upper, Intuition® Comfort Foam 3D Liner, Fast-In Liner Lacing System, Die-Cut EVA Footbed, Rubber Light Outsole with Harshmellow™

3 4 5 6 7 8 9 10

Black: 5-11 (1/2 Sizes 5, 6, 7, 8, 9) Brown: 5-10 (1/2 Sizes 5, 6, 7, 8, 9) Mint: 5-10 (1/2 Sizes 5, 6, 7, 8, 9)

44 | WOMEN'S BOOTS 45 | WOMEN'S BOOTS



KEY FEATURES

H4 Coiler Boa® Fit System, Articulating Cuff Upper, Intuition® Comfort Foam 3D Liner, Fast-In Liner Lacing System, Die-Cut EVA Footbed, PhyLight™ Outsole

4 5 6 7 8 9 10

5-10 (1/2 Sizes 5, 6, 7, 8, 9)

BELIEF

Engineered for all-day comfort and on-hill progression, the Belief is a smooth flexing boot that is truly built to last. A heat moldable Comfort Foam EVA Liner combined $\,$ with a Die Cut EVA Footbed keeps your feet warm and instantly comfortable, while a time-tested and easy-to-use M1 Boa® Fit System keeps things fast and effortless to customize your fit.





KEY FEATURES

M1 Boa® Fit System, Flex Zone Upper, Comfort Foam EVA Liner, Fast-In Liner Lacing System, Die-Cut EVA Footbed, Low-Pro Outsole

| 1 | 2 | 3 | 4 | 5 | 6 | 7 | 8 | 9 | 10 |
|------|-----|---|---|---|---|---|---|---|--------|
| PLAY | -UL | | | | | | | P | RECISE |

5-10 (1/2 Sizes 6, 7, 8)

CLICKER™ BINDING

Tried and true - hands down, the Clicker™ system is the most time-tested step-in system on the market. Built using a burly 7075-T6 Aluminum Chassis, the Clicker™ system provides quick edge to edge response, natural lateral mobility, ease of use, and unrivaled dependability.

KEY FEATURES

7075-T6 Aluminum CLicker™ Chassis, 3° Canted Seamless EVA Footbed, Clicker™ Universal Mini Disc

1 2 3 4 5 6 7 8 9 10



CLICKER™ COMPASS

Beat your friends to those untouched pockets with the fast, convenient, Clicker™ system. The Compass boot is packed with the best of tech, featuring our Endo™ construction, a Boa® Conda™ heel rentention system, and a comfortable, heat-moldable Intuition® Control Foam liner. *Only compatable with Clicker™ binding.



KEY FEATURES

H4 Coiler Boa® Fit System, Flexzone Upper with HDR Premium Synthetics, Endo™ 2.0, Intuition® Control Foam 3D Liner, Boa® Conda™ Liner Lacing, 3D Dual Density Footbed, Clicker™ Light Outsole

1 2 3 4 5 6 7 8 9 10

5-13 (1/2 sizes 5, 6, 7, 8, 9, 10, 11)



46 | WOMEN'S BOOTS 47 | CLICKER Just because this board is shorter than the big guy's doesn't mean we have to skimp on the tech. With its time-tested Twin Rocker Profile and durable Aspen core, the Vandal is forgiving, playful, and finely tuned for progression. A long time favorite of the groms, this board is the perfect companion to accompany the little guy on his journey to the next level.



EY FEATURES

Twin Rocker Profile, Aspen Core, Biax Glass, Extruded 2000 Base, Catch-Free™ Tune, 4x4 Inserts

CONSTRUCTION



| | | | | SHAPE | BASELII | NE | | | |
|-----|--------|---|---|-------|---------|----|---|--------|------|
| TIP | | | | | | | | | TAIL |
| | ROCKER | | | F | LAT | | | ROCKER | |
| 1 | a | 3 | 4 | 5 | 6 | 7 | 8 | 9 | 10 |

| SIZE CM | EFF. EDGE CM | TIP/WAIST/TAIL MM | SIDECUT M | STANCE IN | SETBACK IN | WT RANGE LBS | WT RANGE KG |
|---------|--------------|--------------------|-----------|-----------|------------|--------------|-------------|
| 132 | 102 | 27.1 - 23.1 - 27.1 | 6.2 | 17'' | CENTERED | <120 | <54 |
| 137 | 107 | 27.5 - 23.4 - 27.5 | 6.6 | 18" | CENTERED | <130 | <59 |
| 142 | 112 | 28.0 - 23.7 - 28.0 | 7.0 | 19" | CENTERED | <130 | <59 |
| 145w | 114 | 29.1 - 24.7 - 29.1 | 7.2 | 20" | CENTERED | <150 | <68 |
| 148w | 117 | 29.4 - 25.0 - 29.4 | 7.4 | 20" | CENTERED | <160 | <73 |

VANDAL

Built to be forgiving without sacrificing performance, the K2 Vandal binding is the perfect mate of the Vandal board and boot. Complete with our ProFusion™ chassis, 100% tool-less adjustments and our Tweakback™ highback, this binding is ready to rip, ready to take a beating, and ready for fun.



KEY FEATURES

ProFusion™ Chassis, Groms Tweakback™, Tool-Less Bender™ Ankle Strap, Perfect Fit™ Toe Strap, 100% Tool-Less Adjustment

| 1 | 8 | 3 | 4 | 5 | 6 | 7 | 8 | 9 | 10 |
|------|------|---|---|---|---|---|---|----|--------|
| PLAY | /FUL | | | | | | | PI | RECISE |

XS (11c-1), S (2-5)

VANDAL

Comfortable, convenient, and full of next level features, the K2 Vandal boot ensures that the groms get the most of out of their snowboard boots. With features including an easy-to-use Youth Boa® Fit System and our adjustable Grows-A-Long shims to adapt to the never-ending growth of young snowboarders, the Vandal boot was engineered with the grom's (and parent's) best interest in mind.




KEY FEATURES

Youth Boa® Fit System, Articulating Cuff Upper, Comfort Foam EVA Liner, Die-Cut EVA & Grows-A-Long Shims, Low Pro Outsole

| 1 | 2 | 3 | 4 | 5 | 6 | 7 | 8 | 9 | 10 |
|------|-----|---|---|---|---|---|---|---|--------|
| PLAY | FUL | | | | | | | P | RECISE |

KANDI

A ride that is so sweet under your feet; the K2 Kandi is playful, forgiving and engineered for progression. With our time-tested Twin Rocker profile, durable Aspen core, and predictable sidecut, the K2 Kandi is the perfect solution for the girl grom looking to satisfy her shred craving.



KEY FEATURES

Twin Rocker Profile, Aspen Core, Biax Glass, Extruded 2000 Base, Catch-Free™ Tune, 4x4 Inserts

CONSTRUCTION



| TAIL | | | | | | | | |
|------|-------|---|---|----|----|---|---|--------|
| ŒR | ROCKE | | | AT | FL | | | ROCKER |
| 10 | 9 | 8 | 7 | 6 | 5 | 4 | 3 | 0 |
| | | | | | | | | YFUL |

SIZE CM EFF. EDGE CM TIP/WAIST/TAIL MM SIDECUT M STANCE IN SETBACK IN WT RANGE LBS WT RANGE KG

CHARE I BACELINE

| 132 | 102 | 27.1 - 23.1 - 27.1 | 6.2 | 17'' | CENTERED | <120 | <54 |
|------|-----|--------------------|-----|------|----------|------|-----|
| 137 | 107 | 27.5 - 23.4 - 27.5 | 6.6 | 18" | CENTERED | <130 | <59 |
| 142 | 112 | 28.0 - 23.7 - 28.0 | 7.0 | 19" | CENTERED | <130 | <59 |
| 145w | 114 | 29.1 - 24.7 - 29.1 | 7.2 | 20" | CENTERED | <150 | <68 |
| 148w | 117 | 29.4 - 25.0 - 29.4 | 7.4 | 20" | CENTERED | <160 | <73 |
| | | | | | | | |

KAT

2020 - 2021 | **K2 SNOWBOARDING**

A binding that performs but forgives, is technical but easy to adjust, and looks great but is made to take a beating. The K2 Kat binding is everything a girl grom would want and more. With 100% tool-less adjustability, our forgivable Tweakback™ highback, and durable A-Line™ Chassis, this binding was diligently engineered with fun, freedom, and progression in mind.



KEY FEATURES

A-Line™ Chassis™, Groms Tweakback™, Tool-Less Bender™ Ankle Strap, Perfect Fit™ Toe Strap, 100% Tool-Less Adjustment

| 1 | 2 | 3 | 4 | 5 | 6 | 7 | 8 | 9 | 10 |
|------|------|---|---|---|---|---|---|---|-------|
| PLAY | /FUL | | | | | | | P | RECIS |

XS (11c-1), S (2-5)

KAT

Comfortable, convenient, and full of next-level features, the K2 Kat boot ensures that the groms get the most out of their snowboard boots. With an easy-to-use Youth Boa® Fit System and our adjustable Grows-A-Long shims to adapt to the never-ending growth of young snowboarders, this boot was engineered with the grom's (and parents') best interest in mind.



KEY FEATURES

Youth Boa® Fit System, Articulating Cuff Upper, Comfort Foam EVA Liner, Die-Cut EVA & Grows-A-Long Shims, Low Pro Outsole

| 1 | 2 | 3 | 4 | 5 | 6 | 7 | 8 | 9 | 10 |
|------|-----|---|---|---|---|---|---|---|--------|
| PLAY | FUL | | | | | | | | RECISE |

3-7

3-7

49 | **YOUTH**

48 | **YOUTH**

2

MINI TURBO

Start 'em young and stoke 'em out. We made sure that the Mini Turbo pivots on a dime and turns like a champ to ease the learning curve on your grom's path down the mountain.

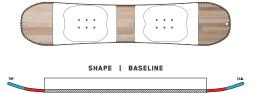
A true twin shape with a symmetrical feel helps your grom focus on what's important having fun!



KEY FEATURES

Twin Rocker Profile, Aspen Core, Biax Glass, Extruded 2000 Base, Catch-Free 18 Tune, 4x4 Inserts

CONSTRUCTION



| 1 | 2 | 3 | 4 | 5 | 6 | 7 | 8 | 9 | 10 |
|------|-----|---|---|---|---|---|---|---|--------|
| PLAY | FUL | | | | | | | P | RECISE |

| SIZE CM | EFF. EDGE CM | TIP/WAIST/TAIL MM | SIDECUT M | STANCE IN | SETBACK IN | WT RANGE LBS | WT RANGE KG |
|---------|--------------|--------------------|-----------|-----------|------------|--------------|-------------|
| 75 | 56 | 20.0 - 18.0 - 20.0 | 6.5 | 12'' | CENTERED | <90 | <41 |
| 90 | 68 | 20.2 - 18.0 - 20.2 | 7.1 | 13'' | CENTERED | <100 | <45 |
| 100 | 75 | 21.9 - 19.0 - 21.9 | 7.5 | 14" | CENTERED | <110 | <50 |
| 110 | 83 | 23.0 - 20.0 - 23.0 | 7.9 | 16'' | CENTERED | <120 | <54 |
| 120 | 90 | 24.8 - 21.5 - 24.8 | 8.5 | 16'' | CENTERED | <120 | <54 |
| 130 | 98 | 26.5 - 23.0 - 26.5 | 9.1 | 17'' | CENTERED | <130 | <59 |
| | | | | | | | |

MINI TURBO

Providing tons of fun in a package designed for the future of snowboarding. K2's Mini Turbo Binding is designed for all-day comfort and fits seamlessly with the Mini Turbo Boot and Board. With a focus on ease of use, the Mini Turbos single strap helps with independence, and makes it so the only thing the younger rippers need to worry about is having fun.



KEY FEATURES

Nylon Grom Chassis, Grom Highback, Single Strap, 100% Tool-Less Adjustment

| 1 | 2 | 3 | 4 | 5 | 6 | 7 | 8 | 9 | 10 |
|-----|------|---|---|---|---|---|---|---|--------|
| PLA | YFUL | | | | | | | P | RECISE |

XS (11c-1), S (2-5)

MINI TURBO

The K2 Mini Turbo is packed full of features and tech that gets groms stoked on exploring the entire hill. An easy to use youth Boa® Fit System makes it so the future groms can boot up all by themselves, the Grows-A-Long Shims help with the never-ending growth of young snowboarders, while the Bright Futures™ outsole keeps younger rippers having FUN!



KEY FEATURI

Youth Boa® Fit System, Bright Futures™ Outsole, Die Cut EVA + Grows-A-Long Shims

| 1 | 3 | 3 | 4 | 5 | 6 | 7 | 8 | 9 | 10 |
|-----|------|---|---|---|---|---|---|---|--------|
| PLA | /FUL | | | | | | | P | RECISE |

9k-13k, 1-5

LIL KAT

From their first day on snow to the their last run of the day, the Lil Kat simply makes learning and progressing on a snowboard that much easier. We rely on our time tested Catch-Free[™] tune on a rocker profile, meaning your little one links turns quicker and easier than ever before.

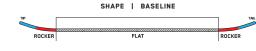


KEY FEATURE

Twin Rocker Profile, Aspen Core, Biax Glass,Extruded 2000 Base, Catch-Free™ Tune, 4x4 Inserts

CONSTRUCTION





4 5

7 8

| SIZE CM | EFF. EDGE CM | TIP/WAIST/TAIL MM | SIDECUT M | STANCE IN | SETBACK IN | WT RANGE LBS | WT RANGE KG |
|---------|--------------|--------------------|-----------|-----------|------------|--------------|-------------|
| 75 | 56 | 20.0 - 18.0 - 20.0 | 6.5 | 12" | CENTERED | <90 | <41 |
| 90 | 68 | 20.2 - 18.0 - 20.2 | 7.1 | 13" | CENTERED | <100 | <45 |
| 100 | 75 | 21.9 - 19.0 - 21.9 | 7.5 | 14" | CENTERED | <110 | <50 |
| 110 | 83 | 23.0 - 20.0 - 23.0 | 7.9 | 16'' | CENTERED | <120 | <54 |
| 120 | 90 | 24.8 - 21.5 - 24.8 | 8.5 | 16'' | CENTERED | <120 | <54 |
| 130 | 98 | 26.5 - 23.0 - 26.5 | 9.1 | 17'' | CENTERED | <130 | <59 |

LIL KAT

Providing tons of fun in a package designed for the future of women's snowboarding. The K2 LII Kat Binding is designed for all-day comfort and fits seamlessly with the LiI Kat Boot and Board. With a focus on ease of use, the single strap helps with independence, and makes it so the only thing your little lady needs to worry about is having fun.



KEY FEATURES

Nylon Grom Chassis, Grom Highback, Single Strap, 100% Tool-Less Adjustment

| 1 | 2 | 3 | 4 | 5 | 6 | 7 | 8 | 9 | 10 |
|------|------|---|---|---|---|---|---|---|--------|
| PLAY | /FUL | | | | | | | P | RECISE |

XS (11c-1), S (2-5)

LIL KAT

The K2 Lil Kat Boot is packed full of features and tech that gets younger snowboarders excited about exploring the entire hill. An easy to use youth Boa® Fit System makes it so the future groms can boot up all by themselves, the Grows-A-Long Shims to help with the never-ending growth of young snowboarders, while the Bright Futures™ outsole keeps the next generation of female rippers having FUN!



KEY FEATURES

Youth Boa® Fit System, Bright Futures™ Outsole, Die Cut EVA + Grows-A-Long Shims

| 1 | 2 | 3 | 4 | 5 | 6 | 7 | 8 | 9 | 10 |
|------|-----|---|---|---|---|---|---|---|-------|
| PLAY | FUL | | | | | | | P | RECIS |

9k-13k, 1-5

50 **| YOUTH**





SNOWBOARD ROLLER BAG

The most premium piece in our bag offering, the K2 Roller Board Bag is the ATV of snowboard bags. Room for multiple boards, outerwear, helmet, and extra whatever-you-need-whenever-you-need-it. A fully padded, rugged exterior is protection on the road and against baggage-handlers, while a DWR ripstop interior makes loading stuff in and out easy and stress free. Plenty of storage meets plenty of style.

COLOR - Black, Blue SIZE - Available in 165cm, 175cm VOLUME - 165cm: 85L, 175cm: 90L

FEATURES - 6000 Ripstop Exterior, TPU Coated Bottom, #10 YKK Zippers w/ Accent Pulls, #8 YKK
Coated Zipper on Exterior Pocket, Internal/External Cinch, 3 Carry Handles, Luggage Tag Window,
Urethane Skate Wheels, Molded Base Plate, Exterior Storage Pocket, Removable Tarpaulin Boot Bag
Included



SNOWBOARD PADDED BAG

Protect your ride without draining the bank account. The K2 Padded Board Bag aids in worry-free transportation with padding to protect multiple boards. A padded shoulder strap makes carrying your gear easy as pie, while a rugged exterior allows you to worry about one thing, getting to the hill. This is the ideal mate for light airline travel, day trips by car, and storing your gear during the off-season.

COLOR - Black, Blue

SIZE - Available in 158cm, 168cm **VOLUME** - 158cm: 80L, 168cm: 85L

FEATURES - 600D Ripstop Exterior, Tarpaulin Padded Lining, TPU Coated Bottom, #10 YKK Zippers w/
Accent Pulls, #8 YKK Coated Zipper on Exterior Pocket, Padded Shoulder Strap, Internal/External Cinch,
3 Carry Handles, Luggage Tag Window, External Zipper Pocket



SNOWBOARD SLEEVE

The K2 snowboard sleeve is a minimal investment with just the right amount of protection for day trips, off-season storage, and simple organization. Toss this thing in the car, the bed of the truck, or below on the bus without hassle - this burly ripstop exterior makes it so there's only one thing to focus on, getting to the fresh snow before the rest of the crowd.

COLOR - Black, Blue

SIZE - Available in 158cm, 168cm

VOLUME - 158cm: 80L, 168cm: 86L

FEATURES - 600D Ripstop Exterior with PE Backing, #10 YKK Zippers w/ Accent Pulls, #8 YKK Coated Zipper on Exterior Pocket, Padded Shoulder Strap, Luggage Tag Window, Water Resistant Exterior Pocket, 3 Grab Handles



K2 BOOT LOCKER

Keep snowboard boots dry, your goggles safe, and your gear organized with the Boot Locker from K2. Equipped with backpack straps and expandable boot compartment storage to fit one pair of snowboard boots, the Boot Locker lets you keep your gear in one secure spot.

COLORS - Black, Blue SIZE - One Size VOLUME - 38L FEATURES - 600D Ripstop Exterior with PE Backing, Ridgig Tarpaulin Floor, TPU Coated Bottom, #10 YKK Zippers w/ Accent Pulls, Padded Stowable Backpack Straps, Adjustable Waist Strap/Cinch Buckles, 3

Carry Handles, Boot Compartment with Drainage, Helmet & Gear Compartment, Goggle Compartment, Exterior Storage Pocket



K2 BOOT BAG

Toss. 'Em.' in. The K2 Boot bag was designed to keep your boots dry and clean on the way to the hill and keep your ride clean on the way home. Trusted zipper pockets give you extra room for spare lenses, boot warmers, or even an afternoon snack.

COLORS - Black, Blue SIZE -One Size VOLUME -35L

FEATURES - 600D Ripstop Exterior with PE Backing, Ridgig Tarpaulin Floor, TPU Coated Bottom, #10 YKK Zippers w/ Accent Pulls, Padded Adjustable Shoulder Strap, Carry Handle, 2 External Side



K2 BACKPACK

Designed with direct input from our team, the all-new backpack from K2 is packed full of features inside and out. A 600D ripstop exterior keeps your valuables safe and dry, sturdy YKK zippers keep everything locked in, a zippered bottle pocket keeps your hydration secure, and bungee straps hold a layer to keep you hands free.

COLORS - Black, Blue VOLUME - One Size VOLUME - 30L

FEATURES - 600D Ripstop Exterior with PE Backing, Padded Back Panel, TPU Coated Top & Bottom, #10 YKK Zippers w/ Accent Pulls, Padded Backpack Straps, Stowable Waist Strap, Adjustable Chest Strap, Dual Compression Straps, Bike Light Clip, Multi Functional Organization Pocket, Zippable Water Bottle Pocket, Exterior Storage Pocket, Padded Laptop Sleeve, Internal Mesh Lid Pocket, Exterior Bungee Stowage

CHAIN LOGO FLEECE

Size - XS, S, M, L, XL Color - Black, Red, Gold





CHAIN LOGO LS T-SHIRT

Size - S, M, L, XL Color - Black, Blue



RWB T-SHIRT

Size - S, M, L, XL Color - White

RWB T-SHIRT

WOMEN'S Size - S, M, L, XL Color - White



CHAIN LOGO FLEECE

WOMEN'S

Size - XS, S, M, L, XL Color - Black, Red, Gold





CHAIN LOGO LS T-SHIRT

Size - XS, S, M, L, XL Color - Black, Light Blue



ENJOYERS T-SHIRT

MEN'S

Size - S, M, L, XL Color - Black, Grey





OLD SCHOOL BEANIE

UNISEX

Size - One Size Color - Black/White, Red/White/Blue





NYLON HAT

UNISEX Size - One Size Color - Light Blue, Black



CHAIN LOGO SWEATPANT

MEN'S Size - S, M, L, XL Color - Black



CHAIN LOGO SWEATPANT

WOMEN'SSize - S, M, L, XL
Color - Black







KNIT BEANIE

UNISEX

Size - One Size Color - B lack, Red, Royal







5-PANEL HAT

UNISEX

Size - One Size Color - Black, Red, Blue

58 BAGS & ACCESSORIES

KEY FEATURES

Directional Combination Camber Profile, BAP Core, ICG™ 10 Biax Glass with Carbon, Integrated Barcodes, Extruded 2000 Base, 2x4 Inserts

| AND DESCRIPTION OF THE PARTY OF | | | THE REAL PROPERTY AND PERSONS ASSESSMENT |
|--|--------|--------|--|
| | | | |
| | | | |
| Marie Co. | ****** | ****** | |
| | ecece | ****** | |
| | | | |
| | | | formation of the last of the l |

| TIP | West Commence of the Commence | 7111 | Si | HAPE B | | | | TAIL | | | |
|---------|---|----------|-------------|-----------|-----------|------------|--------------|--------------------|--|--|--|
| | ROC | KER | | CA | MBER | | ROCKER | | | | |
| 1 PL | 2 AYFUL | 3 | 4 | 5 | 6 | 8 | 9 | 10 :CISE | | | |
| | | | | | | | | | | | |
| SIZE CM | EFF. EDGE CM | TIP/WAI | ST/TAIL MM | SIDECUT M | STANCE IN | SETBACK IN | WT RANGE LBS | WT RANGE KG | | | |
| 153 | 117 | 28.9 - 7 | 24.6 - 28.6 | 7.9 | 21" | 0.75" | 120 - 200+ | 54 - 91+ | | | |
| 156 | 119 | 29.2 - 2 | 24.8 - 28.9 | 8.0 | 22'' | 0.75" | 120 - 200+ | 54 - 91+ | | | |
| 159 | 122 | 29.6 - 7 | 25.0 - 29.3 | 8.1 | 22" | 0.75" | 130 - 230+ | 59 - 104+ | | | |
| 158w | 122 | 30.9 - 1 | 26.3 - 30.6 | 8.1 | 22'' | 0.75" | 130 - 230+ | 59 - 104+ | | | |
| 163w | 125 | 31.3 - 2 | 26.6 - 31.0 | 8.2 | 23" | 0.75" | 130 - 230+ | 59 - 104+ | | | |



KEY FEATURES

Directional Rocker Profile, Aspen Core, ICG $^{\mathrm{m}}$ 10 Biax Glass with Carbon, Integrated Barcodes, Extruded 2000 Base, 2x4 Inserts

| | A CONTRACTOR OF THE PARTY OF TH | | | CONSTRUC | CTION | | A DONAL SERVICE SERVIC | |
|---------|--|-------|---------------|-----------|-----------------|------------|--|------------|
| | | | ****** | | | ***** | | |
| TIP | ROC | KER | SI | HAPE BA | ASELINE FLAT | | ROCKER | TAIL |
| 1 PL | 2 AYFUL | 3 | 4 | 5 | 6 7 | 7 8 | 9 | 10 CISE |
| SIZE CM | EFF. EDGE CM | TIP/W | AIST/TAIL MM | SIDECUT M | STANCE IN | SETBACK IN | WT RANGE LBS | WT RANGE H |
| 153 | 117 | 28.7 | - 24.5 - 28.7 | 7.9 | 21'' | 0.75" | 120 - 190+ | 54 - 86+ |
| 156 | 119 | 28.8 | - 24.7 - 28.8 | 8.0 | 55., | 0.75" | 120 - 190+ | 54 - 86+ |
| | | | | | | | | |



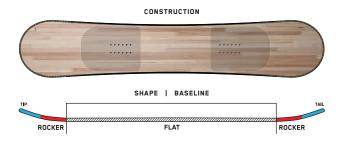
KEY FEATURES

Directional Rocker Profile, Rhythm™ Core, ICG™ 10 Biax Glass with Carbon, Integrated Barcodes, Extruded 2000 Base, 2x4 Inserts

| | | | CONSTRUC | CTION | | | |
|---------|--------------|---|-----------|-----------|------------|--------------|-------------|
| | | *************************************** | | | | | |
| TIP | | SI | HAPE BA | ASELINE | | | TAIL |
| | ROC | KER | | LAT | | ROCKER | |
| 1 PL | 2 AYFUL | з 4 | 5 | 6 7 | 7 8 | 9 PRE | 10 CISE |
| SIZE CM | EFF. EDGE CM | TIP/WAIST/TAIL MM | SIDECUT M | STANCE IN | SETBACK IN | WT RANGE LBS | WT RANGE KG |
| 138 | 108 | 27.5 - 23.7 - 27.5 | 7.1 | 18'' | 0.75" | 90 - 160+ | 41 - 73+ |
| 142 | 111 | 27.9 - 23.9 - 27.9 | 7.3 | 19" | 0.75" | 90 - 160+ | 41 - 73+ |
| 146 | 112 | 28.4 - 24.1 - 28.4 | 7.4 | 19" | 0.75" | 100 - 170+ | 45 - 77+ |



Twin Rocker Profile, Catch-Free™ Tune, Aspen Core, Integrated Barcodes, Extruded 2000 Base, 2x4 Inserts



5

3 4

6 7 8 9

| SIZE CM | EFF. EDGE CM | TIP/WAIST/TAIL MM | SIDECUT M | STANCE IN | SETBACK IN | WT RANGE LBS | WT RANGE K |
|---------|--------------|-------------------|-----------|-----------|------------|--------------|------------|
| 140 | 112 | 27.2-23.3-27.2 | 6.80 | 18.5 | CENTERED | 90 - 160 + | 41 - 73 + |
| 145 | 114 | 27.5-23.4-27.5 | 7.00 | 19 | CENTERED | 90 - 160 + | 41 - 73 + |
| 150 | 117 | 28.2-24.4-28.2 | 7.80 | 21 | CENTERED | 100 - 170 + | 45 - 77 + |
| 155 | 119 | 28.8-24.7-28.8 | 8.00 | 21 | CENTERED | 110 - 190 + | 50 - 86 + |
| 160 | 124 | 29.5-25.1-29.5 | 8.50 | 22 | CENTERED | 130 - 220 + | 59 - 100 + |
| 157W | 119 | 30.1-26.0-30.1 | 8.20 | 22 | CENTERED | 130 - 210 + | 59 - 95 + |
| 161W | 122 | 30.5-26.3-30.5 | 8.50 | 22 | CENTERED | 130 - 220 + | 59 - 100 + |
| 165W | 127 | 31.1-26.6-31.1 | 8.80 | 23 | CENTERED | 130 - 220 + | 59 - 100 + |

60 | RENTAL

61 | RENTAL

KEY FEATURES

Construction - Hard-Shell, Liner - Full-Wrap, Fit System - K2Dialed™,

CERTIFICATION

KEY FEATURES

Boa® Fit System with Lace Protector, Rubber Reinforced Upper with HDR Premium Synthetics and Endo™ 2.0, Intuition® Control Foam 3D Liner, Boa® Conda™ Liner Lacing, Size Indicator Color Coding,

1 2 3 4 5 6 7 8 9 10

7-13 US (1/2 sizes 8, 9, 10, 11) 39.5 - 48 EU

HAVEN RENTAL



KEY FEATURES

Boa® Fit System with Lace Protector, Rubber Reinforced Flex Zone Upper with HDR Premium Synthetics, Intuition® Comfort Foam 3D Liner, Fast-In Liner Lacing, Rental Rubber Light Outsole, Size Indicator Color Coding, Integrated Barcode Windows

5-11 US (1/2 sizes 6, 7, 8, 9) 35.5 - 43.5 EU

RAIDER RENTAL



KEY FEATURES

Boa® Fit System with Lace Protector, Rubber Reinforced Flex Zone Upper with HDR Premium Synthetics, Intuition® Comfort Foam 3D Liner, Fast-In Liner Lacing, Rental Rubber Light Outsole, Size Indicator Color Coding, Integrated Barcode Windows

2 3 4 5 6 7 8 9 10

5-15 US (1/2 sizes 5, 6, 7, 8, 9, 10, 11) 37 - 50 EU

VANDAL RENTAL



KEY FEATURES

Youth Boa® Fit System with Lace Protector, Linerless Construction, Rental Outsole, Size Indicator Color Coding, Integrated Barcode Windows, Grows-A-Long Shims

3 4 5 6 7 8 9 10

11k-5 US 29.5 - 36.5 EU





KEY FEATURES

K2 Rental Disc with Tool-less Adjustment, Size Indicator Color Coding with Integrated Barcode, Paddless straps, Integrated EZ Feed Housing, Fusion™ Chassis, AT Nylon Highback

1 2 3 4 **5** 6 7 8 9 10

Sizing: Youth, Adult

VERDICT RENTAL



SIZES



 ${\tt Construction - Hard-Shell, Liner - Full-Wrap, Fit System - K2Dialed^{tM},}$

ENTITY YOUTH RENTAL



Ventilation System - Passive Channel, Weight - 480g

ASTM F2040, CPSC (16 CFR 1203), EN1077: 2007 (Class B), EN1078:2012 + A1:2012

RENTAL COLOR SIZING CHART

| BOOT SIZE- US | 11K | 12K 13K | | 1 : | 2 3 | 4 | | 5 | 6 | 7 | 8 | 9 | 10 | 11 | 12 | 13 | 14 | 15 |
|-------------------|------|-----------|-----|--------|--------|-------|----|--------|-----|------|------|-------|------|------|---------|------|------|------|
| BOOT SIZE - EU | 29.5 | 30.5 31.5 | 5 3 | 2.5 33 | 3.5 34 | .5 35 | .5 | 36.5 | 38 | 39.5 | 40.5 | 42 | 43.5 | 44.5 | 46 | 48 | 49 | 50 |
| COLOR | Gree | en | | | | | | Blue | | | | Red | | | Yellow | | | |
| BINDING SIZE | Sma | II | | | | | | Medium | | | | Large | | | X-Large | | | |
| | | | | | * | | | | | | | | | * | | | | • |
| | | | | 1 | 5 | | | 110 | | | | | | | | | | |
| | | | | E . | | 75 | D |) | 120 | | | | | | | | | |
| | | | | | * 2 | | | 5 | | 130 | | | | | | | | |
| BOARD | | | | | | | | | | - T | 140 | | | | | | | |
| SUGGESTED BOARD | | | | | | | | | M. | | | 145 | | | | | | |
| SUI | | | | | | | | | | | | | 150 | | | | | |
| | | | | | | | | | | | | | | 155 | | | | |
| | | | | | | | | | | | | | | | 160 | | | |
| | | | | | | | | | | | | | | | 5 | 157W | | |
| | | | | | | | | | | | | | | | | 5 | 161W | |
| | | | | | | | | | | | | | | | | | ā | 165W |

BOOT & BINDING COLOR CORRELATE FOR SIZE REFERENCE / BOARD COLORS SEPARATE THE SIZES FOR EASY SELECTION, BUT DO NOT CORRELATE TO BOOT & BINDING COLORS

64 | RENTAL

HELMETS



DIVERSION MIPS

KEY FEATURES

Construction - Hybrid
Tech Form Liner - Wrap
Fit System - 360 K2Dialed™
Ventilation System Dual Active Matrix
Weight - 430g
Baseline Audio System

S, M, L, XL

CERTIFICATION

Bike Certified / ASTM F2040, CPSC (16 CFR 1203), EN1077: 2007 (Class B), EN1078:2012 + A1:2012

COLORWAYS



v



UNMETAL/BLACK



DIVERSION

KEY FEATURES

Construction - Hybrid
Tech Form Liner - Wrap
Fit System - 360 K2Dialed™
Ventilation System Dual Active Matrix
Weight - 430g
Baseline Audio System

S, M, L, XL

CERTIFICATION

Bike Certified / ASTM F2040, CPSC (16 CFR 1203), EN1077: 2007 (Class B), EN1078:2012 + A1:2012

COLORWAYS



NEW GUNMETAL/BLACK



NEW BLACK



ROUTE

KEY FEATURES

Construction - In-Mold
Liner - In-Mold Heat Sealed +
Molded Earpads
Fit System - BOA® 360 Fit System
Ventilation System Passive Channel
Weight - 320g
Features - Removable Ear Pad

S, M, L, XL

CERTIFICATION

Bike Certified / ASTM F2040, CPSC (16 CFR 1203) / EN1077: 2007 (Class B), EN1078:2012 + A1:2012

COLORWAYS



BLUE



CK



LIGHT GREY

STASH

KEY FEATURES

Construction - In-Mold Liner - Convertible Full Wrap Fit System - 360 K2Dialed™ Ventilation System -Passive Channel Weight - 380g Magna-Snap Goggle Clip

S, M, L, XL

CERTIFICATION

Bike Certified / ASTM F2040, CPSC (16 CFR 1203), EN1077: 2007 (Class B), EN1078:2012 + A1:2012

COLORWAYS











THRIVE CERTIFICATION

KEY FEATURES

S, M, L, XL

Construction - Hardshell Liner - Full Wrap Fit System - K2Dialed™ Ventilation System - Passive-Channel Weight - 500g

Bike Certified / ASTM F2040, CPSC (16 CFR 1203)/ EN1077: 2007 (Class B), EN1078:2012 + A1:2012

COLORWAYS







NEW CLASSIC YELLOW

NEW MID GREY





ALL NEW PHASE MIPS

KEY FEATURES

Construction - Hard-Shell Liner - Full Wrap Fit System - K2Dialed™ Ventilation System - Active Matrix Weight - 490g Baseline Audio System

S, M, L, XL

CERTIFICATION

ASTM F2040 / EN1077: 2007 (Class B)

COLORWAYS



FOREST GREEN



BLACK





VERDICT

KEY FEATURES

Construction - Hardshell Liner - Full Wrap Fit System - K2Dialed™ Ventilation System -Passive Channel Weight - 470g

S, M, L, XL

CERTIFICATION

Bike Certified / ASTM F2040, CPSC (16 CFR 1203)/ EN1077: 2007 (Class B), EN1078:2012 + A1:2012

COLORWAYS









PHASE PRO

KEY FEATURES

Construction - Hard-Shell Liner - Full Wrap Fit System - K2Dialed™ Ventilation System - Active Matrix Weight - 490g Baseline Audio System

S, M, L, XL

CERTIFICATION

ASTM F2040 / EN1077: 2007 (Class B)

COLORWAYS

FOREST GREEN















VIRTUE MIPS

KEY FEATURES

Construction - Hybrid Liner - Tech Form Wrap Fit System - 360 K2Dialed™ Fit Ventilation System Dual Active Matrix Weight - 430g Baseline Audio System

CERTIFICATION

Bike Certified / ASTM F2040, CPSC (16 CFR 1203), EN1077: 2007 (Class B), EN1078:2012 + A1:2012

COLORWAYS







PEARL MINT

66 | HELMETS

VIRTUE

KEY FEATURES

Construction - Hybrid Liner - Tech Form Wrap Fit System - 360 K2Dialed™ Fit Ventilation System -Dual Active Matrix Weight - 430g Baseline Audio System

S, M

CERTIFICATION

Bike Certified / ASTM F2040, CPSC (16 CFR 1203), EN1077: 2007 (Class B), EN1078:2012 + A1:2012

COLORWAYS









EMPHASIS

KEY FEATURES

S, M

Construction - Hard-Shell Liner - Washable Full-Wrap Fit System - K2Dialed™ Fit Ventilation System -Active Matrix Weight - 490g Baseline Audio System

NEW MATTE PEARL CHARCOAL

CERTIFICATION

COLORWAYS

STM F2040 / EN1077: 2007 (Class B)



NEW FOREST GREEN

ALL NEW MERIDIAN

KEY FEATURES

Construction - In-Mold Liner - Convertible Full Wrap Fit System - 360 K2Dialed™ Ventilation System -Passive Channel Weight - 380g Magna-Snap Goggle Clip

S, M

CERTIFICATION

Bike Certified / ASTM F2040, CPSC (16 CFR 1203), EN1077: 2007 (Class B), EN1078:2012 + A1:2012

COLORWAYS











ILLUSION

KEY FEATURES

Construction - In-Mold Liner - Full-Wrap Liner Fit System - K2Dialed™ Fit Ventilation - Passive-Channel Weight - 368g



CERTIFICATION

COLORWAYS

ASTM F2040 / EN1077: 2007 (Class B)



XS, S



EMPHASIS MIPS

KEY FEATURES

Construction - Hard-Shell Liner - Washable Full-Wrap Fit System - K2Dialed™ Fit Ventilation System -Active Matrix

Weight - 490g Baseline Audio System

CERTIFICATION

STM F2040 / EN1077: 2007 (Class B)

COLORWAYS

FOREST GREEN









ENTITY

KEY FEATURES

XS, S

Construction - Hard-Shell Liner - Full-Wrap Fit System - K2Dialed™ Fit Ventilation - Passive-Channel Weight - 480g



COLORWAYS

CERTIFICATION

LIZARD TAIL

Bike Certified / ASTM F2040, CPSC (16 CFR 1203)

/ EN1077: 2007 (Class B), EN1078:2012 + A1:2012



68 | HELMETS 69 | HELMETS

WARRANTY

We stand by our snowboards. Unless otherwise stated, K2 places a three (3) year warranty on all 2020 Snowboards, guaranteeing that they are free of defects in regards to materials or craftsmanship.



3 YEAR WARRANTY

All K2 Snowboards come with a three (3) year warranty against manufacturer's defects.



5 YEAR WARRANTY

All snowboards featuring our Bambooyab™ Core come with a five (5) year warranty against manufacturer's defects.

PERFORMANCE & FEEL

1 2 3 4 5 6

The materials and technology found on the inside of each one of our snowboards affect the personality and performance. When it comes to choosing the right snowboard for you, it is important to take height, weight, stability, power transfer, sidecut, flex, and more into consideration. Flex is often seen as the most important - as it will dictate how you are able to control your board on-snow. Simply put, our flex spectrum runs from PLAYFUL to PRECISE

In general, more PLAYFUL boards are great for learning how to link turns, press rails, and overall board handling.



RAILS/PARK Boxes, rails, bonks, and iibs on-hill or in the streets



JUMPS/PIPE Kickers, hips, transi tions, and stunt-ditches

GROOMERS Fresh corduroy

8

POWDER That deep, dee white goodness

ℯᡯ

9

In general, more PRECISE boards are

often more stable at speed, have more

pop, and have more energy than their

10

BASES

CARBON INFUSED 5500 SINTERED BASE

Fast, light, and strong. Our Carbon Infused 5500 base is the cream of the crop. By adding carbon to a sintered base, we've increased wax retention and decreased drag for a faster, smoother ride

SINTERED 4000 BASE

Our Sintered 4000 base absorbs wax deep into the material for relentless glide and unrivaled durability.

EXTRUDED 2000 BASE

Our Extruded 2000 base delivers a consistent glide and is easy to maintain and repair.

STONE GROUND BASES

K2 offers a Stone Ground finish on boards leaving directly from our factory. This ensures that our snowboards arrive to our customers with a flat, open p-tex base that is structured to perform well in all snow conditions, properly absorb wax, and glide faster than a belt sanded board.

CATCH-FREE TUNE

By bringing the contact points out of the snow, this beginner-friendly tune ensures linking turns without a catch. This small amount of bevel in the tip and tail aids in more confidence throughout the learning curve

CORES/LUMBER

NEW! BAMBOOYAH™ PRO CORE

Our all new Bambooyah™ Pro Core takes a decade of bamboo cores and takes it up another notch. Equal parts performance, renewable, and durable, we've blended three different species of wood to create the most premium core in our offering. Bamboo and aspen are placed at 30° underfoot to supercharge lightweight paulownia in the tip and tail help to reduce swingweight and complementary tip to tail bamboo stringers help with snap, stability, and damping

BAMBOOYAH™ BLENDED CORE

Taking influence from skateboard manufacturing, our Bamboovah™ blended cores are stronger than hell. Bamboo possesses a higher tensile strength than steel and withstands compression better than concrete, and that's why we offer these boards complete with a five year warranty.

We've blended three species of renewable timber to assemble a core that's strong, lightweight, and designed to enhance dampening without the addition of other materials.

ASPEN CORE

A single species of wood ensures a proven flex, durability, and snap.

Uniquely shaped and designed to complement the mechanics, geometry, and riding style of female

CORE ADDITIVES

An American made Aerospace grade precure fiberglass core insert used to provide unmatched structural performance at reduced weight. SpaceGlass™ inserts increase edge hold along contact points, reduce chatter, and provide unequaled durability

SPECTRAL BRAID™

Spectral Braid is a first of its kind variable angle reinforcement (Patent Pending) that allows for precision tuned torsion and flex by altering the fiber orientation along the length of the snowboards. Lively, energetic, and remarkably composed; snowboards with K2's Spectral Braid have stability and control in spades while remaining hyper-maneuverable.

Designed to enhance stability and control in all snow types, TORSION CONTROL DESIGN combines a progressive torsional flex, with a balanced and even longitudinal profile. Torsionally stiffest in the tip and tail, and more relaxed between the inserts, K2 Snowboards with TCD have both powerful, precise turn initiation and smooth, consistent release in all snow types.

NEW! CARBON POWER FORK™

Equal parts snap and energy transfer, the ultra lightweight Carbon

Power Fork™ additives are dynamically flexing to optimize the performance in a snowboard. Carbon Power Fork $^{\mathtt{IM}}$ additives are strategically shaped to offer greater response and energy return by increasing the width toward the tail - allowing for more material to be engaged, and more energy to be created the harder the tail is flexed.

Built in place in a pre-loaded cambered shape and placed between the binding inserts, the Ollie Bar™ helps by adding extra snap between the feet to create the ultimate amount of pop. Carbon Torque Forks™ | Carbon fiber stringers in a V-shape that extend from just outside of the inserts to the contact points in the tip and tail for added pop, responsive, and stability in all

CARBON DARKWEB™

A carbon fiber X-pattern that is strategically placed underfoot and extending out to the contact points to aid in pop, stability, energy transfer. DarkWeb™ is built to speed up edge-to-edge transitions, and keeping you in control at all times.

HUNEAKUMB

Aerospace grade Honeykomb that is strategically placed into the core to significantly reduce weight and create a more nimble board without sacrificing performance.

UNDERFOOT REINFORCEMENT

Fiberolass reinforced binding patches placed underneath the binding mount area to increase board strength and decrease board breakages outside the binding. These reinforcements give riders the best bang for your buck when it comes to durability and come standard on all men's and women's K2

GLASS TECHNOLOGY

Integrating tip-to-tail carbon fiber stringers into fiberglass layups ensures a smooth power release in and out of turns while increasing pop, liveliness, and longevity of the snowboard without adding unnecessary rigidity. We offer ICG™ Glass in two variations; ICG™ 10 Biax and ICG™ 20 Triax.

TRIAXIAL GLASS

A glass laminate with diagonal layers that adds torsional stiffness for increased stability and improved edge hold. The fibers three layers of fibers are woven at 45 °, 45 °, and 0 °. This makes for a more responsive ride longitudinally and torsionally.

Smooth all-purpose performance with a no-frills design. Fibers are woven together at 0 ° and 90 ° creating a more forgiving flex pattern.

SNOWBOARD TECHNOLOGY CONT.

SHAPES, CONSTRUCTIONS & K2 EXCLUSIVES

We've moved volume from the tips and tails of traditional snowboard shapes and placed it underfoot where it can be better controlled. This makes a wider, shorter design that maintains the same

float and stability of a traditional board, but increases mobility and maneuverability. More slashing and better lines in the trees are now a reality.

HYBRITECH™ CONSTRUCTION

Backed by years of rigorous testing, Hybritech is the lightest weight, most durable snowboard construction on the market. Removing all excess sidewall material in the tip and tail and adding a 3D capped edge to increase the bond strength of the fiberglass and decrease the swing weight of the board is what makes Hybritech so revolutionary. Our boards will spin faster, maneuver easier, and last longer than any other boards on the market.

SINTERED P-TEX SIDEWALLS

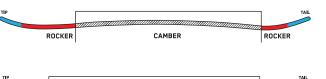
By using a profiled Sintered 4000 P-Tex material for the sidewalls in all of our

snowboards, we are able to offer riders a host of benefits P-Tex sidewalls are durable and impact

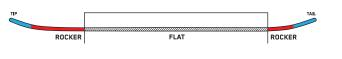
resistant, provide a smoother, damper ride, and helps us to reduce waste in the production process

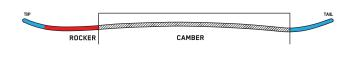
PROFILE OVERVIEW

Simply put, profile is the tip to tail curve on the bottom of the snowboard. This "profile" can be described as Rocker, Camber, Flat, or any combination of these. K2 offers multiple Profile options, hand picked by model and tailored to work in harmony with the materials and core profile to ensure the best possible riding experience.









FLAT

DIRECTIONAL COMBINATION CAMBER PROFILE

The best of both worlds. By blending both traditional Camber and Rocker profiles, Combination Camber gives you all the benefits of both; the pop and precision of camber, and the float and predictability of rocker

TWIN COMBINATION CAMBER PROFILE

The hest of both worlds. By blending both traditional Camber and Rocker profiles, Combination Camber gives you all the benefits of both; the pop and precision of camber, and the float and predictability of rocker.

DIRECTIONAL ROCKER PROFILE

An all-purpose profile designed to the be perfect companion for the all-terrain snowboarder. Directional Rocker Profile has medium-rise rocker in the tip, flat in the middle of the board, and low-rise rocker in the tail, allowing for effortless turns on hardpack and ample float in soft snow and crud

DIRECTIONAL CAMBER PROFILE

The most responsive camber profile in the line features camber running from in front of the front foot to the tail of the board with slight early rise in the nose. This gives the rider the most precision and control possible in any terrain while still floating effortlessly in the deep stuff.

TWIN ROCKER PROFILE

A versatile twin-rocker design built to dominate any freestyle line. Just enough rise in the tip and tail to create a loose, buttery feel without sacrificing pop and response.

TWEAKEND™

ROCKER

We've extended the rocker all the way out to the absolute ends of the board, and for good reason! This unlocks new ride-able surface area and gives you a bigger, more

ROCKER


70 | SNOWBOARD TECH

| | | | 20 | 20 - 2021 K2 SNOWI | BOARDING | | | |
|-------------------|--|--|--|--|--|---|---|---|
| MODEL | SIZE (CM) | EFF. EDGE (CM) | TIP/WAIST/TAIL (MM) | SIDECUT (M) | STANCE (IN) | SETBACK (IN) | WT RANGE (LBS) | WT RANGE (KG) |
| Niseko Pleasures | 151 | 112 | 30.9 - 26.1 - 28.7 | 7.40 | 20'' | 0.75" SETBACK | 110lb - 190lb + | 50kg - 86kg + |
| MISERU FIEdSul ES | 156 | 117 | 32.1 - 27.1 - 29.9 | 7.70 | 21" | 0.75" SETBACK | 130lb - 230lb + | 59kg - 104kg + |
| Simple Pleasures | 151 | 112 | 30.9 - 26.1 - 28.7 32.1 - 27.1 - 29.9 | 7.40 | 20" | 0.75" SETBACK 0.75" SETBACK | 110lb - 190lb + 130lb - 230lb + | 50kg - 86kg + 59kg - 104kg + |
| Overboard | 165 | 122 | 32.9 - 26.7 - 28.5 | 8.80 | 21" | 0.75 SETBACK | 140lb - 230lb + | 64kg - 104kg + |
| | 138 | 97 | 31.7 - 27.5 - 29.7 | 7.30 | 19" | CUSTOM | 100lb - 180lb + | 45kg - 82kg + |
| The Cool Bean | 144 | 102 | 33.0 - 28.7 - 31.0 | 7.40 | 21" | CUSTOM | 120lb - 220lb + | 54kg - 100kg + |
| | 150 | 107 | 33.0 - 28.7 - 31.0 | 7.90 | 23" | CUSTOM | 140lb - 230lb + | 64kg - 104kg + |
| - | 138 | 95 97 | 28.1 - 247 - 27.1 28.9 - 25.4 - 28 | 7.77 | 19" | CENTERED | 120lb - 200lb + 130lb - 230lb + | 54kg - 91kg + 59kg - 104kg + |
| Party Platter | 147 | 101 | 30 - 26.2 - 29 | 7.77 | 21" | CENTERED | 130lb - 230lb + | 59kg - 104kg + |
| , | 152 | 104 | 31 - 27 - 30 | 7.77 | 22" | CENTERED | 130lb - 230lb + | 59kg - 104kg + |
| | 157 | 108 | 32 - 27.9 - 31 | 7.77 | 22" | CENTERED | 130lb - 230lb + | 59kg - 104kg + |
| | 157 | 119 | 29.7 - 25.0 - 29.1 | 7.82 | 21 | 0.75" SETBACK | 120lb - 200lb + | 54kg - 91kg + |
| Alchemist | 159w | 122 | 31.1 - 26.3 - 30.5 | 7.98 | 22" | 0.75" SETBACK | 130lb - 230lb + | 59kg - 104kg + |
| Alchemist | 160 | 124 | 30.1 - 25.3 - 29.5 30.5 - 25.6 - 29.9 | 7.98 8.14 | 23" | 0.75" SETBACK 0.75" SETBACK | 130lb - 230lb + 130lb - 230lb + | 59kg - 104kg + 59kg - 104kg + |
| | 164w | 124 | 31.5 - 26.6 - 30.9 | 8.14 | 23" | 0.75" SETBACK | 130lb - 230lb + | 59kg - 104kg + |
| | 153 | 117 | 29.0 - 24.8 - 29.0 | 8.60 | 20'' | 0.50 SETBACK | 120lb - 190lb + | 54kg - 86kg + |
| | 156 | 119 | 29.4 - 25.0 - 29.4 | 8.70 | 21" | 0.50 SETBACK | 130lb - 200lb + | 59kg - 91kg + |
| | 159 | 122 | 29.7 - 25.2 - 29.7 | 8.80 | 21" | 0.50 SETBACK | 130lb - 210lb + | 59kg - 95kg + |
| Manifest | 162 157W | 124 | 30.0 - 25.4 - 30.0 30.3 - 26.0 - 30.3 | 8.90 8.70 | 21" | 0.50 SETBACK 0.50 SETBACK | 130lb - 210lb + 130lb - 200lb + | 59kg - 95kg + 59kg - 91kg + |
| | 160W | 122 | 30.7 - 26.2 - 30.7 | 8.80 | 21" | 0.50 SETBACK | 130lb - 210lb + | 59kg - 95kg + |
| | 164W | 127 | 31.2 - 26.4 - 31.2 | 8.90 | 22" | 0.50 SETBACK | 140lb - 230lb + | 64kg - 104kg + |
| | 153 | 117 | 29.0 - 24.8 - 29.0 | 8.60 | 20'' | 0.50 SETBACK | 120lb - 190lb + | 54kg - 86kg + |
| | 156 | 119 | 29.4 - 25.0 - 29.4 | 8.70 | 21" | 0.50 SETBACK | 130lb - 200lb + | 59kg - 91kg + |
| | 159 | 122 | 29.7 - 25.2 - 29.7 | 8.80 | 21" | 0.50 SETBACK | 130lb - 210lb + | 59kg - 95kg + |
| Manifest Team | 162 157W | 124 | 30.0 - 25.4 - 30.0 30.3 - 26.0 - 30.3 | 8.90 8.70 | 21" | 0.50 SETBACK 0.50 SETBACK | 130lb - 210lb + 130lb - 200lb + | 59kg - 95kg + 59kg - 91kg + |
| | 160W | 122 | 30.7 - 26.2 - 30.7 | 8.80 | 21" | 0.50 SETBACK | 130lb - 210lb + | 59kg - 95kg + |
| | 164W | 127 | 31.2 - 26.4 - 31.2 | 8.90 | 22" | 0.50 SETBACK | 140lb - 230lb + | 64kg - 104kg + |
| | 149 | 117 | 28.6 - 24.4 - 28.6 | 7.70 | 21" | CENTERED | 110lb - 190lb + | 49.9kg - 86.1kg + |
| | 152 | 119 | 28.9 - 24.5 - 28.9 | 7.80 | 21" | CENTERED | 120lb - 190lb + | 54.5kg - 86.1kg + |
| | 155 | 122 | 29.2 - 24.7 - 29.2 | 7.90 | 22" | CENTERED | 130lb -200lb + | 59kg - 90.71kg + |
| Medium | 157 | 124 | 29.9 - 24.9 - 29.6 29.9 - 25.1 - 29.9 | 8.00 | 23" | CENTERED | 130lb - 210lb + 150lb + | 59kg - 95kg 68kg + |
| | 154w | 122 | 30.4 - 25.9 - 30.4 | 7.90 | 55 | CENTERED | 140lb - 230lb + | 63.5kg - 104.33kg + |
| | 158w | 124 | 30.7 - 26.1 - 30.7 | 8.00 | 22" | CENTERED | 150lb + | 68kg + |
| | 160w | 127 | 31.1 - 26.3 - 31.1 | 8.10 | 23" | CENTERED | 160lb + | 72.5kg + |
| | 151 | 114 | 30.1 - 25.4 - 29.1 | 7.55 | 21'' | 0.75" SETBACK | 110lb - 180lb + | 50kg - 82kg + |
| | 154 | 117 | 30.5 - 257 - 29.5 30.9 - 26.0 - 29.9 | 7.70 | 21" | 0.75" SETBACK | 120lb - 190lb + | 54kg - 86kg + |
| Instrument | 160 | 122 | 31.3 - 26.3 - 30.3 | 8.02 | 55 | 0.75" SETBACK 0.75" SETBACK | 120lb - 200lb + 130lb - 210lb + | 54kg - 91kg + 59kg - 95kg + |
| | 163 | 124 | 31.7 - 26.6 - 30.7 | 8.18 | 23" | 0.75" SETBACK | 140lb - 230lb + | 64kg - 104kg + |
| | 144 | 109 | 29.4 - 25.5 - 29.4 | 7.30 | 21'' | CENTERED | 110lb - 180lb + | 50kg - 82kg + |
| | 148 | 112 | 29.8 - 25.7 - 29.8 | 7.40 | 21" | CENTERED | 110lb - 180lb + | 50kg - 82kg + |
| Bottle Rocket | 152 | 114 | 30.1 - 25.9 - 30.1 | 7.50 | 22" | CENTERED | 120lb - 190lb + | 54kg - 86kg + |
| | 156 | 117 | 30.4 - 26.1 - 30.4 30.8 - 26.3 - 30.8 | 7.60 | 53 | CENTERED | 120lb - 220lb + 130lb - 230lb + | 54kg - 100kg + 59kg - 104kg + |
| | 153 | 117 | 28.9 - 24.6 - 28.6 | 7.90 | 21" | 0.75" SETBACK | 120lb - 200lb + | 54kg - 91kg + |
| | 156 | 119 | 29.2 - 24.8 - 28.9 | 8.00 | 22" | 0.75" SETBACK | 120lb - 200lb + | 54kg - 91kg + |
| Broadcast | 159 | 122 | 29.6 - 25.0 - 29.3 | 8.10 | 22" | 0.75" SETBACK | 130lb - 230lb + | 59kg - 104kg + |
| J. 3000031 | 162 | 125 | 29.9 - 25.2 - 29.6 | 8.20 | 23" | 0.75" SETBACK | 130lb - 230lb + | 59kg - 104kg + |
| - | 158w | 122 | 30.9 - 26.3 - 30.6 | 8.10 | 23" | 0.75" SETBACK | 130lb - 230lb + | 59kg - 104kg + |
| | 163w 149 | 125 | 31.3 - 26.6 - 31.0 28.9 - 25.0 - 28.9 | 8.20 8.00 | 20" | 0.75" SETBACK CENTERED | 130lb - 230lb + 110lb - 180lb + | 59kg - 104kg + 50kg - 82kg + |
| - | 151 | 115 | 29.2 - 25.1 - 29.2 | 8.10 | 21" | CENTERED | 120lb - 190lb + | 54kg - 86kg + |
| | 154 | 117 | 29.5 - 25.2 - 29.5 | 8.10 | 21" | CENTERED | 120lb - 190lb + | 54kg - 86kg + |
| Afterblack | 157 | 119 | 29.8 - 25.4 - 29.8 | 8.20 | 22'' | CENTERED | 130lb - 200lb + | 59kg - 91kg + |
| _ | 160 | 122 | 30.1 - 25.7 - 30.1 | 8.20 | 22" | CENTERED | 130lb - 220lb + | 59kg - 100kg + |
| - | 156W 159W | 119 | 30.5 - 26.1 - 30.5 30.9 - 26.3 - 30.9 | 8.10 8.20 | 21" | CENTERED | 130lb - 220lb + 130lb - 230lb + | 59kg - 100kg + |
| | 159W | 117 | 28.2 - 24.2 - 28.2 | 7.50 | 50 | 0.75" SETBACK | 110lb - 180lb + | 59kg - 104kg + 50kg - 82kg + |
| | 153 | 117 | 28.67 - 24.5 - 28.67 | 7.90 | 21" | 0.75" SETBACK | 120lb - 190lb + | 54kg - 86kg + |
| | | T . | 28.79 - 24.7 - 28.79 | 8.00 | 22'' | 0.75" SETBACK | 120lb - 190lb + | 54kg - 86kg + |
| | 156 | 119 | | | 22" | 0.75" SETBACK | 130lb - 200lb + | 59kg - 91kg + |
| - Raygun POP | 156 159 | 122 | 29.1 - 24.9 - 29.1 | 8.10 | | | | |
| Raygun POP | 156 159 162 | 122 125 | 29.1 - 24.9 - 29.1 29.5 - 25.1 - 29.5 | 8.20 | 23'' | 0.75" SETBACK | 130lb - 220lb + | 59kg - 100kg + |
| Raygun POP | 156 159 162 157w | 122 125 119 | 29.1 - 24.9 - 29.1 29.5 - 25.1 - 29.5 30.3 - 26 - 30.3 | 8.20 8.00 | 23 | 0.75" SETBACK | 130lb - 220lb + 130lb - 220lb + | 59kg - 100kg + 59kg - 100kg + |
| Raygun POP | 156 159 162 | 122 125 | 29.1 - 24.9 - 29.1 29.5 - 25.1 - 29.5 30.3 - 26 - 30.3 30.73 - 26.3 - 30.73 | 8.20 | 23'' | 0.75" SETBACK 0.75" SETBACK | 130lb - 220lb + 130lb - 220lb + 130lb - 220lb + | 59kg - 100kg + 59kg - 100kg + 59kg - 100kg + |
| Raygun POP – | 156 159 162 157w 160w | 122 125 119 122 | 29.1 - 24.9 - 29.1 29.5 - 25.1 - 29.5 30.3 - 26 - 30.3 | 8.20 8.00 8.10 | 55 53 | 0.75" SETBACK | 130lb - 220lb + 130lb - 220lb + | 59kg - 100kg + 59kg - 100kg + |
| Raygun POP | 156 159 162 157w 160w | 122 125 119 122 127 | 29.1 - 24.9 - 29.1 29.5 - 25.1 - 29.5 30.3 - 26 - 30.3 30.73 - 26.3 - 30.73 31.34 - 26.6 - 31.34 | 8.20 8.00 8.10 8.20 | 53 55 53 | 0.75" SETBACK 0.75" SETBACK 0.75" SETBACK | 130lb - 220lb + 130lb - 220lb + 130lb - 220lb + 140lb - 230lb + | 59kg - 100kg + 59kg - 100kg + 59kg - 100kg + 64kg - 104kg + |
| - | 156 159 162 157w 160w 164w 150 153 | 122 125 119 122 127 117 117 | 29.1 - 24.9 - 29.1 29.5 - 25.1 - 29.5 30.3 - 26 - 30.3 30.73 - 26.3 - 30.73 31.34 - 26.6 - 31.34 28.2 - 24.2 - 28.2 28.67 - 24.5 - 28.67 28.79 - 24.7 - 28.79 | 8.20 8.00 8.10 8.20 7.50 7.90 8.00 | 23" 22" 22" 23" 20" 23" | 0.75" SETBACK 0.75" SETBACK 0.75" SETBACK 0.75" SETBACK 0.75" SETBACK 0.75" SETBACK | 1301b - 2201b + 1301b - 2201b + 1301b - 2201b + 1401b - 2301b + 1101b - 1801b + 1201b - 1901b + | 59kg - 100kg + 59kg - 100kg + 59kg - 100kg + 64kg - 104kg + 50kg - 82kg + 54kg - 86kg + 54kg - 86kg + |
| Raygun POP | 156 159 162 157w 160w 164w 150 153 156 | 122 125 119 122 127 117 117 119 | 29.1 - 24.9 - 29.1 29.5 - 25.1 - 29.5 30.3 - 26 - 30.3 30.73 - 26.3 - 30.73 31.34 - 26.6 - 31.34 28.2 - 24.2 - 28.2 28.67 - 24.5 - 28.67 29.79 - 24.7 - 28.79 29.1 - 24.9 - 29.1 | 8.20 8.00 8.10 8.20 7.50 7.90 8.00 | 23" 22" 22" 22" 22" 22" | 0.75" SETBACK 0.75" SETBACK 0.75" SETBACK 0.75" SETBACK 0.75" SETBACK 0.75" SETBACK 0.75" SETBACK | 1301b - 2201b + 1301b - 2201b + 1301b - 2201b + 1401b - 2301b + 1101b - 1801b + 1201b - 1901b + 1201b - 1901b + 1301b - 2001b + | 59kg - 100kg + 59kg - 100kg + 59kg - 100kg + 64kg - 104kg + 50kg - 82kg + 54kg - 86kg + 54kg - 86kg + 59kg - 91kg + |
| - | 156 159 162 157w 160w 164w 150 153 | 122 125 119 122 127 117 117 | 29.1 - 24.9 - 29.1 29.5 - 25.1 - 29.5 30.3 - 26 - 30.3 30.73 - 26.3 - 30.73 31.34 - 26.6 - 31.34 28.2 - 24.2 - 28.2 28.67 - 24.5 - 28.67 28.79 - 24.7 - 28.79 | 8.20 8.00 8.10 8.20 7.50 7.90 8.00 | 23" 22" 22" 23" 20" 23" | 0.75" SETBACK 0.75" SETBACK 0.75" SETBACK 0.75" SETBACK 0.75" SETBACK 0.75" SETBACK | 1301b - 2201b + 1301b - 2201b + 1301b - 2201b + 1401b - 2301b + 1101b - 1801b + 1201b - 1901b + | 59kg - 100kg + 59kg - 100kg + 59kg - 100kg + 64kg - 104kg + 50kg - 82kg + 54kg - 86kg + 54kg - 86kg + |

| MODEL | SIZE (CM) | EFF. EDGE (CM) | TIP/WAIST/TAIL (MM) | SIDECUT (M) | STANCE (IN) | SETBACK (IN) | WT RANGE (LBS) | WT RANGE (KG) |
|----------------|--------------|----------------|--|--------------|-------------|--------------------------------|------------------------------------|---------------------------------|
| 119322 | 162 | 125 | 29.5 - 25.1 - 29.5 | 8.20 | 23" | 0.75" SETBACK | 130lb - 220lb + | 59kg - 100kg + |
| | 157w | 119 | 30.3 - 26 - 30.3 | 8.00 | 22" | 0.75" SETBACK | 130lb - 220lb + | 59kg - 100kg + |
| Raygun | 160w | 122 | 30.73 - 26.3 - 30.73 | 8.10 | 22" | 0.75" SETBACK | 130lb - 220lb + | 59kg - 100kg + |
| | 164w | 127 | 31.34 - 26.6 - 31.34 | 8.20 | 23" | 0.75" SETBACK | 140lb - 230lb + | 64kg - 104kg + |
| | 144 | 106 110 | 28.2 - 24.5 - 28.2 28.6 - 24.7 - 28.6 | 7.50 7.60 | 19" | CENTERED CENTERED | 110lb - 180lb + 120lb - 190lb + | 50kg - 82kg + 54kg - 86kg + |
| | 152 | 114 | 29.0 - 24.9 - 29.0 | 7.70 | 21 | CENTERED | 120lb - 190lb + | 54kg - 86kg + |
| www | 156 | 118 | 29.4 - 25.1 - 29.4 | 7.80 | 22" | CENTERED | 130lb - 200lb + | 59kg - 91kg + |
| | 151w | 113 | 30.1 - 26.0 - 30.1 | 7.70 | 22" | CENTERED | 120lb - 190lb + | 54kg - 86kg + |
| | 154w | 116 | 30.4 - 26.2 - 30.4 | 7.80 | 22" | CENTERED | 130lb - 200lb + | 59kg - 91kg + |
| | 157w 147 | 119 117 | 30.7 - 26.4 - 30.7 28.7 - 24.5 - 28.7 | 7.90 7.90 | 23" | CENTERED 0.75" SETBACK | 130lb - 200lb + 110lb - 190lb + | 59kg - 91kg + 50kg - 86kg + |
| | 152 | 119 | 29.0 - 24.7 - 29.0 | 8.00 | 21" | 0.75" SETBACK | 120lb - 200lb + | 54kg - 91kg + |
| | 155 | 122 | 29.3 - 24.9 - 29.3 | 8.10 | 21'' | 0.75" SETBACK | 120lb - 200lb + | 54kg - 91kg + |
| Standard | 158 | 124 | 29.7 - 25.1 - 29.7 | 8.20 | 22" | 0.75" SETBACK | 130lb - 210lb + | 59kg - 95kg + |
| | 156w 159w | 122 | 30.6 - 26.2 - 30.6 31.3 - 26.5 - 31.3 | 8.10 8.20 | 21" | 0.75" SETBACK 0.75" SETBACK | 130lb - 210lb + 130lb - 220lb + | 59kg - 95kg + 59kg - 100kg + |
| | 163w | 130 | 31.7 - 26.8 - 31.7 | 8.30 | 23 | 0.75 SETBACK | 140lb - 230lb + | 64kg - 104kg + |
| | 146 | 114 | 28.1 - 24.1 - 28.1 | 7.40 | 19" | 0.75" SETBACK | 100lb - 170lb + | 45kg - 77kg + |
| Outline | 149 | 117 | 28.2 - 24.2 - 28.2 | 7.50 | 20" | 0.75" SETBACK | 110lb - 180lb + | 50kg - 82kg + |
| | 154 | 119 | 28.5 - 24.5 - 28.5 | 7.90 | 21'' | 0.75" SETBACK | 110lb - 190lb + | 50kg - 86kg + |
| Wildheart | 141 | 102 | 29.0 - 25.0 - 28.0 29.7 - 25.5 - 28.7 | 6.80 7.00 | 19" | 0.75" SETBACK 0.75" SETBACK | 90lb - 160lb + 100lb - 170lb + | 41kg - 73kg + |
| Wildlieart | 151 | 112 | 30.5 - 26 29.5 | 7.20 | 21'' | 0.75 SETBACK | 110lb - 190lb + | 45kg - 77kg + 50kg - 86kg + |
| | 144 | 104 | 27.7 - 23.6 - 27.4 | 7.80 | 19" | 0.75" SETBACK | 90lb - 160lb + | 41kg - 73kg + |
| Cold Shoulder | 147 | 107 | 28.1 - 23.9 - 27.8 | 7.80 | 19'' | 0.75" SETBACK | 100lb - 170lb + | 45kg - 77kg + |
| Cola Silvalaei | 150 | 110 | 28.5 - 24.3 - 28.2 | 7.80 | 20" | 0.75" SETBACK | 100lb - 170lb + | 45kg - 77kg + |
| | 153 140 | 117 | 28.9 - 24.6 - 28.6 27.9 - 24.1 - 27.9 | 7.90 7.20 | 21" | 0.75" SETBACK CENTERED | 120lb - 200lb + 90lb - 160lb + | 54kg - 91kg + |
| | 144 | 110 | 28.3 - 24.2 - 28.3 | 7.30 | 19" | CENTERED | 90lb - 160lb + | 41kg - 73kg + 41kg - 73kg + |
| Spellcaster | 147 | 113 | 28.6 - 24.4 - 28.6 | 7.40 | 19" | CENTERED | 100lb - 170lb + | 45kg - 77kg + |
| | 149 | 116 | 28.9 - 24.6 - 28.9 | 7.50 | 20" | CENTERED | 100lb - 170lb + | 45kg - 77kg + |
| | 152 | 118 | 29.2 - 24.8 - 29.2 | 7.60 | 21'' | CENTERED | 110lb - 190lb + | 50kg - 86kg + |
| | 138 | 109 112 | 27.2 - 23.6 - 27.2 27.5 - 23.8 - 27.5 | 7.20 7.30 | 19" | CENTERED | 90lb - 160lb + 90lb - 160lb + | 41kg - 73kg + |
| Lime Lite | 142 | 114 | 27.8 - 24 27.8 | 7.40 | 50 | CENTERED | 100lb - 170lb + | 41kg - 73kg + 45kg - 77kg + |
| | 149 | 117 | 28.4 - 24.2 - 28.4 | 7.50 | 20" | CENTERED | 100lb - 170lb + | 45kg - 77kg + |
| | 153 | 119 | 28.5 - 24.4 - 28.5 | 7.60 | 21'' | CENTERED | 110lb - 190lb + | 50kg - 86kg + |
| | 138 | 108 | 27.5 - 23.7 - 27.5 | 7.10 | 18" | 0.75" SETBACK | 90lb - 160lb + | 41kg - 73kg + |
| Dreamsicle | 142 | 111 | 27.9 - 23.9 - 27.9 28.4 - 24.1 - 28.4 | 7.30 7.40 | 19" | 0.75" SETBACK 0.75" SETBACK | 90lb - 160lb + 100lb - 170lb + | 41kg - 73kg + 45kg - 77kg + |
| Di edilisiele | 149 | 114 | 28.4 - 24.2 - 28.4 | 7.50 | 20" | 0.75" SETBACK | 100lb - 170lb + | 45kg - 77kg + |
| | 153 | 122 | 28.9 - 24.5 - 28.9 | 7.80 | 21'' | 0.75" SETBACK | 110lb - 190lb + | 50kg - 86kg + |
| | 138 | 108 | 27.3 - 23.2 - 27.3 | 7.10 | 18" | CENTERED | 90lb - 160lb + | 41kg - 73kg + |
| 5: | 142 | 111 | 27.6 - 23.4 - 27.6 | 7.30 | 19" | CENTERED | 90lb - 160lb + | 41kg - 73kg + |
| First Lite | 146 | 116 | 28.0 - 23.6 - 28.0 28.3 - 23.8 - 28.3 | 7.50 7.70 | 19" | CENTERED | 100lb - 170lb + 100lb - 170lb + | 45kg - 77kg + 45kg - 77kg + |
| | 154 | 121 | 28.6 - 24.0 - 28.6 | 7.90 | 20" | CENTERED | 110lb - 190lb + | 50kg - 86kg + |
| | 147 | 108 | 28 - 23.8 - 27.6 | 7.70 | 20" | 0.75" SETBACK | 90lb - 160lb + | 41kg - 73kg + |
| | 151 | 111 | 28.6 - 24.2 - 28.2 | 7.70 | 21" | 0.75" SETBACK | 120lb - 190lb + | 54kg - 86kg + |
| | 156 159 | 115 | 29.5 - 24.8 - 29.1 29.8 - 25 - 29.4 | 7.70 7.70 | 22" | 0.75" SETBACK 0.75" SETBACK | 120lb - 190lb + 130lb - 210lb + | 54kg - 86kg + 59kg - 95kg + |
| Marauder | 162 | 119 | 30.2 - 25.2 - 29.8 | 7.70 | 23" | 0.75" SETBACK | 130lb - 210lb + | 59kg - 95kg + |
| | 158w | 116 | 30.4 - 25.6 - 30 | 7.70 | 22" | 0.75" SETBACK | 130lb - 200lb + | 59kg - 91kg + |
| | 163w | 120 | 31.4 - 26.4 - 31 | 7.70 | 23" | 0.75" SETBACK | 130lb - 210lb + | 59kg - 95kg + |
| Split Ba | 166w | 122 | 32.1 - 26.9 - 31.7 | 7.70 | 23" | 0.75" SETBACK | 140lb - 230lb + | 64kg - 104kg + |
| Split Bean | 144 | 102 | 33 - 28.1 - 31 27.1 - 23.1 - 27.1 | 7.50 6.20 | 17" | Custom | 130lb - 230lb + <120 | 59kg - 104kg + <54kg |
| | 137 | 107 | 27.5 - 23.4 - 27.5 | 6.60 | 18" | CENTERED | <130 | <59kg |
| Vandal | 142 | 112 | 28.0 - 23.7 - 28.0 | 7.00 | 19'' | CENTERED | <130 | <59kg |
| | 145w | 114 | 29.1 - 24.7 - 29.1 | 7.20 | 20" | CENTERED | <150 | <68kg |
| <u> </u> | 148w 129 | 117 96 | 29.4 - 25.0 - 29.4 25.6 - 22.4 - 25.5 | 7.40 7.00 | 20" | CENTERED CENTERED | <160 <120 | <73kg <54kg |
| | 134 | 101 | 26.1 - 22.6 26 | 7.20 | 16" | CENTERED | <130 | <54kg <59kg |
| Kandi | 137 | 109 | 26.8 - 22.9 - 26.7 | 7.30 | 17'' | CENTERED | <130 | <59kg |
| | 141 | 111 | 27.2 - 23.2 - 27.1 | 7.50 | 18'' | CENTERED | <150 | <68kg |
| | 75 | 56 | 20.0 - 18.0 - 20.0 | 6.50 | 12" | CENTERED | <90 | <41kg |
| | 90 | 68 75 | 20.2 - 18.0 - 20.2 21.9 - 19.0 - 21.9 | 7.10 7.50 | 13" | CENTERED CENTERED | <100 <110 | <45kg <50kg |
| Mini Turbo | 110 | 83 | 23.0 - 20.0 - 23.0 | 7.50 | 16" | CENTERED | <120 | <50kg |
| | 120 | 90 | 24.8 - 21.5 - 24.8 | 8.50 | 16" | CENTERED | <120 | <54kg |
| | 130 | 98 | 26.5 - 23.0 - 26.5 | 9.10 | 17'' | CENTERED | <130 | <59kg |
| | 75 | 56 | 20.0 - 18.0 - 20.0 | 6.50 | 12'' | CENTERED | <90 | <41kg |
| | 90 | 68 | 20.2 - 18.0 - 20.2 | 7.10 | 13" | CENTERED | <100 | <45kg |
| Lil Kat | 100 | 75 83 | 21.9 - 19.0 - 21.9 | 7.50 | 14" | CENTERED | <110 | <50kg |
| | 110 | 83 90 | 23.0 - 20.0 - 23.0 24.8 - 21.5 - 24.8 | 7.90 8.50 | 16" | CENTERED | <120 <120 | <54kg <54kg |
| | | 1 55 | | 73 SNOWBOA | | | | 1 .5 -1.19 |

72 | SNOWBOARD TECH

| | MODEL NAME | SH | APE | | BASI | ELINE | | S | HAPE | NOTI | ES | | BASE | | | | СО | RE | | | | GL# | ıss | | | | Αſ | יודוםני | /E | | | IN | SERT | ·s | SPLIT KIT | | PERF | ORM# | ANCE | |
|---|--------------------------------|-------------|------|----------|--------------------|--------|------------------|---------------|-------------------|-----------|---------------------|------------------------------|---------------|---------------|----------------|-----------------|----------|-------|---------|--------|---------------------------------|--------------------------------|-------|------|----------------|-------------|-------------------|-----------------|---------------------|------------|------------|----------|-------|------------|-----------------|--------|-----------|------------|----------|--------|
| | | DIRECTIONAL | TWIN | CAMBER | COMBINATION CAMBER | ROCKER | CATCH FREE™ TUNE | VOLUME SHIFT™ | TRADITIONAL SHAPE | TWEEKEND™ | TAPERED DIRECTIONAL | CARBON INFUSED 5500 SINTERED | SINTERED 4000 | EXTRUDED 2000 | BAMBOOYAH™ PRO | ВАМВООҮАН™ | ВАР | ASPEN | RHYTHM™ | NOODLE | ICG™ 20 TRIAX GLASS WITH CARBON | ICG" 10 BIAX GLASS WITH CARBON | TRIAX | ВІАХ | SPECTRAL BRAID | SPACEGLASS™ | CARBON POWER FORK | CARBON DARKWEB™ | CARBON TORQUE FORK™ | OLLIE BAR™ | HONEYKOMB™ | 2 X 4 | 4 X 4 | SPLITRACK™ | SKINS AND PUCKS | FLEX | RAILS/JIB | JUMPS/PIPE | GROOMERS | POWDER |
| | Niseko Pleasures | | | | | | | | | | | | | | | | | | | | | | | | | | | | | | | | | | | 6 | 1 | 3 | 10 | 10 |
| - | Simple | | | | | | | | | | | | | | | | | | | | | | | | | | | | | | | | | | | 7 | 1 | 3 | 10 | 10 |
| | Pleasures Overboard | • | | | | | | | | | | | | | | | | | | | | | | | | | | | | | | • | | | | 8 | 2 | 5 | 8 | 10 |
| | Cool Bean | ٠ | | | | | | | | • | ٠ | | • | | | | • | | | | | | | | | | | | | | | • | | | | 6 | 1 | 3 | 7 | 10 |
| | Party Platter | ٠ | | | • | | | | | • | | | • | | | | ٠ | | | | | | | | | | | | | • | | | | | | 5 | 6 | 6 | 7 | 7 |
| | Alchemist | ٠ | | · | | | | | • | | ٠ | · | | | | | | | | | | | | | · | | | | | | | • | | | | 9 | 4 | 8 | 7 | 8 |
| | Manifest Team | | | | | | | | | | | . | | | • | | | | | | • | | | | | | | | | | | | | | | 7 | 7 | 9 | 6 | 6 |
| | Manifest | ٠ | | | | | | | ٠ | | | | | | | | | | | | ٠ | | | | | | | ٠ | | | | ٠ | | | | 7 | 7 | 9 | 6 | 6 |
| - | Medium | | • | ŀ | | | | | • | | | | • | | | | ٠ | | | | | | ٠ | | | | | ٠ | | ٠ | | ٠ | | | | 6 | 9 | 9 | 5 | 3 |
| ŀ | Instrument Bottle | • | | ŀ | | | | | | • | | | • | | | • | | | | | | • | | | | | | | • | | | • | | | | 7 | 4 | 6 | 9 | 8 |
| | Rocket | | • | | | | | . | | • | | | • | | | | • | | | | • | | | | | | | | • | • | | • | | | | 5 | 10 | 7 | 5 | 5 |
| | Broadcast Afterblack | • | | | • | | | | | • | | | • | | | | • | | | | | • | | | | | | | | | | • | | | | 7 | 9 | 7 | 5 | 7 5 |
| | Raygun Pop | | | | | | | | | | | | | | | | | | | | | | | | | | | | | | | | | | | 6 | 5 | 5 | 6 | 6 |
| | Raygun | | | | | | | | | | | | | | | | | | | | | | | | | | | | | | | • | | | | 5 | 5 | 5 | 6 | 7 |
| - | www | | • | | • | | | | | ٠ | | | | • | | | | • | | | | | | | | | | | | | | ٠ | | | | 4 | 9 | 5 | 4 | 3 |
| ŀ | Standard | Ŀ | | L | | • | | L | ٠ | | | L | | ٠ | L | | | • | | | | | | · | | | | | | | | • | | | | 4 | 4 | 5 | 6 | 5 |
| ł | Outline Wild Heart | • | | | | | | | • | | | | | | | | | | • | | | | | | | | | | | | • | • | | \dashv | | 7 | 4 | 7 6 | 7 | 7 |
| | Cold | | | | | | | | | | | | | | | | | | | | | | | | | | | | | | | | | | | 5 | 5 | 7 | 6 | 6 |
| | Shoulder | Ľ | | L | | | | | • | • | Ľ | L | • | | - | | | | | | | | | | | | | | | | | | | | | | | | | |
| ł | Spellcaster Dreamsicle | | • | _ | • | | | | | | | | • | | | | | | • | | | | • | | | | | • | | | | • | | | | 5 4 | 9 | 9 | 5 | 5 |
| ŀ | Lime Lite | | | | | | | | | | | | | | | | | | | | | | | | | | | | | | | • | | \exists | | 4 | 9 | 6 | 5 | 4 |
| Į | First Lite | | | | | | | | | | | | | | | | | | | | | | | | | | | | | | | ٠ | | | | 3 | 5 | 4 | 6 | 6 |
| | Vandal | | | | | | ٠ | | • | | | | | • | | | | • | | | | | | | | | | | | | | | • | \Box | | 3 | 7 | 6 | 5 | 3 |
| | Kandi | | • | _ | | • | • | _ | • | | | _ | | • | _ | | | ٠ | | | | | | • | | | | | | | | | ٠ | \dashv | | 3 | 7 | 6 | 5 | 3 |
| - | Mini Turbo Lil' Kat | | | \vdash | | | | \vdash | | | | \vdash | | | \vdash | $\vdash \vdash$ | \dashv | | | | | | | | | | | | | \dashv | | \vdash | • | \dashv | | 2 | 5 | 5 | 5 | 3 |
| } | Marauder | - | | H | _ | | | \vdash | | _ | - | | | | | | | | | | | | | | | | | | | | | | | | | 7 | 1 | 1 | 4 | 5 |
| - | Split Kit | _ | | | • | | | | | • | • | | • | | | | • | | | | | • | | | | | | | | | | | | | _ | | | | | |
| - | Split Bean Split Kit Rental | · | | _ | | | | | | • | | _ | | | | | • | | | | | | | • | | | | | | | | \vdash | | ٠ | • | 7 | 0 | 0 | 3 | 5 |
| - | Rental Kids | | | | | | | | | | | | | | | | | • | | | | | | | \vdash | | | | | | | | | \dashv | | | | | | |
| Ì | Broadcast Rental | • | | · | | | | | | | | | | | | | | | | | | | | | | | | | | | | • | | | | 7 | | | | |
| | Raygun Rental | | | | | | | | | | | | | | | | | | | | | | | | | | | | | | | | | | | 6 | | | | |
| f | Dreamsicle Rental | | | | | | | | | | | | | | | | | | | | | | | | | | | | | | | • | | | | 4 | | | | |



BINDING TECHNOLOGY

WARRANTY INFORMATION

K2 warrants these snowboard bindings to be free from defects in materials and workmanship for a period of (1) year from the original date of purchase at retail.

100% TOOL-LESS ADJUSTMENTS

Our traditional bindings are 100% tool-less adjustment. Ankle straps and highbacks can be adjusted with the human hands, and ankle straps can be moved with the pop of a lever. Keep it simple and enjoy.

CHASSIS

SPLITBOARD-SPECIFIC ALUMINUM

Based off a tried and true splitboard baseplate, this chassis works with a splitboard puck-mount system and features an easy-to-use rail and hook system for the interchange between walk and ride modes.

PROFUSION™

Simple, tough, and lightweight, the ProFusion™ chassis is the go-to standard in the K2 binding collection. On-board tool-less power ramp and toe strap adjustments are paired with multiple ankle-strap mount points to help dial in perfect fit and ideal power transfer.

TRIPOD™

A way to rethink the traditional binding baseplate design. Designed to act as the most biomechanically $efficient\ chass is\ possible,\ the\ TriPod^{\text{\tiny{IM}}}\ baseplate\ features\ power\ transmission\ pods\ that\ coincide\ with\ the$ three points of contact of the foot and is designed to flex the way that the foot is naturally meant to.

Our female-specific A-Line™ chassis is a one-piece design for lightweight performance, power, and comfort. This polycarbonate baseplate was designed in collaboration with our Women's Alliance™ product group and is fully outfitted with tool-less adjustment for a custom fit.

CLICKER™ STEP-IN

 $The \ original \ Clicker^{\text{\scriptsize{IM}}} \ bindings, \ reintroduced \ with \ a \ canted \ footbed. \ Crafted \ out \ of \ lightweight \ aluminum, \ the$ Clicker™ system is the most time-tested step-in system on the market.

HIGHBACKS

Gap Eraser™ technology completely eliminates all gapping between boot, highback, and heelcup, creating an even stronger bond between you and your snowboard.

TWEAKBACK™

 ${\sf Tweakback^{\sf IM}}\ high backs\ are\ constructed\ using\ an\ injected\ urethane\ that\ is\ formulated\ toperform\ in\ cold$ temperatures and will allow you to flex the highback to its limit without any distortion.

ALL-TERRAIN

The most durable temperature resistant highback shapes that make every K2 binding model perform best for its designed purpose. Available in both Nylon and Polycarbonate materials.

ECLIPSE™ HIGHBACK

 $Slightly shorter than it's men's counterparts and uses female-specific geometry to ensure \, maximum \, comfort \, and \, continuous \, for the continuous continuous \, for the continuous continuous \, for the continuous \, f$

RATCHETS

NEW* ULTRA RADCHET™

Lightweight fixed-pivot aluminum ratchet constructed from T6061 Aluminum.

HELLA RADCHET™

Large release lever for super easy exit and resin composite construction for lightweight durability.

EZ FEED RATCHETS™

A wider, tapered ladder opening allows for the easiest of entry.

FOOTBED & DISC

3° CANTED FOOTBED

 ${\sf Canted \ 3^{\circ}\ to\ match\ your\ natural\ leg\ position\ during\ riding.\ More\ support\ to\ the\ outside\ of\ the\ foot\ provides}$ improved control while reducing fatigue.

ADJUSTABLE POWER RAMP

Tool-less adjustment design built right into the integrated, full coverage, seamless EVA footbed.

Power transfer, energy transfer, and more. Our shift disc works with our ProFusion™ chassis and works with with 4 hole, 3 hole, and channel mounts.

MINI DISC

Compatible with our TriPod™ Chassis, the mini disc takes up a smaller footprint when mounted, allows for uninhibited board flex, and fits with 4 hole, 3 hole, and channel mounts

| BINDING SIZING | | | |
|----------------------|-----------|-------------|---------|
| PROFUSION™ / TRIPOD™ | М | L | XL |
| US Men | 5-9 | 8-12 | 11-15 |
| US Women | 6-10 | 9+ | |
| EU | 36-41.5 | 40.5-44.5 | 44.5-50 |
| СМ | 23-27 | 26-30 | 29-33 |
| UK | 4-7.5 | 7-10.5 | 10-14 |
| FAR OUT BINDING | s | М | L |
| US Men | 4-7.5 | 8-10.5 | 11+ |
| EU | 35.5 - 41 | 41-44.5 | 44.5 + |
| СМ | 22.5 - 25 | 25.4 - 27.5 | 27.9 + |
| UK | 3-6.5 | 7 - 10 | 10.5+ |
| A-LINE | S(W) | M(W) | L(W) |
| US Women | 3-6 | 6-9 | 9-12 |
| EU | 33-36 | 36-40 | 40-43.5 |
| СМ | 20-23 | 23-26 | 26-29 |
| UK | 1-3.5 | 3.5-6.5 | 6.5-9.5 |
| GROMS | VANDAL | KAT | |
| US Men | 5-9 | | |
| US Women | 6-10 | 6-9 | |
| EU | 36-41.5 | 36-40 | |
| СМ | 23-27 | 23-26 | |
| UK | 4-7.5 | 3.5-6.5 | |
| JUNIOR | xs | s | |
| US JR | 11-1 | 2-5 | |
| EU JR | 29-33.5 | 34-38 | |
| CM JR | 16-19 | 20-23 | |
| UK JR | 10-13 | 1-4 | |

STRAPS AND ADDITIVES

Padless and responsive. The Sender™ ankle strap is a comfortable and low-profile ankle strap that was built to optimize power transfer and look damn good.

Twist and shout. Our Bender™ strap is our most flexible padless ankle strap option. We created it with the aim to improve freestyle mobility and help you tweak until those bindings creak.

Available on our Sonic and Cassette binding models, our new P.I. ankle strap is forgiving, comfortable, and

CUSTOM CADDI™

The foundation of our strap offering, this proven design features ladder covers and durable PU laminates

3D contoured shape with a narrower waist profile focuses this design on fit and flex.

Fitting good and looking better. The Perfect Fit™ 2.0 Strap's engineered to provide maximum adjustability, and fit each and every boot, no matter the brand.

Hinged design fits any boot toe shape, holds well, and sits in a low-profile configuration.

CAM LOCK™ CENTER ADJUSTING

Center and adjust your straps with your gloves on

The hinge mount ensures your ankle straps easily stay out of the way

TOOL-LESS UNIVERSAL™

Tool-less adjustment allows for on-board, on-the-fly changes.

BINDING TECHNOLOGY CONT.

| MODEL | | CHAS MATE | | | | | | CI | HAS! | SIS | | | | ١ | F001 | TBEO |) | | AD | JUS. | TMEI | NTS | | | HIG | нва | CK E | FEA | TUR | ES | | | | ANI | (LE S | TRA | P | | | | TOE TRAP | • | | RAT | CHE | TS | | FLEX |
|----------------|----------|----------------------|---------|-------|--------------------------------------|------------|----------|--------------------|---------|----------|---------|-----------------------|-----------|-----------|----------------------|--------------------------|---------------------------------|--------------------------|-----------------------|---------------------|---------------|------------------------------|---------------------|---------------------|--------------------|------------|---------------|----------|-------------------------|---------------------------------|-----------------------------------|---------------|---------------|-----------------------|------------------|--------------------|-----------------------|---------------------|-------------|----------------|--------------------|------------------|------------------------------|-----------------------------|---------------|----------------|--------------------|-------------|
| | АLUMINUM | GF NYLON PERFORMANCE | PC FLEX | NYLON | SPLITBOARD SPECIFIC W/ PUCK MOUNTING | PROFUSION" | TRIPOD " | URETHANE DAMPENERS | A-LINE™ | CLICKER™ | FUSION™ | MULTI-COMPATIBLE DISC | MINI DISC | 3°CANTING | SEAMLESS EVA FOOTBED | TOE AND HEEL EVA FOOTBED | TOE AND HEEL FORMED EVA FOOTBED | 100% TOOLLESS ADJUSTMENT | ADJUSTABLE POWER RAMP | ON-BOARD TOE ADJUST | HEELLOCKBLOCK | TUNEABLE TRIPOD CONTACT PODS | ONE-TOOL ADJUSTMENT | LEXAN POLYCARBONATE | ALL-TERRAIN NY LON | TWEAKBACK" | POLYCARBONATE | ECLIPSE" | FORWARD LEAN ADJUSTMENT | AIRLOCK FORWARD LEAN ADJUSTMENT | TOOL-LESS FORWARD LEAN ADJUSTMENT | SENDER" STRAP | BENDER" STRAP | PADDED STITCHED STRAP | EVA PADDED STRAP | YOUHT SINGLE STRAP | RENTAL INJECTED STRAP | CAM-LOCK" CENTERING | HINGE MOUNT | PERFECT FIT*** | CAM-LOCK CENTERING | PERFECT FIT" 2.0 | ALUMINUM FIXED-PIVOT RATCHET | INTERGRATED EZ FEED HOUSING | MEGA PC LEVER | EZ FEED FUNNEL | CINCH DRAG RATCHET | FLEX RATING |
| FAROUT | | | | | | | | | | | | | | | | | | | | | | | • | | | | | | | | | | | | | | | | | | | | | | | | | 7 |
| LIEN AT | | | | | | | | | | | | | | | | | | | | | | | | | | | | | | • | | | | | | | | | | | | | | • | | | | 7 |
| FORMULA | | • | | | | | | | | | | | | | | | | | | | | | | | | | | | | • | | | | | | | | | | | | | | | | | | 6 |
| LINE UP | | | | | | | | | | | | | | | | | | | | | | | | | | | | | | • | | | | | | | | | | | | | | • | | | | 4 |
| INDY | | | | | | | | | | | | | | | | | | | | | | | | | | | | | | • | | | | | | | | | | | | | | • | | | | 4 |
| SONIC | | | | | | | | | | | | | | | | | | | | | | | | | | | • | | | • | | | | | | | | | | • | | | | | | | | 3 |
| CINCH TS | | • | | | | | | | | | | | | | • | | | | | | | | | | • | | | | | | | | | | | | | • | | • | | | | | | | | 6 |
| CINCH TC | | • | | | | | | | | | | • | | | • | | | | • | | | | | | | | | | • | | | | | | | | | • | | • | | | | | | | | 6 |
| CINCH TRYST | | • | | | | | | | | | | | | | • | | | | • | | | | | | | | | | | | | | | | | | | • | | • | | | | | | | · | 6 |
| CLICKER™ | | | | | | | | | | | | | | · | | | | | | | | | | | | | | | | | | | | | | | | | | | | | | | | | | 4 |
| HUE | | • | | | | | | | | | | | | | | | | | • | | | • | | | • | | | | • | • | | | | | | | | • | | | | | • | • | | | | 6 |
| MERIDIAN | | • | | | | | | | | | | | • | | | | | | • | | | | | | | | | | | • | | | | | | | | | | | | | | • | | | | 5 |
| BEDFORD | | | ٠ | | | | | | | | | | | | | | | | • | | | | | | | | | | | | ٠ | | | | | | | | | | | | | • | | | | 4 |
| CASSETTE | | | ٠ | | | | | | | | | | | · | | | | | | | | | | | | ٠ | | ٠ | ٠ | ٠ | · | | | | | | | | | ٠ | ٠ | | | | • | | | 3 |
| VANDAL | | | | | | | | | | | | • | | | | | | | | | | | | | | | | | | | | | | | | | | • | | | • | | | | | | | 2 |
| KAT | | | • | | | | | | | | | • | | | | | | | | | | | | | | • | | | • | | | | | | | | | • | | • | • | | | | | | | 2 |
| MINI TURBO | | | | · | | | | | | | | | | | | | | | | | | | | | | | | | | | | | | | | | | | | | | | | | | | | 2 |
| LIL KAT | | | | | | | | | | | | | | | | | | | | | | | | | • | | | | | | | | | | | | | | | | | | | | | | | 2 |
| SR1 RENTAL | | | | | | | | | | | | | | | | | | | | | | | | | | | | | | | | | | | | | | | | | | 7 | | | | | T | 5 |

THE ORIGINAL BOA® BOOT COMPANY

Introducing Boa® Fit System to the snowboard market well over a decade ago, K2 believes that now, more than ever. Boa® is a standout advantage.

SHELL LACING

FOCUS AND ZONAL BOAR FIT SYSTEM

A two reel Boa $\! \! B$ Fit System that allows for the upper and lower zones of the boot to be tightened independently.

BOAR FIT SYSTEM AND COILER BOAR FIT SYSTEM

A cable and reel based lacing system that creates even tension and easy lacing operation. This system features low friction guides for even tightening. Boa® Coiler works to automatically retract lace slack so your boots stay nice and neat.

TRADITIONAL LACE

No wires, reels, or pulls needed. Our braided textile laces offer a tried and true feel and customizable fit.

LACE LOCK

Positioned at the transition to the instep to give you a quick and easy ability to zonally lace your boots and keep them that way

LINER LACING







BOA® CONDA™

A patented K2 liner lacing system that uses a urethane harness to gently hug your ankle, creating unrivaled heel hold. Boa® Conda™ allows for adjusting liner tightness and heel hold on the fly from outside of the boot, even with gloves or

BOA® MOBILITY CONDA™

Everything you love about Boa® Conda™ with a narrower lace path that allows a bit more freedom to

3-POINT HARNESS

The 3-Point Harness is a straightforward solution that doesn't skimp on support. This system aims to optimize heel hold, while providing ankle support and unrivaled stability to help reduce

REMOVABLE 3-POINT HARNESS

Now with the ability to choose your fit with our removable harness that locks to the shell to give you the choice of the amount of hold you want. Found on the Taro Tamai Snowsurfer and TT Women's models.

FAST-IN

No frills adjustment and locks solid for all day fit and comfort. Easy to use and comfortable all day long.

LINER CONSTRUCTION

Using Intuition® EVA, a patented foam developed specifically to be lightweight, moldable, flexible, and durable. K2 aims to create the most comfortable and best performing snowboard boot liners in the world.

A liner designed for comfort and warmth, from start to finish. It features reflective heat blanket panels that work to trap heat in and keep cold out. These reflective heat blankets work alongside heat moldable Intuition® foam, internal J-Bars, and 3D molded dual-density EVA insoles to keep your foot comfortable



INTUITION® PRO FOAM 3D

Our most supportive liner, featuring a high-density Intuition® foam for added support without sacrificing comfort. This liner features both internal and external J-Bars around the ankles, where extra support is

INTUITION® CONTROL FOAM 3D

Built with a blend of high and medium density Intuition @ foam, this is our most versatile liner. With internaland external J-Bars and a 3D molded EVA insole, the Control Foam 3D liner is built to provide all-day

INTUITION® COMFORT FOAM 3D

Built for comfort and long-lasting fit, this liner is a softer build and features both internal and external J-Bars for added ankle support and heel hold.

Focused on out-of-the-box fit and lasting comfort, the Control Foam liner has a forgiving flex and is packed with internal J-Bars for added ankle support.

OUTSOLES

VIBRAM® ROLLSOLE OUTSOLE

Designed with mobility in mind, the Roll Sole™ Outsole aims at providing additional range-of-motion without sacrificing any support (thanks, Harshmellow™). This outsole is ergonomically shaped and allows riders additional maneuverability for next-level heelside carves and surf-style vibes.

VIBRAM® MOUNTAINEER OUTSOLE

The Mountaineer outsole is the first of its kind. An outsole designed specifically for snowboarding and the mountaineering that is required to get to those larger-than-life lines. With Vibram® rubber and a traditional lug design, this crampon compatible outsole is built to work with all the gear you need.

VIBRAM® V4 OUTSOLE

We've combined decades of experience with the knowledge of Vibram® to create a rough and rugged outsole focused on durability, weight reduction, grip, and a classic design. A Harshmellow™midsole reduces impacts and vibrations to keep you feel good all day long.

THIS GRIPS! PREMIUM RUBBER OUTSOLE

A K2 exclusive built to offer the best possible performance at the lowest possible weight. An EVA midsole meets a dual rubber compound for unmatched damping and grip.

ROLLSOLE™ OUTSOLE

TheRollSole Outsole aims at providing additional range-of-motion without sacrificing grip or support. This outsole is keeps the overall weight of the boot down while offering extra

RUBBER LIGHT OUTSOLE

Full rubber bottom for maximum grip, durability, and impact absorbing Harshmellow™ technology.

PHYLIGHT™ OUTSOLE

This EVA outsole offers a uniform flex and the durability of a rubber outsole in a lighter-than-light

LOW PRO OUTSOLE

A lightweight solid rubber cupsole that grips hard and lasts long.

CLICKER™ LIGHT OUTSOLE

Focused on maximum function of the Clicker™ mechanism and optimized for lightweight traction. This outsole features a urethane midsole for damp power transfer from the Clicker™ components to your foot.

Lighting up the stoke and fun for groms everywhere, this LED light powered outsole is built to be lightweight and have tons of grip for lasting the whole day.



2020 - 2021 | K2 SNOWBOARDING

BOOT TECHNOLOGY CONT.

BOOT MATERIALS

We've added premium materials to our snowboard boots to ensure that your boots put in as much work as you do.

REINFORCED RUBBER

Abrasion resistant reinforced outsole rubber is placed in areas of high stress to extend the life of the boot and increase durability.

HDR PREMIUM SYNTHETICS

Eight times more durable than a standard polyurethane material, HDR Premium Synthetics is a proprietary synthetic durable finish designed for extreme conditions. The dynamic resin system provides exceptional abrasion and durability performance well beyond standard synthetic materials.

HARSHMELLOW™



Harshmellow™ is a magical dampening system that replaces industry standard foam dampening materials. Harshmellow™ dampens the specific target vibration for each product and works to create the smoothest ride imaginable.

SPACEHEATER™ FOOTBED

We've gone the extra mile to ensure that you stay warm and comfortable. By adding a reflective SpaceHeater™ material to the footbed on our boots, we're helping to trap heat inside the shall

Found On: Taro Tamai Snowsurfer, Aspect, Thraxis, Holgate, Ender, Renin, Maysis, Taro Tamai Women's, Estate, Contour

RECYCLED COFFEE MESH

With functionality and sustainability in mind, K2 coffee mesh is made from recycled post consumer coffee grounds that is combined with post consumer recycled polyester. This mesh enhances odor control and moisture management of our standard lining mesh and is made from 95% recycled material with no added chemicals.

LASTING

K2 Snowboarding uses a 1-to-1 lasting system for every liner and shell throughout the entire collection. This ensures the customer will get the best possible fit when they put their foot into a K2 snowboard boot.

TRADITIONAL LAST

Our Traditional Last is based around a D Last with 11° of forward lean.

·Available on Boundary, Lewiston, Darko, Raider, Market, Sapera, Haven, and Belief models.

PERFORMANCE LAST

Our Performance Last is based around a D Last through the forefoot with a more performance-focused heel pocket, and also features 11° of forward lean.

·Available on Aspect, Thraxis, Holgate, Renin, Ender, Maysis, Estate, Contour, and Compass models.

WIDE LAST

Our Wide Last is based around an E 6 $\frac{1}{2}$ Last with 11° of forward lean. Both shell and liner at 7mm wider than our traditional last and boot shell.

·Available on Maysis Wide.


6+3 LAST

We've gone the extra mile to ensure that you stay warm and comfortable. By adding a reflective SpaceHeater™ material to the footbed on our boots, we're helping to trap heat inside the shell

·Found On: Taro Tamai Snowsurfer, Taro Tamai Women's.

| | | | | | | | LIN | IER | | | | LIN | ER | | | | | | | | | | | | | | | | | | | | | | | | | | | | | | | | | | × |
|---------------------|-----------|-------------------|-----------------------|----------------------|-------------------|-----------------|-----------------|---------------------|----------------------|------------------------|------------------------|----------------------------|----------------------------|----------------------|------------------|-------------|----------------------|-----------------|---------------------------|---------|------------------|----------------------------|---------------|-------------|----------------------------------|------------------|---------------------|------------|----------------------------|--------------|--------------|----------|------------|----------------|--------|--------------|----------------------|---------------|--------------------------|---------------------------|-----------------------------|-----------|------------|------------------|-----------------------|--------------------|-------------|
| MODEL NAME | 1 | , | JPPE | R | | | EXT | RAS | | | CON | ISTR | UCTI | ON | | | LIN | IER I | ACII | NG | | · · | F001 | TBED | | | | | | ou | TSO | LE | | | | | | | | | LAC | ING | | | | | FLEX |
| | FLEX ZONE | ARTICULATING CUFF | HDR PREMIUM SYNTHETIC | ENDO ** CONSTRUCTION | RUBBER REINFORCED | INTERNAL J-BARS | EXTERNAL J-BARS | CORED ANKLE POCKETS | FLEX-ZONE CALF PANEL | INTUITION® SPACEHEATER | INTUITION® PRO FOAM 3D | INTUITION® CONTROL FOAM 3D | INTUITION® COMFORT FOAM 3D | RECYCLED COFFEE MESH | COMFORT FOAM EVA | BOA® CONDA™ | BOA® MOBILITY CONDA" | 3 POINT HARNESS | REMOVABLE 3 POINT HARNESS | FAST-IN | INTEGRATED LINER | 3D FORMED DUAL DENSITY EVA | 3D FORMED EVA | DIE CUT EVA | DIE CUT EVA + GROWS A LONG SHIMS | VIBRAM® ROLLSOLE | VIBRAM® MOUNTAINEER | VIBRAM® V4 | THIS GRIPS! PREMIUM RUBBER | ROLLSOLE 2.0 | RUBBER LIGHT | PHY-LITE | LOW-PRO OS | BRIGHT FUTURES | RENTAL | HARSHMELLOW™ | BOA® STAINLESS STEEL | TX3 BOA® ROPE | H4 FOCUS BOA® FIT SYSTEM | H4 COILER BOA® FIT SYSTEM | H4/M3 ZONAL BOA® FIT SYSTEM | M1 B0 A ® | YOUTH BOA® | TRADITIONAL LACE | INTAGRATED LACE LOCKS | RENTAL BOA ® | FLEX RATING |
| TARO TAMAI | | | | | | | | | | | | | | | 4 | | | | | | | | | | | | | | | | | | | | | | | | | | | | | | | | |
| SNOWSURFER | | | • | | • | • | • | • | | • | • | | | • | | | | | • | | | • | | | | | | | | | | | | | | • | | • | • | | | | Ш | | \vdash | 4 | 4 |
| ASPECT | | | | • | • | | • | • | | • | • | | | • | | • | | | | | | • | | | | | • | | | | | | | | | | • | | | | | | | ٠ | • | \dashv | 9 |
| THRAXIS | ٠ | | • | • | • | | • | • | | • | • | | | • | | • | | | | | | • | | | | | | • | | | | | | | | • | • | | • | | | | | | \vdash | \dashv | 10 |
| HOLGATE | | • | | • | • | | • | • | | ٠ | ٠ | | | • | | ٠ | | | | | | ٠ | | | | | | • | | | | | | | | ٠ | • | | | ٠ | | | Ш | | | \dashv | 8 |
| RENIN | | | • | • | • | • | • | • | | | ٠ | | | • | | | ٠ | | | | | • | | | | · | | | | | | | | | | · | | • | | ٠ | | | | | \dashv | \downarrow | 6 |
| ENDER | | • | | • | • | | • | • | | | ٠ | | | • | | | ٠ | | | | | • | | | | | | • | | | | | | | | · | | | | | | | | ٠ | • | \dashv | 7 |
| MAYSIS | | • | | • | • | ŀ | • | • | | | | • | | ٠ | | • | | | | | | | • | | | | | | • | | | | | | | · | • | | | • | | | | | | | 7 |
| MAYSIS WIDE | | • | | • | • | | • | • | | | | • | | • | | • | | | | | | | • | | | | | | • | | | | | | | · | • | | | ٠ | | | | | Ш | | 7 |
| BOUNDARY | | | | | | | | | | | | • | | | | | | • | | | | | • | | | | | | | | | | | | | · | • | | | | ٠ | | | | Ш | | 6 |
| LEWISTON | | | | | | | • | | | | | • | | | | | | | | | | | ٠ | | | | | | | | | | | | | | ٠ | | | | | | | | | | 5 |
| DARKO | | | | | | | | | | | | | | | | | • | | | | | | | | | | | | | | | | | | | | | | | | | | | | | | 5 |
| RAIDER | | | | | | | • | | | | | | • | | | | | | | • | | | | • | | | | | | | • | | | | | ٠ | • | | | • | | | | | | | 4 |
| ROSKO | | | | | | | | | | | | | • | | | | | | | • | • | | | • | | | | | | | | • | | | | | • | | | • | | | | | | | 4 |
| ROSKO LACE | | | | | | | | | | | | | • | | | | | | | • | • | | | • | | | | | | | | • | | | | | | | | | | | | • | | | 4 |
| MARKET | · | | | | | | | | | | | | | | · | | | | | • | | | | ٠ | | | | | | | | | • | | | | ٠ | | | | | • | | | Ш | | 3 |
| TT WOMEN'S | | | | | • | | | • | | • | • | | | ٠ | | | | | • | | | • | | | | | | | | | | | | | | · | | • | • | | | | | | | | 4 |
| ESTATE | | | | | | | | | | | | | | • | | | • | | | | | | | | | | | | | | | | | | | ٠ | | • | | • | | | | | | | 6 |
| CONTOUR | | | | | | | • | | | | | | | | | | | | | | | | | | | | | | | | | | | | | | | | | • | | | | | | | 8 |
| KINSLEY | | | | | | | | | | | | • | | | | | | | | | | | • | | | | | | | | | | | | | \cdot | • | | | | | | | | Ш | | 6 |
| SAPERA | | | | | | . | | | | | | | | | | | | | | | | | | | | | | | | | | | | | | | | | | | | | | | | | 5 |
| COSMO | | | | | | | | | | | | | | | _] | | | | | | | | | | | | | | | | | | | | | | | | | | | | | | | _ | 4 |
| HAVEN | | | | | | | | | | | | | | | _] | | | | | | | | | | | | | | | | | | _] | | T | _] | • | | _T | | | | | | | _] | 4 |
| BENES | | | | | | | | | | | | | | | | | | | | | | | | | | | | | | | | | | | | | | | | | | | | | | _] | 4 |
| BELIEF | | | | | | | | | | | | | | | \cdot | | | | | | | | | | | | | | | | | | | | | | | | | | | | | | | | 3 |
| VANDAL | | | | | | | | | | | | | | | · | | | | | | | | | | | | | | | | | | | | | | | | | | | | | | | | 3 |
| MINI TURBO | | | | | | | | | | | | | | | | | | | | | | | | | | | | | | | | | | | | | | | | | | | | | | 1 | 2 |
| KAT | | | | | | | | | | | | | | | | | | | | | | | | | | | | | | | | | | | | | | | | | | | | | | 1 | 3 |
| LIL KAT | | | | | | | | | | | | | | | 1 | | | | | | | | | | | | | | | | | | | | | | | | | | | | | П | | \exists | 2 |
| MAYSIS RENTAL | Г | | | | | | | | | | | | | | \dashv | | | | | | | | | | | Г | | | | | | | | | | | | | | | | | П | П | | $\overline{\cdot}$ | 7 |
| HAVEN RENTAL | | | | | | | | | | | | | | | 1 | | | | | | | | | | | | | | | | | | | | | | | | | | | | | | | | 4 |
| RAIDER | | | | | | | | | | | | | | | 1 | | | | | | | | | | | | | | | | | | | | | | | | | | | | | | | | 4 |
| VANDAL RENTAL | | | | | | | | | | | | | | | 1 | | | | | | | | | | | | | | | | | | | | | | | | | | | | | П | | \dashv | 2 |
| COMPASS CLICKER™ | T | | | | | | | П | П | | | | | | \dashv | | | | | | | | | П | | Г | | | | П | | | | | | \dashv | | | \sqcap | | | | П | П | \sqcap | \dashv | 6 |

80 | **BOOT TECH**



| NOTES: | | |
|--------|--|--|
| | | |
| | | |
| | | |
| | | |
| | | |
| | | |
| | | |
| | | |
| | | |
| | | |
| | | |
| | | |
| | | |
| | | |
| | | |
| | | |
| | | |
| | | |
| | | |
| | | |

GLOBAL CONTACT INFORMATION

MANUFACTURER & US IMPORTER -K2 SPORTS, LLC 413 Pine St. Floor 3 Seattle, WA 98101 USA CANADA IMPORTER 1 Westside Dr #7 Toronto, Ontario M9C1B2 Canada

JAPAN IMPORTER TMM Bldg.6F, 1-10-5, Iwamoto-Cho, Chiyoda-Ku, Tokyo Japan 101-0032 EURO IMPORTER K2 SPORTS EUROPE GMBH Seeshaupter Str. 62 82377 Penzberg Germany

NORWAY IMPORTER Industrieveien 29 N-2836 Biri Norway



ALCHEMIST

157, 160, 163, 159w, 164w

MANIFEST TEAM

153, 156, 159, 162 157w, 160w, 164w



MANIFEST

153, 156, 159, 162, 157w, 160w, 164w



INSTRUMENT

151, 154, 157, 160, 163



BROADCAST

153, 156, 159, 162, 158w, 163w



RAYGUN POP

150, 153, 156, 159, 162, 157w, 160w, 164w

SPELLCASTER

OUTLINE



WILDHEART





144, 147, 150, 153

DREAMSICLE



138, 142, 146, 149, 153

COOL BEAN

FIRST LITE



150, 154

140, 144, 147, 149, 152

NISEKO PLEASURES

146, 149, 154



151, 156



141, 146, 151

SIMPLE PLEASURES

151, 156



138, 144, 150

PARTY PLATTER



138, 142, 147, 152, 157